FY2014-2018 Regional Transportation Improvement Program

Detailed Project List (All Values in Thousands of Dollars)

All costs in current dollars



10th Avenue Bridge, Caldwell

Key #: 13055

Requesting Agency: City of Caldwell

Project Year: 2017

Total Previous Expenditures: \$316
Total Programmed Cost: \$1,405

Total Cost (Previous + Programmed): \$1,721

Project Description: Replace bridge at 10th Avenue in Caldwell.



Funding So	ource: Bridge	(Local)			Local Match: 7.34% Funding Allocation: 100 % Road						
Cost Year	Preliminary Engineering	Preliminary Engineering Consulting	Right- of-Way	Utilities	Construction Engineering	Construction	Total	Federal Share	Local Share		
2014	0	66	0	0	0	0	66	61	5		
2015	0	0	0	0	0	0	0	0	0		
2016	0	0	0	0	0	0	0	0	0		
2017	0	0	0	0	222	1,117	1,339	1,241	98		
2018	0	0	0	0	0	0	0	0	0		
PD	0	0	0	0	0	0	0	0	0		
Fund Totals:	\$0	\$66	\$0	\$0	\$222	\$1,117	\$1,405	\$1,302	\$103		

10th Avenue ITS and Overlay, Caldwell

Key #: 13905

Requesting Agency: City of Caldwell

Project Year: PD

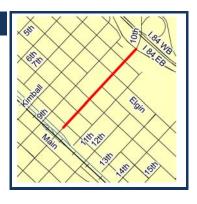
Total Previous Expenditures: \$0
Total Programmed Cost: \$1,196

Total Cost (Previous + Programmed): \$1,196

Project Description: Overlay a .5mile section of 10th Avenue in Downtown Caldwell from the

Railroad Overpass to I-84 to replace a surface in poor condition. Install intelligent transportation system (ITS) components, and bring pedestrian

facilities to current standards.



Funding So	ource: STP-U				Local Match	: 7.34% Fun	ding Alloo	cation: 50 % Road 5	60 % Air Quality
Cost Year	Preliminary Engineering	Preliminary Engineering Consulting	Right- of-Way	Utilities	Construction Engineering	Construction	Total	Federal Share	Local Share
2014	0	0	0	0	0	0	0	0	0
2015	0	0	0	0	0	0	0	0	0
2016	0	0	0	0	0	0	0	0	0
2017	0	0	0	0	0	0	0	0	0
2018	5	100	0	0	0	0	105	97	8
PD	0	0	0	0	142	949	1,091	1,011	80
Fund Totals:	\$5	\$100	\$0	\$0	\$142	\$949	\$1,196	\$1,108	\$88

16th Avenue Signal Project, Nampa

Key #: 13958

Requesting Agency: City of Nampa

Project Year: 2015

Total Previous Expenditures: \$0
Total Programmed Cost: \$172

Total Cost (Previous + Programmed): \$172

Project Description: This project will install crash reduction signalization countermeasures at the

following intersections along 16th Avenue: 3rd Street North, 2nd Street

South, 3rd Street South, and 7th Street South.



Funding So	ource: HSIP (Local)			Local Match: 7.34% Funding Allocation: 100 % Road					
Cost Year	Preliminary Engineering	Preliminary Engineering Consulting	Right- of-Way	Utilities	Construction Engineering	Construction	Total	Federal Local Share Share		
2014	0	0	0	0	0	0	0	0 0		
2015	1	6	0	0	15	150	172	159 13		
2016	0	0	0	0	0	0	0	0 0		
2017	0	0	0	0	0	0	0	0 0		
2018	0	0	0	0	0	0	0	0 0		
PD	0	0	0	0	0	0	0	0 0		
Fund Totals:	\$1	\$6	\$0	\$0	\$15	\$150	\$172	\$159 \$13		

21st Avenue, Chicago Avenue to Cleveland Boulevard, Caldwell

Key #: 13052

Requesting Agency: City of Caldwell

Project Year: 2016

Total Previous Expenditures: \$325 Total Programmed Cost: \$2,402

Total Cost (Previous + Programmed): \$2,727

Project Description: Widen 21st Avenue from Chicago Avenue to Cleveland Boulevard from a two-

lane to five-lane arterial. Work will include sidewalks, traffic signals, and

railroad crossings.



Funding So	ource: STP-U				Local Match	: 7.34% Fun	ding Alloc	ation: 75 % Road	25 % Alternative
Cost Year	Preliminary Engineering	Preliminary Engineering Consulting	Right- of-Way	Utilities	Construction Engineering	Construction	Total	Federal Share	Local Share
2014	0	0	0	0	0	0	0	0	0
2015	0	0	102	0	0	0	102	95	7
2016	0	0	0	0	300	2,000	2,300	2,131	169
2017	0	0	0	0	0	0	0	0	0
2018	0	0	0	0	0	0	0	0	0
PD	0	0	0	0	0	0	0	0	0
Fund Totals:	\$0	\$0	\$102	\$0	\$300	\$2,000	\$2,402	\$2,226	\$176

ACHD Overlays, Arterials and Collectors - FY2014

Key #: 12050

Requesting Agency: ACHD

Project Year: 2014

Total Previous Expenditures: \$266
Total Programmed Cost: \$3,520

Total Cost (Previous + Programmed): \$3,786

Project Description: Supplement the local overlay program.



Federal Aid Overlay Arterials and Collectors

unding So	ource: STP-TN	ЛΑ			Local Match: 7.34% Funding Allocation: 100 % Road					
Cost Year	Preliminary Engineering	Preliminary Engineering Consulting	Right- of-Way	Utilities	Construction Engineering	Construction	Total	Federal Local Share Share		
2014	0	0	0	0	370	3,150	3,520	3,262 258		
2015	0	0	0	0	0	0	0	0 0		
2016	0	0	0	0	0	0	0	0 0		
2017	0	0	0	0	0	0	0	0 0		
2018	0	0	0	0	0	0	0	0 0		
PD	0	0	0	0	0	0	0	0 0		
Fund Totals:	\$0	\$0	\$0	\$0	\$370	\$3,150	\$3,520	\$3,262 \$258		

ACHD Rideshare, Ada County - FY2014

Key # : 12059

Requesting Agency: ACHD Project Year: 2014

Total Previous Expenditures: \$0
Total Programmed Cost: \$220

Total Cost (Previous + Programmed): \$220

Project Description: Continue and improve rideshare program and marketing. Operate a third-

party vanpool program in multi-county area and coordinate vanpools.



Funding So	ource: STP-TN	ИΑ			Local Match	: 0.00% Fur	iding Allocat	ion: 100 % Alteri	native
Cost Year	Preliminary Engineering	Preliminary Engineering Consulting	Right- of-Way	Utilities	Construction Engineering	Construction	Total	Federal Share	Local Share
2014	0	0	0	0	0	220	220	220	0
2015	0	0	0	0	0	0	0	0	0
2016	0	0	0	0	0	0	0	0	0
2017	0	0	0	0	0	0	0	0	0
2018	0	0	0	0	0	0	0	0	0
PD	0	0	0	0	0	0	0	0	0
Fund Totals:	\$0	\$0	\$0	\$0	\$0	\$220	\$220	\$220	\$0

ACHD Rideshare, Ada County - FY2015 and FY2016

Key #: 12370

Requesting Agency: ACHD

Project Year: 2015

Total Previous Expenditures: \$0 Total Programmed Cost: \$440

Total Cost (Previous + Programmed): \$440

Project Description: Continue and improve rideshare program and marketing. Operate a third-

party vanpool program in multi-county area and coordinate vanpools.



Rideshare Program

Funding So	ource: STP-TN	ЛΑ			Local Match: 0.00% Funding Allocation: 100 % Alternative					
Cost Year	Preliminary Engineering	Preliminary Engineering Consulting	Right- of-Way	Utilities	Construction Engineering	Construction	Total	Federal Share	Local Share	
2014	0	0	0	0	0	0	0	0	0	
2015	0	0	0	0	0	440	440	440	0	
2016	0	0	0	0	0	0	0	0	0	
2017	0	0	0	0	0	0	0	0	0	
2018	0	0	0	0	0	0	0	0	0	
PD	0	0	0	0	0	0	0	0	0	
Fund Totals:	\$0	\$0	\$0	\$0	\$0	\$440	\$440	\$440	\$0	

ACHD Rideshare, Ada County - FY2017

Key # : 13477

Requesting Agency: ACHD

Project Year: 2017
Total Previous Expenditures: \$0

Total Programmed Cost: \$220

Total Cost (Previous + Programmed): \$220

Project Description: Continue and improve rideshare program and marketing. Operate a third-

party vanpool program in multi-county area and coordinate vanpools.



Funding So	ource: STP-TM	ИΑ			Local Match	: 0.00% Fun	ding Alloc	ation: 100 % Altern	ative
Cost Year	Preliminary Engineering	Preliminary Engineering Consulting	Right- of-Way	Utilities	Construction Engineering	Construction	Total	Federal Share	Local Share
2014	0	0	0	0	0	0	0	0	0
2015	0	0	0	0	0	0	0	0	0
2016	0	0	0	0	0	0	0	0	0
2017	0	0	0	0	0	220	220	220	0
2018	0	0	0	0	0	0	0	0	0
PD	0	0	0	0	0	0	0	0	0
Fund Totals:	\$0	\$0	\$0	\$0	\$0	\$220	\$220	\$220	\$0

ACHD Rideshare, Ada County - FY2018

Key #: 13899

Requesting Agency: ACHD

Project Year: 2018

Total Previous Expenditures: \$0
Total Programmed Cost: \$220

Total Cost (Previous + Programmed): \$220

Project Description: Continue and improve rideshare program and marketing. Operate a third-

party vanpool program in multi-county area and coordinate vanpools.



Rideshare Program

Funding So	ource: STP-TN	MΑ			Local Match: 7.34% Funding Allocation: 100 % Road					
Cost Year	Preliminary Engineering	Preliminary Engineering Consulting	Right- of-Way	Utilities	Construction Engineering	Construction	Total	Federal Share	Local Share	
2014	0	0	0	0	0	0	0	0	0	
2015	0	0	0	0	0	0	0	0	0	
2016	0	0	0	0	0	0	0	0	0	
2017	0	0	0	0	0	0	0	0	0	
2018	0	0	0	0	0	220	220	204	16	
PD	0	0	0	0	0	0	0	0	0	
Fund Totals:	\$0	\$0	\$0	\$0	\$0	\$220	\$220	\$204	\$16	

ACHD Rideshare, Ada County - PD

Key # : TMA30

Requesting Agency: ACHD

Project Year: PD

Total Previous Expenditures: \$0
Total Programmed Cost: \$220

Total Cost (Previous + Programmed): \$220

Project Description: Continue and improve rideshare program and marketing. Operate a third-

party vanpool program in multi-county area and coordinate vanpools.



Funding So	ource: STP-TM	ЛΑ			Local Match	: 0.00% Fur	nding Allocat	tion: 100 % Alte	rnative
Cost Year	Preliminary Engineering	Preliminary Engineering Consulting	Right- of-Way	Utilities	Construction Engineering	Construction	Total	Federal Share	Local Share
2014	0	0	0	0	0	0	0	0	0
2015	0	0	0	0	0	0	0	0	0
2016	0	0	0	0	0	0	0	0	0
2017	0	0	0	0	0	0	0	0	0
2018	0	0	0	0	0	0	0	0	0
PD	0	0	0	0	0	220	220	220	0
Fund Totals:	\$0	\$0	\$0	\$0	\$0	\$220	\$220	\$220	\$0

ACHD Rideshare, Canyon County - FY2014

Key #: 11586

Requesting Agency: ACHD

Project Year: 2014

Total Previous Expenditures: \$0
Total Programmed Cost: \$55

Total Cost (Previous + Programmed): \$55

Project Description: Continue and improve rideshare program and marketing. Operate a third-

party vanpool program in multi-county area and coordinate vanpools.



Rideshare Program

Funding So	ource: STP-U				Local Match: 0.00% Funding Allocation: 100 % Alternative					
Cost Year	Preliminary Engineering	Preliminary Engineering Consulting	Right- of-Way	Utilities	Construction Engineering	Construction	Total	Federal Share	Local Share	
2014	0	0	0	0	0	55	55	55	0	
2015	0	0	0	0	0	0	0	0	0	
2016	0	0	0	0	0	0	0	0	0	
2017	0	0	0	0	0	0	0	0	0	
2018	0	0	0	0	0	0	0	0	0	
PD	0	0	0	0	0	0	0	0	0	
Fund Totals:	\$0	\$0	\$0	\$0	\$0	\$55	\$55	\$55	\$0	

ACHD Rideshare, Canyon County - FY2015

Key # : 12375

Requesting Agency: ACHD Project Year: 2015

Total Previous Expenditures: \$0
Total Programmed Cost: \$55

Total Cost (Previous + Programmed): \$55

Project Description: Continue and improve rideshare program and marketing. Operate a third-

party vanpool program in multi-county area and coordinate vanpools.



Funding So	ource: STP-U				Local Match	: 0.00% Fur	nding Alloca	ation: 100 % Alter	rnative
Cost Year	Preliminary Engineering	Preliminary Engineering Consulting	Right- of-Way	Utilities	Construction Engineering	Construction	Total	Federal Share	Local Share
2014	0	0	0	0	0	0	0	0	0
2015	0	0	0	0	0	55	55	55	0
2016	0	0	0	0	0	0	0	0	0
2017	0	0	0	0	0	0	0	0	0
2018	0	0	0	0	0	0	0	0	0
PD	0	0	0	0	0	0	0	0	0
Fund Totals:	\$0	\$0	\$0	\$0	\$0	\$55	\$55	\$55	\$0

ACHD Rideshare, Canyon County - FY2016

Key # : 12376

Requesting Agency: ACHD

Project Year: 2016

Total Previous Expenditures: \$0
Total Programmed Cost: \$55

Total Cost (Previous + Programmed): \$55

Project Description: Continue and improve rideshare program and marketing. Operate a third-

party vanpool program in multi-county area and coordinate vanpools.



Rideshare Program

Funding So	ource: STP-U				Local Match	: 0.00% Fun	ding Alloc	cation: 100 % Alterna	ative
Cost Year	Preliminary Engineering	Preliminary Engineering Consulting	Right- of-Way	Utilities	Construction Engineering	Construction	Total	Federal Share	Local Share
2014	0	0	0	0	0	0	0	0	0
2015	0	0	0	0	0	0	0	0	0
2016	0	0	0	0	0	55	55	55	0
2017	0	0	0	0	0	0	0	0	0
2018	0	0	0	0	0	0	0	0	0
PD	0	0	0	0	0	0	0	0	0
Fund Totals:	\$0	\$0	\$0	\$0	\$0	\$55	\$55	\$55	\$0

ACHD Rideshare, Canyon County - FY2017

Key # : 13051

Requesting Agency: ACHD

Project Year: 2017

Total Previous Expenditures: \$0
Total Programmed Cost: \$55

Total Cost (Previous + Programmed): \$55

Project Description: Continue and improve rideshare program and marketing. Operate a third-

party vanpool program in multi-county area and coordinate vanpools.



Funding So	ource: STP-U				Local Match	: 0.00% Fur	ding Alloc	ation: 100 % Alte	rnative
Cost Year	Preliminary Engineering	Preliminary Engineering Consulting	Right- of-Way	Utilities	Construction Engineering	Construction	Total	Federal Share	Local Share
2014	0	0	0	0	0	0	0	0	0
2015	0	0	0	0	0	0	0	0	0
2016	0	0	0	0	0	0	0	0	0
2017	0	0	0	0	0	55	55	55	0
2018	0	0	0	0	0	0	0	0	0
PD	0	0	0	0	0	0	0	0	0
Fund Totals:	\$0	\$0	\$0	\$0	\$0	\$55	\$55	\$55	\$0

ACHD Rideshare, Canyon County - FY2018

Key #: 13483

Requesting Agency: ACHD

Project Year: 2018

Total Previous Expenditures: \$0
Total Programmed Cost: \$55

Total Cost (Previous + Programmed): \$55

Project Description: Continue and improve rideshare program and marketing. Operate a third-

party vanpool program in multi-county area and coordinate vanpools.



Rideshare Program

Funding So	ource: STP-U				Local Match	: 0.00% Fun	ding Alloca	ation: 100 % Altern	native
Cost Year	Preliminary Engineering	Preliminary Engineering Consulting	Right- of-Way	Utilities	Construction Engineering	Construction	Total	Federal Share	Local Share
2014	0	0	0	0	0	0	0	0	0
2015	0	0	0	0	0	0	0	0	0
2016	0	0	0	0	0	0	0	0	0
2017	0	0	0	0	0	0	0	0	0
2018	0	0	0	0	0	55	55	55	0
PD	0	0	0	0	0	0	0	0	0
Fund Totals:	\$0	\$0	\$0	\$0	\$0	\$55	\$55	\$55	\$0

ACHD Rideshare, Canyon County - PD

Key # : 13904

Requesting Agency: ACHD

Project Year: PD

Total Previous Expenditures: \$0
Total Programmed Cost: \$55

Total Cost (Previous + Programmed): \$55

Project Description: Continue and improve rideshare program and marketing. Operate a third-

party vanpool program in multi-county area and coordinate vanpools.



Funding So	ource: STP-U				Local Match	: 0.00% Fur	nding Allocat	tion: 100 % Alte	rnative
Cost Year	Preliminary Engineering	Preliminary Engineering Consulting	Right- of-Way	Utilities	Construction Engineering	Construction	Total	Federal Share	Local Share
2014	0	0	0	0	0	0	0	0	0
2015	0	0	0	0	0	0	0	0	0
2016	0	0	0	0	0	0	0	0	0
2017	0	0	0	0	0	0	0	0	0
2018	0	0	0	0	0	0	0	0	0
PD	0	0	0	0	0	55	55	55	0
Fund Totals:	\$0	\$0	\$0	\$0	\$0	\$55	\$55	\$55	\$0

Ada County SR2S, VRT - FY2014

Key #: 13821

Requesting Agency: Valley Regional Transit

Project Year: 2014

Total Previous Expenditures: \$0
Total Programmed Cost: \$140

Total Cost (Previous + Programmed): \$140

Project Description: This project will be subcontracted to the Treasure Valley YMCA to continue

the Safe Routes to School coordination program in Ada County.



unding So	ource: TAP-TN	ИΑ			Local Match	: 7.34% Fun	ding Alloc	ation: 100 % Alternative	
Cost Year	Preliminary Engineering	Preliminary Engineering Consulting	Right- of-Way	Utilities	Construction Engineering	Construction	Total	Federal Loca Share Sha	
2014	0	140	0	0	0	0	140	130 10	
2015	0	0	0	0	0	0	0	0 0	
2016	0	0	0	0	0	0	0	0 0	
2017	0	0	0	0	0	0	0	0 0	
2018	0	0	0	0	0	0	0	0 0	
PD	0	0	0	0	0	0	0	0 0	
Fund Totals:	\$0	\$140	\$0	\$0	\$0	\$0	\$140	\$130 \$10	

Ada County SR2S, VRT - FY2015

Key #: 13908

Requesting Agency: Valley Regional Transit

Project Year: 2015

Total Previous Expenditures: \$0
Total Programmed Cost: \$143

Total Cost (Previous + Programmed): \$143

Project Description: Safe Routes to School project to support up to three full-time staff serving

schools in Ada County, with a focus on the Boise and Meridian School Districts. The Treasure Valley YMCA will receive pass-through funds for this

project.



	F	,							
nding Sc	ource: TAP-TN	ИΑ			Local Match	: 7.34% Fun	ding Alloca	ation: Other - Not (Classified
Cost Year	Preliminary Engineering	Preliminary Engineering Consulting	Right- of-Way	Utilities	Construction Engineering	Construction	Total	Federal Share	Local Share
2014	0	0	0	0	0	0	0	0	0
2015	0	143	0	0	0	0	143	133	10
2016	0	0	0	0	0	0	0	0	0
2017	0	0	0	0	0	0	0	0	0
2018	0	0	0	0	0	0	0	0	0
PD	0	0	0	0	0	0	0	0	0
Fund Totals:	\$0	\$143	\$0	\$0	\$0	\$0	\$143	\$133	\$10

Ada County SR2S, VRT - FY2016

Key #: 13909

Requesting Agency: Valley Regional Transit

Project Year: 2016

Total Previous Expenditures: \$0
Total Programmed Cost: \$147

Total Cost (Previous + Programmed): \$147

Project Description: Safe Routes to School project to support up to three full-time staff serving

schools in Ada County, with a focus on the Boise and Meridian School Districts. The Treasure Valley YMCA will receive pass-through funds for this

project.



	•	•							
unding So	ource: TAP-TI	ИΑ			Local Match	: 7.34% Fun	ding Alloca	ation: Other - Not	Classified
Cost Year	Preliminary Engineering	Preliminary Engineering Consulting	Right- of-Way	Utilities	Construction Engineering	Construction	Total	Federal Share	Local Share
2014	0	0	0	0	0	0	0	0	0
2015	0	0	0	0	0	0	0	0	0
2016	0	147	0	0	0	0	147	136	11
2017	0	0	0	0	0	0	0	0	0
2018	0	0	0	0	0	0	0	0	0
PD	0	0	0	0	0	0	0	0	0
Fund Totals:	\$0	\$147	\$0	\$0	\$0	\$0	\$147	\$136	\$11

Ada County SR2S, VRT - FY2017

Key #: 13910

Requesting Agency: Valley Regional Transit

Project Year: 2017

Total Previous Expenditures: \$0
Total Programmed Cost: \$152

Total Cost (Previous + Programmed): \$152

Project Description: Safe Routes to School project to support up to three full-time staff serving

schools in Ada County, with a focus on the Boise and Meridian School Districts. The Treasure Valley YMCA will receive pass-through funds for this

project.



Funding Sc	ource: TAP-TI	ИA			Local Match	: 7.34% Fun	ding Alloca	tion: Other - Not C	Classified
Cost Year	Preliminary Engineering	Preliminary Engineering Consulting	Right- of-Way	Utilities	Construction Engineering	Construction	Total	Federal Share	Local Share
2014	0	0	0	0	0	0	0	0	0
2015	0	0	0	0	0	0	0	0	0
2016	0	0	0	0	0	0	0	0	0
2017	0	152	0	0	0	0	152	141	11
2018	0	0	0	0	0	0	0	0	0
PD	0	0	0	0	0	0	0	0	0
Fund Totals:	\$0	\$152	\$0	\$0	\$0	\$0	\$152	\$141	\$11

Ada County SR2S, VRT - FY2018

Key #: 13911

Requesting Agency: Valley Regional Transit

Project Year: 2018

Total Previous Expenditures: \$0
Total Programmed Cost: \$156

Total Cost (Previous + Programmed): \$156

Project Description: Safe Routes to School project to support up to three full-time staff serving

schools in Ada County, with a focus on the Boise and Meridian School Districts. The Treasure Valley YMCA will receive pass-through funds for this

project.



		,							
unding Sc	ource: TAP-TN	ИΑ			Local Match	: 7.34% Fun	ding Alloca	ation: Other - Not (Classified
Cost Year	Preliminary Engineering	Preliminary Engineering Consulting	Right- of-Way	Utilities	Construction Engineering	Construction	Total	Federal Share	Local Share
2014	0	0	0	0	0	0	0	0	0
2015	0	0	0	0	0	0	0	0	0
2016	0	0	0	0	0	0	0	0	0
2017	0	0	0	0	0	0	0	0	0
2018	0	156	0	0	0	0	156	145	11
PD	0	0	0	0	0	0	0	0	0
Fund Totals:	\$0	\$156	\$0	\$0	\$0	\$0	\$156	\$145	\$11

Ada County SR2S, VRT - PD

Key #: 13912

Requesting Agency: Valley Regional Transit

Project Year: PD

Total Previous Expenditures: \$0
Total Programmed Cost: \$156

Total Cost (Previous + Programmed): \$156

Project Description: Safe Routes to School project to support up to three full-time staff serving

schools in Ada County, with a focus on the Boise and Meridian School Districts. The Treasure Valley YMCA will receive pass-through funds for this

project.



Funding So	ource: TAP-TN	ΛA			Local Match	: 7.34% Fun	ding Alloca	tion: Other - Not (Classified
Cost Year	Preliminary Engineering	Preliminary Engineering Consulting	Right- of-Way	Utilities	Construction Engineering	Construction	Total	Federal Share	Local Share
2014	0	0	0	0	0	0	0	0	0
2015	0	0	0	0	0	0	0	0	0
2016	0	0	0	0	0	0	0	0	0
2017	0	0	0	0	0	0	0	0	0
2018	0	0	0	0	0	0	0	0	0
PD	0	156	0	0	0	0	156	145	11
Fund Totals:	\$0	\$156	\$0	\$0	\$0	\$0	\$156	\$145	\$11

ADA Ramp Improvements, Nampa

Key #: 13499

Requesting Agency: City of Nampa

Project Year: 2014

Total Previous Expenditures: \$0
Total Programmed Cost: \$16

Total Cost (Previous + Programmed): \$16

Project Description: Provide improvements for the Americans with Disabilities Act (ADA) on

sidewalks in the City of Nampa.



Funding So	ource: System	n Support			Local Match	: 100.00% Fun	ding Alloca	tion: 100 % Alteri	native
Cost Year	Preliminary Engineering	Preliminary Engineering Consulting	Right- of-Way	Utilities	Construction Engineering	Construction	Total	Federal Share	Local Share
2014	0	0	0	0	0	16	16	0	16
2015	0	0	0	0	0	0	0	0	0
2016	0	0	0	0	0	0	0	0	0
2017	0	0	0	0	0	0	0	0	0
2018	0	0	0	0	0	0	0	0	0
PD	0	0	0	0	0	0	0	0	0
Fund Totals:	\$0	\$0	\$0	\$0	\$0	\$16	\$16	\$0	\$16

Adaptive Signals, Boise Town Square Mall, ACHD

Key # : 13901

Requesting Agency: ACHD

Project Year: PD

Total Previous Expenditures: \$0
Total Programmed Cost: \$800

Total Cost (Previous + Programmed): \$800

Project Description: Install adaptive signal system technology at 17 intersections surrounding the

Boise Town Square Mall in Boise.



Funding So	ource: STP-TN	ЛΑ			Local Match: 7.34% Funding Allocation: Other - Not Classified						
Cost Year	Preliminary Engineering	Preliminary Engineering Consulting	Right- of-Way	Utilities	Construction Engineering	Construction	Total	Federal Share	Local Share		
2014	0	0	0	0	0	0	0	0	0		
2015	0	0	0	0	0	0	0	0	0		
2016	0	0	0	0	0	0	0	0	0		
2017	0	0	0	0	0	0	0	0	0		
2018	0	0	0	0	0	0	0	0	0		
PD	5	70	0	0	95	630	800	741	59		
Fund Totals:	\$5	\$70	\$0	\$0	\$95	\$630	\$800	\$741	\$59		

Allendale Road Railroad Crossing, Canyon County

Key #: 13027

Requesting Agency: Golden Gate HD

Project Year: 2014

Total Previous Expenditures: \$3 Total Programmed Cost: \$75

Total Cost (Previous + Programmed): \$78

Project Description: Safety improvements at the railroad crossing at Allendale Road in Canyon

County. Replace asphalt with concrete.



Funding So	ource: State F	Rail			Local Match	: 100.00% Fun	ding Alloc	ation: 100 % Road	
Cost Year	Preliminary Engineering	Preliminary Engineering Consulting	Right- of-Way	Utilities	Construction Engineering	Construction	Total	Federal Share	Local Share
2014	0	0	0	0	10	65	75	0	75
2015	0	0	0	0	0	0	0	0	0
2016	0	0	0	0	0	0	0	0	0
2017	0	0	0	0	0	0	0	0	0
2018	0	0	0	0	0	0	0	0	0
PD	0	0	0	0	0	0	0	0	0
Fund Totals:	\$0	\$0	\$0	\$0	\$10	\$65	\$75	\$0	\$75

Alternatives Analysis for Downtown Boise Circulator System, Phase 1

Key #: 13343

Requesting Agency: City of Boise

Project Year: 2014

Total Previous Expenditures: \$0
Total Programmed Cost: \$500

Total Cost (Previous + Programmed): \$500

Project Description: Conduct the first phases of an alternatives analysis for a downtown Boise

circulator system.



Funding So	ource: FTA 53	39			Local Match	: 25.00% Fun	ding Alloca	ation: Other - Not (Classified
Cost Year	Preliminary Engineering	Preliminary Engineering Consulting	Right- of-Way	Utilities	Construction Engineering	Construction	Total	Federal Share	Local Share
2014	0	500	0	0	0	0	500	375	125
2015	0	0	0	0	0	0	0	0	0
2016	0	0	0	0	0	0	0	0	0
2017	0	0	0	0	0	0	0	0	0
2018	0	0	0	0	0	0	0	0	0
PD	0	0	0	0	0	0	0	0	0
Fund Totals:	\$0	\$500	\$0	\$0	\$0	\$0	\$500	\$375	\$125

Amity Road, Chestnut Street to Kings Corner

Key #: 10541

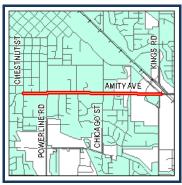
Requesting Agency: City of Nampa

Project Year: 2014

Total Previous Expenditures: \$3,979 **Total Programmed Cost:** \$4,422

Total Cost (Previous + Programmed): \$8,401

Project Description: Widen from four (4) to five (5) lanes urban section.



Funding So	ource: High P	riority - SAFI	ETEA-LU		Local Match: 7.34% Funding Allocation: 100 % Road						
Cost Year	Preliminary Engineering	Preliminary Engineering Consulting	Right- of-Way	Utilities	Construction Engineering	Construction	Total		₋ocal Share		
2014	0	0	0	0	656	3,766	4,422	4,097	325		
2015	0	0	0	0	0	0	0	0	0		
2016	0	0	0	0	0	0	0	0	0		
2017	0	0	0	0	0	0	0	0	0		
2018	0	0	0	0	0	0	0	0	0		
PD	0	0	0	0	0	0	0	0	0		
Fund Totals:	\$0	\$0	\$0	\$0	\$656	\$3,766	\$4,422	\$4,097	\$325		

Bergeson Street Crosswalk, SR2S, ACHD

Key #: 13040

Requesting Agency: ACHD Project Year: 2014

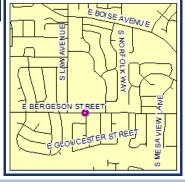
Total Previous Expenditures: \$3

Total Programmed Cost: \$42

Total Cost (Previous + Programmed): \$45

Project Description: Safe Routes to School project to install rectangular rapid flashing beacon on

Bergeson Street at the entrance to Liberty Elementary School in Boise.



Funding So	ource: SR2S				Local Match	: 0.00% Fun	ding Alloca	ation: 100 % Alterr	native
Cost Year	Preliminary Engineering	Preliminary Engineering Consulting	Right- of-Way	Utilities	Construction Engineering	Construction	Total	Federal Share	Local Share
2014	0	0	0	0	0	42	42	42	0
2015	0	0	0	0	0	0	0	0	0
2016	0	0	0	0	0	0	0	0	0
2017	0	0	0	0	0	0	0	0	0
2018	0	0	0	0	0	0	0	0	0
PD	0	0	0	0	0	0	0	0	0
Fund Totals:	\$0	\$0	\$0	\$0	\$0	\$42	\$42	\$42	\$0

Biking Walking Path Extension and Pedestrian Signal, Caldwell

Key #: 13485

Requesting Agency: City of Caldwell

Project Year: PD


Total Previous Expenditures: \$0
Total Programmed Cost: \$0

Total Cost (Previous + Programmed): \$0

Project Description: Extension of the existing biking walking path from the YMCA south adjacent

to the Heritage Charter School and then crossing Ustick Road with a high-intensity activited crosswalk (HAWK) signal (approximately 1580 feet at 10

feet wide).



nding So	ource: STP-U				Local Match	: 7.34% Fun	ding Allocat	ion: 100 % Alter	native
Cost Year	Preliminary Engineering	Preliminary Engineering Consulting	Right- of-Way	Utilities	Construction Engineering	Construction	Total	Federal Share	Local Share
2014	0	0	0	0	0	0	0	0	0
2015	0	0	0	0	0	0	0	0	0
2016	0	0	0	0	0	0	0	0	0
2017	0	0	0	0	0	0	0	0	0
2018	0	0	0	0	0	0	0	0	0
PD	0	0	0	0	0	0	0	0	0
Fund Totals:	\$0	\$0	\$0	\$0	\$0	\$0	\$0	\$0	\$0

Bogus Basin Road Improvements, ACHD

Key #: 14361

Requesting Agency: ACHD

Project Year: 2014

Total Previous Expenditures: \$20 Total Programmed Cost: \$2,927

Total Cost (Previous + Programmed): \$2,947

Project Description: This project will make improvements on Bogus Basin Road. This is a Federal

Land Access Program project managed by Western Federal Lands.



Funding So	ource: FLAP				Local Match: 7.34% Funding Allocation: 100 % Road						
Cost Year	Preliminary Engineering	Preliminary Engineering Consulting	Right- of-Way	Utilities	Construction Engineering	Construction	Total	Federal Local Share Share			
2014	348	0	0	0	0	2,416	2,764	2,561 203			
2015	0	0	0	0	163	0	163	151 12			
2016	0	0	0	0	0	0	0	0 0			
2017	0	0	0	0	0	0	0	0 0			
2018	0	0	0	0	0	0	0	0 0			
PD	0	0	0	0	0	0	0	0 0			
Fund Totals:	\$348	\$0	\$0	\$0	\$163	\$2,416	\$2,927	\$2,712 \$215			

Bowmont Road, Lynwood to SH-45, Nampa

Key # : 12898

Requesting Agency: Nampa HD

Project Year: 2015

Total Previous Expenditures: \$459
Total Programmed Cost: \$2,298

Total Cost (Previous + Programmed): \$2,757

Project Description: Realign Bowmont Road from Lynwood to SH-45.



Funding So	ource: STP-R				Local Match: 7.34% Funding Allocation: 100 % Road						
Cost Year	Preliminary Engineering	Preliminary Engineering Consulting	Right- of-Way	Utilities	Construction Engineering	Construction	Total	Federal Share	Local Share		
2014	0	13	0	15	0	0	28	26	2		
2015	0	0	0	0	350	1,920	2,270	2,103	167		
2016	0	0	0	0	0	0	0	0	0		
2017	0	0	0	0	0	0	0	0	0		
2018	0	0	0	0	0	0	0	0	0		
PD	0	0	0	0	0	0	0	0	0		
Fund Totals:	\$0	\$13	\$0	\$15	\$350	\$1,920	\$2,298	\$2,129	\$169		

Capital Maintenance, ACHD - FY2015

Key #: 12363

Requesting Agency: ACHD Project Year: 2015

Total Previous Expenditures: \$0
Total Programmed Cost: \$5,644

Total Cost (Previous + Programmed): \$5,644

Project Description: Supplement the local maintenance program.



Funding So	ource: STP-TN	ЛΑ			Local Match	: 7.34% Fun	ding Alloca	tion: 100 % Road	
Cost Year	Preliminary Engineering	Preliminary Engineering Consulting	Right- of-Way	Utilities	Construction Engineering	Construction	Total	Federal Share	Local Share
2014	15	370	0	0	0	0	385	357	28
2015	0	0	0	0	642	4,617	5,259	4,873	386
2016	0	0	0	0	0	0	0	0	0
2017	0	0	0	0	0	0	0	0	0
2018	0	0	0	0	0	0	0	0	0
PD	0	0	0	0	0	0	0	0	0
Fund Totals:	\$15	\$370	\$0	\$0	\$642	\$4,617	\$5,644	\$5,230	\$414

Capital Maintenance, ACHD - FY2016

Key # : 13907

Requesting Agency: ACHD

Project Year: 2016

Total Previous Expenditures: \$0 **Total Programmed Cost:** \$755

Total Cost (Previous + Programmed): \$755

Project Description: Supplement the local maintenance program.



Funding So	ource: STP-TN	ЛΑ			Local Match: 7.34% Funding Allocation: 100 % Road						
Cost Year	Preliminary Engineering	Preliminary Engineering Consulting	Right- of-Way	Utilities	Construction Engineering	Construction	Total	Federal Share	Local Share		
2014	5	115	0	0	0	0	120	111	9		
2015	0	0	0	0	0	0	0	0	0		
2016	0	0	0	0	55	580	635	588	47		
2017	0	0	0	0	0	0	0	0	0		
2018	0	0	0	0	0	0	0	0	0		
PD	0	0	0	0	0	0	0	0	0		
Fund Totals:	\$5	\$115	\$0	\$0	\$55	\$580	\$755	\$700	\$55		

Capital Maintenance, ACHD - FY2017

Key #: 13479

Requesting Agency: ACHD

Project Year: 2017

Total Previous Expenditures: \$0 Total Programmed Cost: \$2,405

Total Cost (Previous + Programmed): \$2,405

Project Description: Supplement the local maintenance program.



Funding So	ource: STP-TN	ЛΑ			Local Match	: 7.34% Fun	ding Alloc	ation: 100 % Road	
Cost Year	Preliminary Engineering	Preliminary Engineering Consulting	Right- of-Way	Utilities	Construction Engineering	Construction	Total	Federal Share	Local Share
2014	0	0	0	0	0	0	0	0	0
2015	10	250	0	0	0	0	260	241	19
2016	0	0	0	0	0	0	0	0	0
2017	0	0	0	0	215	2,030	2,245	2,080	165
2018	0	0	0	0	0	0	0	0	0
PD	0	0	0	0	0	0	0	0	0
Fund Totals:	\$10	\$250	\$0	\$0	\$215	\$2,030	\$2,505	\$2,321	\$184

Capital Maintenance, ACHD - FY2018

Key # : 12369


Requesting Agency: ACHD

Project Year: 2018

Total Previous Expenditures: \$0
Total Programmed Cost: \$5,920

Total Cost (Previous + Programmed): \$5,920

Project Description: Supplement the local maintenance program.



Funding So	ource: STP-TN	ЛΑ			Local Match: 7.34% Funding Allocation: 100 % Road						
Cost Year	Preliminary Engineering	Preliminary Engineering Consulting	Right- of-Way	Utilities	Construction Engineering	Construction	Total	Federal Share	Local Share		
2014	0	0	0	0	0	0	0	0	0		
2015	0	0	0	0	0	0	0	0	0		
2016	10	415	0	0	0	0	425	394	31		
2017	0	0	0	0	0	0	0	0	0		
2018	0	0	0	0	719	4,776	5,495	5,092	403		
PD	0	0	0	0	0	0	0	0	0		
Fund Totals:	\$10	\$415	\$0	\$0	\$719	\$4,776	\$5,920	\$5,485	\$435		

Capital Maintenance, ACHD - PD

Key #: 13903


Requesting Agency: ACHD

Project Year: PD

Total Previous Expenditures: \$0 **Total Programmed Cost:** \$5,921

Total Cost (Previous + Programmed): \$5,921

Project Description: Supplement the local maintenance program.



Funding So	ource: STP-TN	ЛΑ			Local Match	: 7.34% Fun	ding Alloca	ation: 100 % Road	
Cost Year	Preliminary Engineering	Preliminary Engineering Consulting	Right- of-Way	Utilities	Construction Engineering	Construction	Total	Federal Share	Local Share
2014	0	0	0	0	0	0	0	0	0
2015	0	0	0	0	0	0	0	0	0
2016	0	0	0	0	0	0	0	0	0
2017	20	405	0	0	0	0	425	394	31
2018	0	0	0	0	0	0	0	0	0
PD	0	0	0	0	700	4,796	5,496	5,093	403
Fund Totals:	\$20	\$405	\$0	\$0	\$700	\$4,796	\$5,921	\$5,486	\$435

Capital Maintenance, VRT, Boise - FY2014

Key #: 13480

Requesting Agency: Valley Regional Transit

Project Year: 2014

Total Previous Expenditures: \$0
Total Programmed Cost: \$1,064

Total Cost (Previous + Programmed): \$1,064

Project Description: For replacement transit bus or replacement transit facility in FY2014.



unding So	ource: STP-TN	ИΑ			Local Match	: 7.34% Fun	ding Allocati	ion: 100 % Alteri	native
Cost Year	Preliminary Engineering	Preliminary Engineering Consulting	Right- of-Way	Utilities	Construction Engineering	Construction	Total	Federal Share	Local Share
2014	0	0	0	0	0	1,064	1,064	986	78
2015	0	0	0	0	0	0	0	0	0
2016	0	0	0	0	0	0	0	0	0
2017	0	0	0	0	0	0	0	0	0
2018	0	0	0	0	0	0	0	0	0
PD	0	0	0	0	0	0	0	0	0
Fund Totals:	\$0	\$0	\$0	\$0	\$0	\$1,064	\$1,064	\$986	\$78

Capital Maintenance, VRT, Boise - FY2015

Key #: 13510

Requesting Agency: Valley Regional Transit

Project Year: 2015

Total Previous Expenditures: \$0
Total Programmed Cost: \$600

Total Cost (Previous + Programmed): \$600

Project Description: For replacement transit bus or replacement transit facility in FY2015.



ınding So	ource: STP-TN	ЛΑ			Local Match	: 7.34% Fun	ding Alloca	tion: 100 % Alterr	native
Cost Year	Preliminary Engineering	Preliminary Engineering Consulting	Right- of-Way	Utilities	Construction Engineering	Construction	Total	Federal Share	Local Share
2014	0	0	0	0	0	0	0	0	0
2015	0	0	0	0	0	600	600	556	44
2016	0	0	0	0	0	0	0	0	0
2017	0	0	0	0	0	0	0	0	0
2018	0	0	0	0	0	0	0	0	0
PD	0	0	0	0	0	0	0	0	0
Fund Totals:	\$0	\$0	\$0	\$0	\$0	\$600	\$600	\$556	\$44

Capital Maintenance, VRT, Boise - FY2016

Key #: 13511

Requesting Agency: Valley Regional Transit

Project Year: 2016

Total Previous Expenditures: \$0
Total Programmed Cost: \$150

Total Cost (Previous + Programmed): \$150

Project Description: For replacement transit bus or replacement transit facility in FY2016.



Funding So	ource: STP-TN	ИΑ			Local Match	: 7.34% Fun	ding Alloca	ntion: 100 % Altern	ative
Cost Year	Preliminary Engineering	Preliminary Engineering Consulting	Right- of-Way	Utilities	Construction Engineering	Construction	Total	Federal Share	Local Share
2014	0	0	0	0	0	0	0	0	0
2015	0	0	0	0	0	0	0	0	0
2016	0	0	0	0	0	150	150	139	11
2017	0	0	0	0	0	0	0	0	0
2018	0	0	0	0	0	0	0	0	0
PD	0	0	0	0	0	0	0	0	0
Fund Totals:	\$0	\$0	\$0	\$0	\$0	\$150	\$150	\$139	\$11

Capital Maintenance, VRT, Boise - FY2017

Key #: 13902

Requesting Agency: Valley Regional Transit

Project Year: 2017

Total Previous Expenditures: \$0
Total Programmed Cost: \$500

Total Cost (Previous + Programmed): \$500

Project Description: For replacement transit bus or replacement transit facility in FY2017 in the

Boise Urbanized Area.



unding So	ource: STP-TN	ЛΑ			Local Match	: 7.34% Fun	ding Alloca	ation: 100 % Altern	ative
Cost Year	Preliminary Engineering	Preliminary Engineering Consulting	Right- of-Way	Utilities	Construction Engineering	Construction	Total	Federal Share	Local Share
2014	0	0	0	0	0	0	0	0	0
2015	0	0	0	0	0	0	0	0	0
2016	0	0	0	0	0	0	0	0	0
2017	0	0	0	0	0	500	500	463	37
2018	0	0	0	0	0	0	0	0	0
PD	0	0	0	0	0	0	0	0	0
Fund Totals:	\$0	\$0	\$0	\$0	\$0	\$500	\$500	\$463	\$37

Capital Maintenance, VRT, Boise - FY2018

Key #: 13482

Requesting Agency: Valley Regional Transit

Project Year: 2018

Total Previous Expenditures: \$0
Total Programmed Cost: \$334

Total Cost (Previous + Programmed): \$334

Project Description: For replacement transit bus or replacement transit facility in 2018.



Funding So	ource: STP-TN	ЛΑ			Local Match	: 7.34% Fun	ding Allocat	tion: 100 % Alterr	native
Cost Year	Preliminary Engineering	Preliminary Engineering Consulting	Right- of-Way	Utilities	Construction Engineering	Construction	Total	Federal Share	Local Share
2014	0	0	0	0	0	0	0	0	0
2015	0	0	0	0	0	0	0	0	0
2016	0	0	0	0	0	0	0	0	0
2017	0	0	0	0	0	0	0	0	0
2018	0	0	0	0	0	334	334	309	25
PD	0	0	0	0	0	0	0	0	0
Fund Totals:	\$0	\$0	\$0	\$0	\$0	\$334	\$334	\$309	\$25

Capital Maintenance, VRT, Nampa - PD

Key #: 13906

Requesting Agency: Valley Regional Transit

Project Year: PD

Total Previous Expenditures: \$0
Total Programmed Cost: \$150

Total Cost (Previous + Programmed): \$150

Project Description: For replacement transit bus or replacement transit facilities in the Nampa

Urbanized Area.



unding So	ource: STP-U				Local Match	: 7.34% Fun	ding Alloca	tion: 100 % Alterr	native
Cost Year	Preliminary Engineering	Preliminary Engineering Consulting	Right- of-Way	Utilities	Construction Engineering	Construction	Total	Federal Share	Local Share
2014	0	0	0	0	0	0	0	0	0
2015	0	0	0	0	0	0	0	0	0
2016	0	0	0	0	0	0	0	0	0
2017	0	0	0	0	0	0	0	0	0
2018	0	0	0	0	0	0	0	0	0
PD	0	0	0	0	0	150	150	139	11
Fund Totals:	\$0	\$0	\$0	\$0	\$0	\$150	\$150	\$139	\$11

Capital Vehicle Purchase, VRT, Nampa - FY2015

Key # : 13957

Requesting Agency: Valley Regional Transit

Project Year: 2015

Total Previous Expenditures: \$0
Total Programmed Cost: \$485

Total Cost (Previous + Programmed): \$485

Project Description: Provide up to three (3) replacement vehicles for the fixed line intercounty

service in the Nampa Urbanized Area. Vehicles are currently leased.



Funding So	ource: STP-U				Local Match	: 7.34% Fun	ding Alloca	tion: 100 % Altern	native
Cost Year	Preliminary Engineering	Preliminary Engineering Consulting	Right- of-Way	Utilities	Construction Engineering	Construction	Total	Federal Share	Local Share
2014	0	0	0	0	0	0	0	0	0
2015	0	0	0	0	0	485	485	449	36
2016	0	0	0	0	0	0	0	0	0
2017	0	0	0	0	0	0	0	0	0
2018	0	0	0	0	0	0	0	0	0
PD	0	0	0	0	0	0	0	0	0
Fund Totals:	\$0	\$0	\$0	\$0	\$0	\$485	\$485	\$449	\$36

Capital Vehicle Purchase, VRT, Nampa - FY2016

Key #: 12364

Requesting Agency: Valley Regional Transit

Project Year: 2016

Total Previous Expenditures: \$0
Total Programmed Cost: \$485

Total Cost (Previous + Programmed): \$485

Project Description: Provide up to three (3) replacement vehicles for the fixed line intercounty

service in the Nampa Urbanized Area. Vehicles are currently leased.



unding So	ource: STP-U				Local Match	: 7.34% Fun	ding Alloca	ation: 100 % Altern	ative
Cost Year	Preliminary Engineering	Preliminary Engineering Consulting	Right- of-Way	Utilities	Construction Engineering	Construction	Total	Federal Share	Local Share
2014	0	0	0	0	0	0	0	0	0
2015	0	0	0	0	0	0	0	0	0
2016	0	0	0	0	0	485	485	449	36
2017	0	0	0	0	0	0	0	0	0
2018	0	0	0	0	0	0	0	0	0
PD	0	0	0	0	0	0	0	0	0
Fund Totals:	\$0	\$0	\$0	\$0	\$0	\$485	\$485	\$449	\$36

Carrie Rex Avenue Sidewalk, SR2S, Melba

Key #: 13042

Requesting Agency: City of Melba

Project Year: 2014

Total Previous Expenditures: \$1
Total Programmed Cost: \$100

Total Cost (Previous + Programmed): \$101

Project Description: Safe Routes to School project to construct sidewalk, curb, and gutter on

Carrie Rex Avenue from Baseline Road to Melba Elementary School.



unding So	ource: SR2S				Local Match	: 0.00% Fun	ding Alloca	ntion: 100 % Alteri	native
Cost Year	Preliminary Engineering	Preliminary Engineering Consulting	Right- of-Way	Utilities	Construction Engineering	Construction	Total	Federal Share	Local Share
2014	0	0	0	0	0	100	100	100	0
2015	0	0	0	0	0	0	0	0	0
2016	0	0	0	0	0	0	0	0	0
2017	0	0	0	0	0	0	0	0	0
2018	0	0	0	0	0	0	0	0	0
PD	0	0	0	0	0	0	0	0	0
Fund Totals:	\$0	\$0	\$0	\$0	\$0	\$100	\$100	\$100	\$0

Centennial Way Roundabout, Caldwell

Key #: 13484

Requesting Agency: City of Caldwell

Project Year: PD

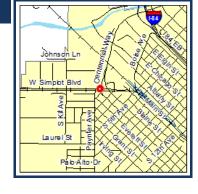
Total Previous Expenditures: \$0
Total Programmed Cost: \$2,770

Total Cost (Previous + Programmed): \$2,770

Project Description: This project will orchestrate an angled intersection of SH-19/Simplot

Boulevard, I-84 Business (in two separate legs of a couplet Cleveland Boulevard and Blaine Street) and Simplot Boulevard (a six-leg intersection)

into a roundabout intersection.



nding So	ource: STP-U				Local Match: 7.34% Funding Allocation: 100 % Road					
Cost Year	Preliminary Engineering	Preliminary Engineering Consulting	Right- of-Way	Utilities	Construction Engineering	Construction	Total	Federal Share	Local Share	
2014	10	380	0	0	0	0	390	361	29	
2015	0	0	0	0	0	0	0	0	0	
2016	0	0	0	0	0	0	0	0	0	
2017	0	0	0	0	0	0	0	0	0	
2018	0	0	0	0	0	0	0	0	0	
PD	0	0	190	0	290	1,900	2,380	2,205	175	
Fund Totals:	\$10	\$380	\$190	\$0	\$290	\$1,900	\$2,770	\$2,567	\$203	

Cherry Lane, Linder Road to Meridian Road, Lighting Improvements, ACHD

Key # : C315

Requesting Agency: ACHD

Project Year: 2017

Total Previous Expenditures: \$0
Total Programmed Cost: \$514

Total Cost (Previous + Programmed): \$514

Project Description: This Local Highway Safety Improvement Program (LHSIP) project will install

continuous street lighting to improve driver safety and reduce nighttime

accidents on Cherry Lane from Linder Road to Meridian Road.

			,						
unding So	ource: HSIP (Local)			Local Match	: 7.34% Fun	ding Alloc	ation: 100 % Road	
Cost Year	Preliminary Engineering	Preliminary Engineering Consulting	Right- of-Way	Utilities	Construction Engineering	Construction	Total	Federal Share	Local Share
2014	0	0	0	0	0	0	0	0	0
2015	4	70	0	0	0	0	74	69	5
2016	0	0	0	0	0	0	0	0	0
2017	0	0	0	0	75	365	440	408	32
2018	0	0	0	0	0	0	0	0	0
PD	0	0	0	0	0	0	0	0	0
Fund Totals:	\$4	\$70	\$0	\$0	\$75	\$365	\$514	\$476	\$38

City of Caldwell SR2S - FY2014

Key #: 14340

Requesting Agency: City of Caldwell

Project Year: 2014

Total Previous Expenditures: \$0
Total Programmed Cost: \$43

Total Cost (Previous + Programmed): \$43

Project Description: This will fund a Safe Routes to Schools director and coordinator to work with

elementary and middle schools in the Caldwell School District, as well as children who participate in the YMCA Child Development programs. These funds are a pass-through to the Treasure Valley YMCA, and will cover one year of funding for the director and coordinatorpositions and related

materials.



Funding So	ource: TAP-St	ate			Local Match	: 7.34% Fun	ding Alloca	tion: Other - Not (Classified
Cost Year	Preliminary Engineering	Preliminary Engineering Consulting	Right- of-Way	Utilities	Construction Engineering	Construction	Total	Federal Share	Local Share
2014	0	0	0	0	0	43	43	40	3
2015	0	0	0	0	0	0	0	0	0
2016	0	0	0	0	0	0	0	0	0
2017	0	0	0	0	0	0	0	0	0
2018	0	0	0	0	0	0	0	0	0
PD	0	0	0	0	0	0	0	0	0
Fund Totals:	\$0	\$0	\$0	\$0	\$0	\$43	\$43	\$40	\$3

City of Middleton Transportation Plan

Key #: 09511

Requesting Agency: City of Middleton

Project Year: 2014

Total Previous Expenditures: \$0
Total Programmed Cost: (\$28)

Total Cost (Previous + Programmed): (\$28)

Project Description: Transportation plan for the City of Middleton.



Funding So	ource: STP-U				Local Match: 7.34% Funding Allocation: Other - Not Classified					
Cost Year	Preliminary Engineering	Preliminary Engineering Consulting	Right- of-Way	Utilities	Construction Engineering	Construction	Total	Federal Share	Local Share	
2014	0	0	0	0	0	-28	-28	-26	-2	
2015	0	0	0	0	0	0	0	0	0	
2016	0	0	0	0	0	0	0	0	0	
2017	0	0	0	0	0	0	0	0	0	
2018	0	0	0	0	0	0	0	0	0	
PD	0	0	0	0	0	0	0	0	0	
Fund Totals:	\$0	\$0	\$0	\$0	\$0	(\$28)	(\$28)	(\$26)	(\$2)	

City of Nampa SR2S - FY2014 and FY2015

Key #: 14339

Requesting Agency: City of Nampa

Project Year: 2015

Total Previous Expenditures: \$0
Total Programmed Cost: \$66

Total Cost (Previous + Programmed): \$66

Project Description: This will fund a Safe Routes to Schools coordinator to work with elementary

and middle schools throughout the City of Nampa. This program implements educational and encouragement activities at schools and community-wide events. These funds will cover two years of funding a part-time position and

related materials.



Funding So	ource: TAP-St	tate			Local Match: 7.34% Funding Allocation: Other - Not Classified						
Cost Year	Preliminary Engineering	Preliminary Engineering Consulting	Right- of-Way	Utilities	Construction Engineering	Construction	Total	Federal Share	Local Share		
2014	0	0	0	0	0	33	33	31	2		
2015	0	0	0	0	0	33	33	31	2		
2016	0	0	0	0	0	0	0	0	0		
2017	0	0	0	0	0	0	0	0	0		
2018	0	0	0	0	0	0	0	0	0		
PD	0	0	0	0	0	0	0	0	0		
Fund Totals:	\$0	\$0	\$0	\$0	\$0	\$66	\$66	\$61	\$5		

City of Nampa, SR2S

Key #: 13043

Requesting Agency: City of Nampa

Project Year: 2014

Total Previous Expenditures: \$30 Total Programmed Cost: \$100

Total Cost (Previous + Programmed): \$130

Project Description: Safe Routes to School project to construct a multi-use trail between East

Iowa Avenue and East Sherman Avenue to accommodate students attending Sherman Elementary School and to support a part-time coordinator position

serving Nampa schools.



Funding So	ource: SR2S				Local Match: 0.00% Funding Allocation: 100 % Alternative						
Cost Year	Preliminary Engineering	Preliminary Engineering Consulting	Right- of-Way	Utilities	Construction Engineering	Construction	Total	Federal Share	Local Share		
2014	0	0	0	0	0	100	100	100	0		
2015	0	0	0	0	0	0	0	0	0		
2016	0	0	0	0	0	0	0	0	0		
2017	0	0	0	0	0	0	0	0	0		
2018	0	0	0	0	0	0	0	0	0		
PD	0	0	0	0	0	0	0	0	0		
Fund Totals:	\$0	\$0	\$0	\$0	\$0	\$100	\$100	\$100	\$0		

Cole Road, I-84 to Franklin Road

Key #: RD207-16

Requesting Agency: ACHD

Project Year: PD

Total Previous Expenditures: \$0
Total Programmed Cost: \$4,749

Total Cost (Previous + Programmed): \$4,749

Project Description: Widen roadway from three (3)-lane to five (5)-lane section with curb, gutter,

sidewalk and bike lanes, or as otherwise determined by the Cole Road and

Franklin Road concept report.



Funding So	ource: Local F	Participating			Local Match	: 100.00% Fun	ding Alloc	ation: 75 % Road 2	5 % Alternativ
Cost Year	Preliminary Engineering	Preliminary Engineering Consulting	Right- of-Way	Utilities	Construction Engineering	Construction	Total	Federal Share	Local Share
2014	0	0	0	0	0	0	0	0	0
2015	0	0	7	0	0	0	7	0	7
2016	0	0	1,200	0	0	0	1,200	0	1,200
2017	0	0	0	0	0	0	0	0	0
2018	0	0	0	42	0	2,300	2,342	0	2,342
PD	0	0	0	0	0	1,200	1,200	0	1,200
Fund Totals:	\$0	\$0	\$1,207	\$42	\$0	\$3,500	\$4,749	\$0	\$4,749

Colorado Avenue and Holly Street Signal and Pedestrian Improvements, Na

Key #: 13486

Requesting Agency: City of Nampa

Project Year: PD

Total Previous Expenditures: \$0
Total Programmed Cost: \$914

Total Cost (Previous + Programmed): \$914

Project Description: Install traffic signals and pedestrian-friendly improvements at the intersection

of Colorado Avenue and Holly Street in Nampa.



Funding So	ource: Local F	Participating			Local Match	: 100.00% Fun	ding Alloc	ation: 75 % Road 2	25 % Altern	ative
Cost Year	Preliminary Engineering	Preliminary Engineering Consulting	Right- of-Way	Utilities	Construction Engineering	Construction	Total	Federal Share	Local Share	
2014	5	40	0	0	0	0	45	0	45	
2015	0	45	0	0	0	0	45	0	45	
2016	0	0	0	0	0	0	0	0	0	
2017	0	0	0	0	0	0	0	0	0	
2018	0	0	0	0	0	0	0	0	0	
PD	0	0	0	60	0	0	60	0	60	
Fund Totals:	\$5	\$85	\$0	\$60	\$0	\$0	\$150	\$0	\$150	

Funding So	ource: STP-U				Local Match: 7.34% Funding Allocation: 75 % Road 25 % Altern						
Cost Year	Preliminary Engineering	Preliminary Engineering Consulting	Right- of-Way	Utilities	Construction Engineering	Construction	Total	Federal Share	Local Share		
2014	0	84	0	0	0	0	84	78	6		
2015	0	0	0	0	0	0	0	0	0		
2016	0	0	0	0	0	0	0	0	0		
2017	0	0	0	0	0	0	0	0	0		
2018	0	0	0	0	0	0	0	0	0		
PD	0	0	0	0	90	590	680	630	50		
Fund Totals:	\$0	\$84	\$0	\$0	\$90	\$590	\$764	\$708	\$56		

Communities in Motion Update, COMPASS

Key #: 13047

Requesting Agency: COMPASS

Project Year: 2016

Total Previous Expenditures: \$0
Total Programmed Cost: \$307

Total Cost (Previous + Programmed): \$307

Project Description: Project will fund specific studies and public involvement activities related to

updating Communities in Motion, the long-range transportation plan. Costs

only include direct expenses for the project (no staff time).



Metropolitan Planning

		-									
Funding So	ource: STP-TI	ИΑ			Local Match: 7.34% Funding Allocation: Other - Not Classifie						
Cost Year	Preliminary Engineering	Preliminary Engineering Consulting	Right- of-Way	Utilities	Construction Engineering	Construction	Total	Federal Share	Local Share		
2014	0	0	0	0	0	0	0	0	0		
2015	0	0	0	0	0	0	0	0	0		
2016	0	307	0	0	0	0	307	284	23		
2017	0	0	0	0	0	0	0	0	0		
2018	0	0	0	0	0	0	0	0	0		
PD	0	0	0	0	0	0	0	0	0		
Fund Totals:	\$0	\$307	\$0	\$0	\$0	\$0	\$307	\$284	\$23		

COMPASS Planning - FY2014

Key #: 12372

Requesting Agency: COMPASS

Project Year: 2014

Total Previous Expenditures: \$0
Total Programmed Cost: \$382

Total Cost (Previous + Programmed): \$382

Project Description: Assist COMPASS in meeting federal transportation planning responsibilities.



Funding So	ource: STP-TM	ИΑ			Local Match: 7.34% Funding Allocation: Other - Not Classifie					
Cost Year	Preliminary Engineering	Preliminary Engineering Consulting	Right- of-Way	Utilities	Construction Engineering	Construction	Total		Local Share	
2014	0	382	0	0	0	0	382	354	28	
2015	0	0	0	0	0	0	0	0	0	
2016	0	0	0	0	0	0	0	0	0	
2017	0	0	0	0	0	0	0	0	0	
2018	0	0	0	0	0	0	0	0	0	
PD	0	0	0	0	0	0	0	0	0	
Fund Totals:	\$0	\$382	\$0	\$0	\$0	\$0	\$382	\$354	\$28	

COMPASS Planning - FY2015 and FY2016

Key #: 12373

Requesting Agency: COMPASS

Project Year: 2016

Total Previous Expenditures: \$0
Total Programmed Cost: \$662

Total Cost (Previous + Programmed): \$662

Project Description: Assist COMPASS in meeting federal transportation planning responsibilities.



Metropolitan Planning

Funding So	ource: STP-TN	ЛΑ			Local Match: 7.34% Funding Allocation: Other - Not Classified					
Cost Year	Preliminary Engineering	Preliminary Engineering Consulting	Right- of-Way	Utilities	Construction Engineering	Construction	Total	Federal Share	Local Share	
2014	0	0	0	0	0	0	0	0	0	
2015	0	582	0	0	0	0	582	539	43	
2016	0	80	0	0	0	0	80	74	6	
2017	0	0	0	0	0	0	0	0	0	
2018	0	0	0	0	0	0	0	0	0	
PD	0	0	0	0	0	0	0	0	0	
Fund Totals:	\$0	\$662	\$0	\$0	\$0	\$0	\$662	\$613	\$49	

COMPASS Planning - FY2017

Key #: 12374

Requesting Agency: COMPASS

Project Year: 2017

Total Previous Expenditures: \$0
Total Programmed Cost: \$331

Total Cost (Previous + Programmed): \$331

Project Description: Assist COMPASS in meeting federal transportation planning responsibilities.



Funding So	ource: STP-TN	ИΑ			Local Match: 7.34% Funding Allocation: Other - Not Classifie					
Cost Year	Preliminary Engineering	Preliminary Engineering Consulting	Right- of-Way	Utilities	Construction Engineering	Construction	Total	Federal Loc Share Sha		
2014	0	0	0	0	0	0	0	0 0		
2015	0	0	0	0	0	0	0	0 0		
2016	0	0	0	0	0	0	0	0 0		
2017	0	331	0	0	0	0	331	307 2	4	
2018	0	0	0	0	0	0	0	0 0		
PD	0	0	0	0	0	0	0	0 0		
Fund Totals:	\$0	\$331	\$0	\$0	\$0	\$0	\$331	\$307 \$2	4	

COMPASS Planning - FY2018

Key #: 13478

Requesting Agency: COMPASS

Project Year: 2018

Total Previous Expenditures: \$0
Total Programmed Cost: \$331

Total Cost (Previous + Programmed): \$331

Project Description: Assist COMPASS in meeting federal transportation planning responsibilities.



Funding So	ource: STP-TN	ЛΑ			Local Match: 7.34% Funding Allocation: Other - Not Classifie						
Cost Year	Preliminary Engineering	Preliminary Engineering Consulting	Right- of-Way	Utilities	Construction Engineering	Construction	Total	Federal Share	Local Share		
2014	0	0	0	0	0	0	0	0	0		
2015	0	0	0	0	0	0	0	0	0		
2016	0	0	0	0	0	0	0	0	0		
2017	0	0	0	0	0	0	0	0	0		
2018	0	232	0	0	0	0	232	215	17		
PD	0	0	0	0	0	0	0	0	0		
Fund Totals:	\$0	\$232	\$0	\$0	\$0	\$0	\$232	\$215	\$17		

Funding So	ource: STP-U				Local Match: 7.34% Funding Allocation: Other - Not Classified						
Cost Year	Preliminary Engineering	Preliminary Engineering Consulting	Right- of-Way	Utilities	Construction Engineering	Construction	Total	Federal Share	Local Share		
2014	0	0	0	0	0	0	0	0	0		
2015	0	0	0	0	0	0	0	0	0		
2016	0	0	0	0	0	0	0	0	0		
2017	0	0	0	0	0	0	0	0	0		
2018	0	99	0	0	0	0	99	92	7		
PD	0	0	0	0	0	0	0	0	0		
Fund Totals:	\$0	\$99	\$0	\$0	\$0	\$0	\$99	\$92	\$7		

COMPASS Planning - PD

Key #: 13900

Requesting Agency: COMPASS

Project Year: PD

Total Previous Expenditures: \$0
Total Programmed Cost: \$331

Total Cost (Previous + Programmed): \$331

Project Description: Assist COMPASS in meeting federal transportation planning responsibilities.



Funding So	ource: STP-TN	ЛΑ			Local Match: 7.34% Funding Allocation: Other - Not Classified					
Cost Year	Preliminary Engineering	Preliminary Engineering Consulting	Right- of-Way	Utilities	Construction Engineering	Construction	Total	Federal Share	Local Share	
2014	0	0	0	0	0	0	0	0	0	
2015	0	0	0	0	0	0	0	0	0	
2016	0	0	0	0	0	0	0	0	0	
2017	0	0	0	0	0	0	0	0	0	
2018	0	0	0	0	0	0	0	0	0	
PD	0	0	0	0	0	232	232	215	17	
Fund Totals:	\$0	\$0	\$0	\$0	\$0	\$232	\$232	\$215	\$17	

unding So	ource: STP-U				Local Match: 7.34% Funding Allocation: Other - Not Classified						
Cost Year	Preliminary Engineering	Preliminary Engineering Consulting	Right- of-Way	Utilities	Construction Engineering	Construction	Total	Federal Share	Local Share		
2014	0	0	0	0	0	0	0	0	0		
2015	0	0	0	0	0	0	0	0	0		
2016	0	0	0	0	0	0	0	0	0		
2017	0	0	0	0	0	0	0	0	0		
2018	0	0	0	0	0	0	0	0	0		
PD	0	0	0	0	0	99	99	92	7		
Fund Totals:	\$0	\$0	\$0	\$0	\$0	\$99	\$99	\$92	\$7		

Deer Flat Regional Bicycle/Pedestrian Plan, Canyon County

Key # : 14363

Requesting Agency: Joint Canyon HD/Nampa HD

Project Year: 2014

Total Previous Expenditures: \$0
Total Programmed Cost: \$161

Total Cost (Previous + Programmed): \$161

Project Description: This project will develop a bicycle/pedestrian plan in the Deer Flat Refuge

near Lake Lowell in Canyon County. This is a Federal Land Access Program

project managed by Western Federal Lands.



Funding So	ource: FLAP				Local Match	: 7.34% Fun	ding Alloca	ation: 100 % Alterr	native
Cost Year	Preliminary Engineering	Preliminary Engineering Consulting	Right- of-Way	Utilities	Construction Engineering	Construction	Total	Federal Share	Local Share
2014	0	0	0	0	0	161	161	149	12
2015	0	0	0	0	0	0	0	0	0
2016	0	0	0	0	0	0	0	0	0
2017	0	0	0	0	0	0	0	0	0
2018	0	0	0	0	0	0	0	0	0
PD	0	0	0	0	0	0	0	0	0
Fund Totals:	\$0	\$0	\$0	\$0	\$0	\$161	\$161	\$149	\$12

District 3 Pavement Striping - FY2017

Key #: 13464

Requesting Agency: ITD Project Year: 2017

Total Previous Expenditures: \$20 Total Programmed Cost: \$328

Total Cost (Previous + Programmed): \$348

Project Description: Pavement striping on the I-84 corridor. Project total: \$328,000 (19% Ada

County, 27% Canyon County, 14% Elmore County, 40% Payette County).



Funding So	ource: Traffic	Operations			Local Match	: 0.00% Fun	ding Alloc	ation: 100 % Road	
Cost Year	Preliminary Engineering	Preliminary Engineering Consulting	Right- of-Way	Utilities	Construction Engineering	Construction	Total	Federal Local Share Share	
2014	0	0	0	0	0	0	0	0 0	
2015	0	0	0	0	0	0	0	0 0	
2016	0	0	0	0	0	0	0	0 0	
2017	0	0	0	0	22	306	328	328 0	
2018	0	0	0	0	0	0	0	0 0	
PD	0	0	0	0	0	0	0	0 0	
Fund Totals:	\$0	\$0	\$0	\$0	\$22	\$306	\$328	\$328 \$0	

District 3 Ramp Pavement Improvements - FY2015

Key #: 13456


Requesting Agency: ITD Project Year: 2015

Total Previous Expenditures: \$150 **Total Programmed Cost:** \$1,912

Total Cost (Previous + Programmed): \$2,062

Project Description: Pavement resurfacing. Total cost \$1,912,000 (40% in Payette County, 27%

in Canyon County, 19% in Ada County and 14% in Elmore County).



Funding So	ource: Pavem	ent Preserva	tion		Local Match: 7.73% Funding Allocation: 100 % Road					
Cost Year	Preliminary Engineering	Preliminary Engineering Consulting	Right- of-Way	Utilities	Construction Engineering	Construction	Total	Federal Share	Local Share	
2014	0	0	0	0	0	0	0	0	0	
2015	0	0	0	0	148	1,764	1,912	1,764	148	
2016	0	0	0	0	0	0	0	0	0	
2017	0	0	0	0	0	0	0	0	0	
2018	0	0	0	0	0	0	0	0	0	
PD	0	0	0	0	0	0	0	0	0	
Fund Totals:	\$0	\$0	\$0	\$0	\$148	\$1,764	\$1,912	\$1,764	\$148	

Dry Creek Trail, Phase 1, Eagle

Key #: 13916

Requesting Agency: City of Eagle

Project Year: 2016

Total Previous Expenditures: \$0
Total Programmed Cost: \$150

Total Cost (Previous + Programmed): \$150

Project Description: Project provides a bicycle and pedestrian underpass at SH-44 on the west

side of the City of Eagle. It will connect the Dry Creek Pathway and the northeast side of the City of Eagle with the Eagle Island Pathway system.



unding So	ource: TAP-TN	ИΑ			Local Match: 7.34% Funding Allocation: 100 % Alternative						
Cost Year	Preliminary Engineering	Preliminary Engineering Consulting	Right- of-Way	Utilities	Construction Engineering	Construction	Total	Federal Share	Local Share		
2014	5	44	0	0	0	0	49	45	4		
2015	0	0	0	0	0	0	0	0	0		
2016	0	0	0	0	13	88	101	94	7		
2017	0	0	0	0	0	0	0	0	0		
2018	0	0	0	0	0	0	0	0	0		
PD	0	0	0	0	0	0	0	0	0		
Fund Totals:	\$5	\$44	\$0	\$0	\$13	\$88	\$150	\$139	\$11		

Dry Creek Trail, Phase 2, Eagle

Key # : 13917

Requesting Agency: City of Eagle

Project Year: 2017

Total Previous Expenditures: \$0
Total Programmed Cost: \$100

Total Cost (Previous + Programmed): \$100

Project Description: Project will connect the Dry Creek Pathway to the Dry Creek Valley, Spring

Valley, and SH-55 in the City of Eagle.



Funding So	ource: TAP-TN	MΑ			Local Match: 7.34% Funding Allocation: 100 % Alternative						
Cost Year	Preliminary Engineering	Preliminary Engineering Consulting	Right- of-Way	Utilities	Construction Engineering	Construction	Total	Federal Share	Local Share		
2014	0	0	0	0	0	0	0	0	0		
2015	0	0	0	0	0	0	0	0	0		
2016	0	0	0	0	0	0	0	0	0		
2017	0	0	0	0	13	87	100	93	7		
2018	0	0	0	0	0	0	0	0	0		
PD	0	0	0	0	0	0	0	0	0		
Fund Totals:	\$0	\$0	\$0	\$0	\$13	\$87	\$100	\$93	\$7		

Farmway Road and SH-44 Rehabilitation, Canyon County

Key #: 13054

Requesting Agency: Notus-Parma HD

Project Year: 2018

Total Previous Expenditures: \$448
Total Programmed Cost: \$2,847

Total Cost (Previous + Programmed): \$3,295

Project Description: Reconstruct Farmway Road from US 20/26 to SH-44 and SH-44 from

Farmway Road to I-84 ramps. Work includes eliminating abrupt shoulders

and corrects sub-standard bridge crossings.



Funding So	ource: STP-R				Local Match	: 7.34% Fun	ding Alloca	ation: 100 % Road
Cost Year	Preliminary Engineering	Preliminary Engineering Consulting	Right- of-Way	Utilities	Construction Engineering	Construction	Total	Federal Local Share Share
2014	0	0	0	0	0	0	0	0 0
2015	0	0	0	0	0	0	0	0 0
2016	0	0	0	0	0	0	0	0 0
2017	0	0	0	0	0	0	0	0 0
2018	0	0	0	0	474	2,373	2,847	2,638 209
PD	0	0	0	0	0	0	0	0 0
Fund Totals:	\$0	\$0	\$0	\$0	\$474	\$2,373	\$2,847	\$2,638 \$209

Federal Aid Overlay Arterials and Collectors - FY2009

Key #: 09503

Requesting Agency: ACHD

Project Year: 2014

Total Previous Expenditures: \$0 Total Programmed Cost: (\$11)

Total Cost (Previous + Programmed): (\$11)

Project Description: Supplement the local overlay program



Federal Aid Overlay Arterials and Collectors

Funding So	ource: STP-TN	ЛΑ			Local Match: 7.34% Funding Allocation: 100 % Road					
Cost Year	Preliminary Engineering	Preliminary Engineering Consulting	Right- of-Way	Utilities	Construction Engineering	Construction	Total	Federal Local Share Share		
2014	0	0	0	0	0	-11	-11	-10 -1		
2015	0	0	0	0	0	0	0	0 0		
2016	0	0	0	0	0	0	0	0 0		
2017	0	0	0	0	0	0	0	0 0		
2018	0	0	0	0	0	0	0	0 0		
PD	0	0	0	0	0	0	0	0 0		
Fund Totals:	\$0	\$0	\$0	\$0	\$0	(\$11)	(\$11)	(\$10) (\$1)		

Five Mile Road, Franklin Road to Fairview Avenue

Key # : 11582

Requesting Agency: ACHD

Project Year: 2014

Total Previous Expenditures: \$8,527 **Total Programmed Cost:** \$1,180

Total Cost (Previous + Programmed): \$9,707

Project Description: Project includes construction work on Five Mile Road, not including the

Fairview intersection. Widen to five (5) lanes with shoulder, sidewalk, and

railroad crossing improvements.



Funding So	Engineering Engineering Of-Way Consulting				Local Match: 7.34% Funding Allocation: 75 % Road 25 % Altern					
Cost Year	•	Engineering		Utilities	Construction Engineering	Construction	Total	Federal Share	Local Share	
2014	0	0	0	0	0	775	775	718	57	
2015	0	1	178	0	6	220	405	375	30	
2016	0	0	0	0	0	0	0	0	0	
2017	0	0	0	0	0	0	0	0	0	
2018	0	0	0	0	0	0	0	0	0	
PD	0	0	0	0	0	0	0	0	0	
Fund Totals:	\$0	\$1	\$178	\$0	\$6	\$995	\$1,180	\$1,093	\$87	

Franklin Road and Cloverdale Road Intersection

Key #: 08698

Requesting Agency: ACHD

Project Year: 2015

Total Previous Expenditures: Total Programmed Cost: (\$534) Total Cost (Previous + Programmed):

Project Description: Widen the intersection at Franklin Road and Cloverdale Road. (Project tied to

KN 12062)



unding So	ource: STP-TN	ЛΑ			Local Match	: 7.34% Fun	ding Alloc	ation:	
Cost Year	Preliminary Engineering	Preliminary Engineering Consulting	Right- of-Way	Utilities	Construction Engineering	Construction	Total	Federal Loc Share Sha	
2014	0	-138	-10	-127	-43	-216	-534	-495 -3	9
2015	0	0	0	0	0	0	0	0 0	
2016	0	0	0	0	0	0	0	0 0	
2017	0	0	0	0	0	0	0	0 0	
2018	0	0	0	0	0	0	0	0 0	
PD	0	0	0	0	0	0	0	0 0	
Fund Totals:	\$0	(\$138)	(\$10)	(\$127)	(\$43)	(\$216)	(\$534)	(\$495) (\$3	9)

Franklin Road, Black Cat Road to Ten Mile Road, Meridian

Key #: 12368

Requesting Agency: ACHD

Project Year: 2016

Total Previous Expenditures: \$1,035 Total Programmed Cost: \$10,301

Total Cost (Previous + Programmed): \$11,336

Project Description: Widen Franklin Road from two (2)-lane to five (5)-lane from Black Cat Road

to Ten Mile Road. Work includes curb, gutter, drainage swales, sidewalks, and bicycle facilities, and reconstructing the intersection at Franklin Road and

Black Cat Road with a seven (7)-lane by seven (7)-lane intersection.



nding So	ource: STP-TN	ЛΑ			Local Match	: 7.34% Fun	ding Alloc	ation: 75 % Road 2	25 % Alternat
Cost Year	Preliminary Engineering	Preliminary Engineering Consulting	Right- of-Way	Utilities	Construction Engineering	Construction	Total	Federal Share	Local Share
2014	0	0	3,030	0	0	0	3,030	2,808	222
2015	0	0	0	0	0	0	0	0	0
2016	0	0	0	220	640	6,411	7,271	6,737	534
2017	0	0	0	0	0	0	0	0	0
2018	0	0	0	0	0	0	0	0	0
PD	0	0	0	0	0	0	0	0	0
Fund Totals:	\$0	\$0	\$3,030	\$220	\$640	\$6,411	\$10,301	\$9,545	\$756

Garden City West Bridge Pathway Crossing - FY2012

Key #: 13512

Requesting Agency: City of Garden City

Project Year: 2014

Total Previous Expenditures: \$113
Total Programmed Cost: \$938

Total Cost (Previous + Programmed): \$1,051

Project Description: This multi-jurisdictional project will help fund construction of a 12-foot wide,

180-foot long bicycle-pedestrian bridge across the Boise River between Glenwood Street, Eagle Road, State Street, and Chinden Boulevard,

connecting over 30 miles of non-motorized pathways.



Funding So	ource: FHWA	Discretionar	y		Local Match: 7.34% Funding Allocation: 100 % Alternative					
Cost Year	Preliminary Engineering	Preliminary Engineering Consulting	Right- of-Way	Utilities	Construction Engineering	Construction	Total	Federal Local Share Share		
2014	0	0	0	0	10	662	672	623 49		
2015	0	0	0	0	0	0	0	0 0		
2016	0	0	0	0	0	0	0	0 0		
2017	0	0	0	0	0	0	0	0 0		
2018	0	0	0	0	0	0	0	0 0		
PD	0	0	0	0	0	0	0	0 0		
Fund Totals:	\$0	\$0	\$0	\$0	\$10	\$662	\$672	\$623 \$49		

Funding So	ource: Local F	Participating			Local Match	: 100.00% Fun	ding Allocat	tion: 100 % Altern	native
Cost Year	Preliminary Engineering	Preliminary Engineering Consulting	Right- of-Way	Utilities	Construction Engineering	Construction	Total	Federal Share	Local Share
2014	0	0	0	0	0	182	182	0	182
2015	0	0	0	0	0	0	0	0	0
2016	0	0	0	0	0	0	0	0	0
2017	0	0	0	0	0	0	0	0	0
2018	0	0	0	0	0	0	0	0	0
PD	0	0	0	0	0	0	0	0	0
Fund Totals:	\$0	\$0	\$0	\$0	\$0	\$182	\$182	\$0	\$182

unding So	ource: TAP-TN	ИΑ			Local Match	: 7.34% Fun	ding Alloca	ation: 100 % Alter	native
Cost Year	Preliminary Engineering	Preliminary Engineering Consulting	Right- of-Way	Utilities	Construction Engineering	Construction	Total	Federal Share	Local Share
2014	0	0	0	0	0	84	84	78	6
2015	0	0	0	0	0	0	0	0	0
2016	0	0	0	0	0	0	0	0	0
2017	0	0	0	0	0	0	0	0	0
2018	0	0	0	0	0	0	0	0	0
PD	0	0	0	0	0	0	0	0	0
Fund Totals:	\$0	\$0	\$0	\$0	\$0	\$84	\$84	\$78	\$6

Garrity/Idaho Center Boulevard Signal Upgrade, Nampa

Key #: 13960

Requesting Agency: City of Nampa

Project Year: 2015

Total Previous Expenditures: \$0
Total Programmed Cost: \$354

Total Cost (Previous + Programmed): \$354

Project Description: Install Adaptive Technology Crash Reduction Coutnermeasures at nine high-

accident signalized intersections within the Garrity Blvd./Idaho Center Blvd. north corridor. The project will be a coordinated effort between ITD and the

City of Nampa.



Funding So	ource: HSIP (Local)			Local Match: 7.34% Funding Allocation: 100 % Road					
Cost Year	Preliminary Engineering	Preliminary Engineering Consulting	Right- of-Way	Utilities	Construction Engineering	Construction	Total		cal nare	
2014	0	0	0	0	0	0	0	0	0	
2015	2	13	0	0	19	320	354	328	26	
2016	0	0	0	0	0	0	0	0	0	
2017	0	0	0	0	0	0	0	0	0	
2018	0	0	0	0	0	0	0	0	0	
PD	0	0	0	0	0	0	0	0	0	
Fund Totals:	\$2	\$13	\$0	\$0	\$19	\$320	\$354	\$328 \$	26	

Greenbelt Extension, Orchard Street, Kuna

Key #: 14342

Requesting Agency: City of Kuna

Project Year: 2015

Total Previous Expenditures: \$0
Total Programmed Cost: \$92

Total Cost (Previous + Programmed): \$92

Project Description: This project will provide pedestrian and bicycle facilities on the west side of

Orchard Street from Avalon south to the Kuna Greenbelt. Work will include curb, gutter, and sidewalk on the north half up to the end of pavement. The

southern portion will include a paved six-foot asphalt pathway.



unding So	ource: TAP-St	ate			Local Match	: 7.34% Fun	ding Alloca	ition: 100 % Alterr	native
Cost Year	Preliminary Engineering	Preliminary Engineering Consulting	Right- of-Way	Utilities	Construction Engineering	Construction	Total	Federal Share	Local Share
2014	0	21	0	0	0	0	21	19	2
2015	0	0	0	0	0	71	71	66	5
2016	0	0	0	0	0	0	0	0	0
2017	0	0	0	0	0	0	0	0	0
2018	0	0	0	0	0	0	0	0	0
PD	0	0	0	0	0	0	0	0	0
Fund Totals:	\$0	\$21	\$0	\$0	\$0	\$71	\$92	\$85	\$7

Greenbelt Resurfacing, Pioneer Pathway Southwest of River Street, Boise

Key #: 13914

Requesting Agency: City of Boise

Project Year: 2014

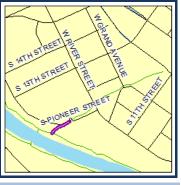
Total Previous Expenditures: \$0 Total Programmed Cost: \$0

Total Cost (Previous + Programmed): \$0

Project Description: Remove existing asphalt and base to sub-grade, install new base, widen to

12-foot pathway. Form and pour concrete pathway (near Bronco Elite).

Project is 325 linear feet.



Funding So	ource: TAP-TI	MA			Local Match: 7.34% Funding Allocation: 100 % Alternative						
Cost Year	Preliminary Engineering	Preliminary Engineering Consulting	Right- of-Way	Utilities	Construction Engineering	Construction	Total	Federal Share	Local Share		
2014	0	0	0	0	0	0	0	0	0		
2015	0	0	0	0	0	0	0	0	0		
2016	0	0	0	0	0	0	0	0	0		
2017	0	0	0	0	0	0	0	0	0		
2018	0	0	0	0	0	0	0	0	0		
PD	0	0	0	0	0	0	0	0	0		
Fund Totals:	\$0	\$0	\$0	\$0	\$0	\$0	\$0	\$0	\$0		

Greenbelt, Eckert Road Underpass, Boise

Key #: 13913

Requesting Agency: City of Boise

Project Year: PD

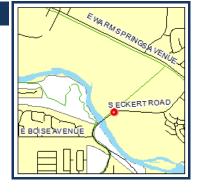
Total Previous Expenditures: \$0
Total Programmed Cost: \$478

Total Cost (Previous + Programmed): \$478

Project Description: Construction of a Class I bicycle and pedestrian concrete underpass at Eckert

Road on the north side of the Boise River. The project will allow bicyclists and pedestrians on the Greenbelt to cross Eckert Road separately from

vehicles.



Funding So	ource: TAP-TN	ЛΑ			Local Match: 7.34% Funding Allocation: 100 % Alternative						
Cost Year	Preliminary Engineering	Preliminary Engineering Consulting	Right- of-Way	Utilities	Construction Engineering	Construction	Total	Federal Share	Local Share		
2014	0	0	0	0	0	0	0	0	0		
2015	0	0	0	0	0	0	0	0	0		
2016	0	0	0	0	0	0	0	0	0		
2017	5	40	0	0	0	0	45	42	3		
2018	0	0	0	0	0	0	0	0	0		
PD	0	0	4	0	56	373	433	401	32		
Fund Totals:	\$5	\$40	\$4	\$0	\$56	\$373	\$478	\$443	\$35		

Greenbelt, Garden City to Americana Boulevard, Boise

Key #: 13514

Requesting Agency: City of Boise

Project Year: 2016

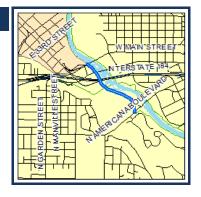
Total Previous Expenditures: \$175 **Total Programmed Cost:** \$2,277

Total Cost (Previous + Programmed): \$2,452

Project Description: Construct a new 12-foot wide paved pathway south of the Boise River to fill a

significant 4,100 linear foot gap in the greenbelt system. The pathway will extend from Main Street (Joe's Crab Shack) to Ann Morrison Park at

Americana Boulevard to serve pedestrians and bicyclists.



Funding So	ource: Comm	unity Choice:	S		Local Match: 13.50% Funding Allocation: 100 % Alternative						
Cost Year	Preliminary Engineering	Preliminary Engineering Consulting	Right- of-Way	Utilities	Construction Engineering	Construction	Total	Federal Local Share Share			
2014	0	0	0	0	0	0	0	0 0			
2015	0	0	0	0	0	0	0	0 0			
2016	0	0	0	0	0	378	378	327 51			
2017	0	0	0	0	0	0	0	0 0			
2018	0	0	0	0	0	0	0	0 0			
PD	0	0	0	0	0	0	0	0 0			
Fund Totals:	\$0	\$0	\$0	\$0	\$0	\$378	\$378	\$327 \$51			

nding So	ource: STP-TN	ЛΑ			Local Match	: 73.40% Fun	ding Allocat	ion: 100 % Alter	native
Cost Year	Preliminary Engineering	Preliminary Engineering Consulting	Right- of-Way	Utilities	Construction Engineering	Construction	Total	Federal Share	Local Share
2014	0	0	0	0	0	0	0	0	0
2015	0	77	110	50	245	921	1,403	373	1,030
2016	0	0	0	0	0	0	0	0	0
2017	0	0	0	0	0	0	0	0	0
2018	0	0	0	0	0	0	0	0	0
PD	0	0	0	0	0	0	0	0	0
Fund Totals:	\$0	\$77	\$110	\$50	\$245	\$921	\$1,403	\$373	\$1,030

unding So	ource: TAP-TN	ИΑ			Local Match	: 7.34% Fun	ding Alloca	tion: 100 % Alterr	native
Cost Year	Preliminary Engineering	Preliminary Engineering Consulting	Right- of-Way	Utilities	Construction Engineering	Construction	Total	Federal Share	Local Share
2014	0	21	0	0	0	0	21	19	2
2015	0	0	0	0	0	220	220	204	16
2016	0	0	0	0	0	255	255	236	19
2017	0	0	0	0	0	0	0	0	0
2018	0	0	0	0	0	0	0	0	0
PD	0	0	0	0	0	0	0	0	0
Fund Totals:	\$0	\$21	\$0	\$0	\$0	\$475	\$496	\$460	\$36

Greenbelt, Logger's Creek Bridge Replacement, Boise

Key #: 13920

Requesting Agency: City of Boise

Project Year: 2017

Total Previous Expenditures: \$0
Total Programmed Cost: \$102

Total Cost (Previous + Programmed): \$102

Project Description: Replace the old wooden pedestrian bridge with a new metal structure. The

bridge will match with existing alignment.



Funding So	ource: TAP-TN	ИΑ			Local Match: 7.34% Funding Allocation: 100 % Alternative					
Cost Year	Preliminary Engineering	Preliminary Engineering Consulting	Right- of-Way	Utilities	Construction Engineering	Construction	Total	Federal Share	Local Share	
2014	0	0	0	0	0	0	0	0	0	
2015	2	8	0	0	0	0	10	9	1	
2016	0	0	0	0	0	0	0	0	0	
2017	0	0	0	0	12	80	92	85	7	
2018	0	0	0	0	0	0	0	0	0	
PD	0	0	0	0	0	0	0	0	0	
Fund Totals:	\$2	\$8	\$0	\$0	\$12	\$80	\$102	\$95	\$7	

Greenhurst Road Signals, Nampa

Key #: 13959

Requesting Agency: City of Nampa

Project Year: 2015

Total Previous Expenditures: \$0
Total Programmed Cost: \$133

Total Cost (Previous + Programmed): \$133

Project Description: Install Crash Reduction Signalization Countermeasures at three (3) successive

intersections along East Greenhurst Road.



Funding So	ource: HSIP (Local)			Local Match: 7.34% Funding Allocation: 100 % Road					
Cost Year	Preliminary Engineering	Preliminary Engineering Consulting	Right- of-Way	Utilities	Construction Engineering	Construction	Total	Federal Local Share Share		
2014	0	0	0	0	0	0	0	0 0		
2015	1	5	0	0	12	115	133	123 10		
2016	0	0	0	0	0	0	0	0 0		
2017	0	0	0	0	0	0	0	0 0		
2018	0	0	0	0	0	0	0	0 0		
PD	0	0	0	0	0	0	0	0 0		
Fund Totals:	\$1	\$5	\$0	\$0	\$12	\$115	\$133	\$123 \$10		

High Accident Warning Signs, Canyon Highway District

Key #: 13956

Requesting Agency: Canyon HD

Project Year: 2015

Total Previous Expenditures: \$0
Total Programmed Cost: \$159

Total Cost (Previous + Programmed): \$159

Project Description: Install horizontal curve signage in multiple locations throughout Canyon

Highway District to increase safety related to lane departures.



Funding So	ource: HSIP (Local)			Local Match	: 7.34% Fun	ding Alloca	ntion: 100 % Road	
Cost Year	Preliminary Engineering	Preliminary Engineering Consulting	Right- of-Way	Utilities	Construction Engineering	Construction	Total	Federal Share	Local Share
2014	1	28	0	0	0	0	29	27	2
2015	0	0	0	0	22	108	130	120	10
2016	0	0	0	0	0	0	0	0	0
2017	0	0	0	0	0	0	0	0	0
2018	0	0	0	0	0	0	0	0	0
PD	0	0	0	0	0	0	0	0	0
Fund Totals:	\$1	\$28	\$0	\$0	\$22	\$108	\$159	\$147	\$12

High Capacity Corridor Alternatives Analysis

Key #: 13046

Requesting Agency: COMPASS

Project Year: 2018

Total Previous Expenditures: \$0
Total Programmed Cost: \$1,000

Total Cost (Previous + Programmed): \$1,000

Project Description: Study to identify and analyze options to improve mobility in a priority corridor

to be determined in the long-range transportation plan. The study will evaluate all reasonable transit alternatives. This project will be re-evaluated

after the 2014 and 2015 state legislative sessions.



ding So	ource: STP-TN	MA			Local Match	: 7.34% Fun	ding Alloca	ation: 100 % Alter	native
Cost Year	Preliminary Engineering	Preliminary Engineering Consulting	Right- of-Way	Utilities	Construction Engineering	Construction	Total	Federal Share	Local Share
2014	0	0	0	0	0	0	0	0	0
2015	0	0	0	0	0	0	0	0	0
2016	0	0	0	0	0	0	0	0	0
2017	0	0	0	0	0	0	0	0	0
2018	0	1,000	0	0	0	0	1,000	927	73
PD	0	0	0	0	0	0	0	0	0
Fund Totals:	\$0	\$1,000	\$0	\$0	\$0	\$0	\$1,000	\$927	\$73

Homedale Road Intersection Improvements, Caldwell

Key #: 13488

Requesting Agency: City of Caldwell

Project Year: 2014

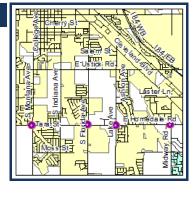
Total Previous Expenditures: \$0
Total Programmed Cost: \$64

Total Cost (Previous + Programmed): \$64

Project Description: Intersection improvements on Homedale Road in Caldwell at the following

intersections: Homedale Road and Montana Road, Homedale Road and Lake Road, Homedale Road and Florida Avenue, and Homedale Road and Midway

Road.



nding So	ource: HSIP (Local)			Local Match	: 7.34% Fun	ding Alloc	ation: 100 % Road	
Cost Year	Preliminary Engineering	Preliminary Engineering Consulting	Right- of-Way	Utilities	Construction Engineering	Construction	Total	Federal Share	Local Share
2014	0	0	0	0	4	60	64	59	5
2015	0	0	0	0	0	0	0	0	0
2016	0	0	0	0	0	0	0	0	0
2017	0	0	0	0	0	0	0	0	0
2018	0	0	0	0	0	0	0	0	0
PD	0	0	0	0	0	0	0	0	0
Fund Totals:	\$0	\$0	\$0	\$0	\$4	\$60	\$64	\$59	\$5

Household Travel Survey

Key #: 09827

Requesting Agency: COMPASS

Project Year: 2014

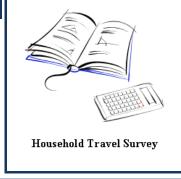
Total Previous Expenditures: \$0 Total Programmed Cost: (\$51)

Total Cost (Previous + Programmed): (\$51)

Project Description: Conduct a study to collect household travel characteristics to update and

expand the COMPASS travel demand model. Data will be collected in the

Communities in Motion six-county region.



Funding So	ource: STP-TN	ЛΑ			Local Match	: 7.34% Fun	ding Alloca	ation: Other - Not Classifi	ed
Cost Year	Preliminary Engineering	Preliminary Engineering Consulting	Right- of-Way	Utilities	Construction Engineering	Construction	Total	Federal Loca Share Sha	
2014	0	-51	0	0	0	0	-51	-47 -4	
2015	0	0	0	0	0	0	0	0 0	
2016	0	0	0	0	0	0	0	0 0	
2017	0	0	0	0	0	0	0	0 0	
2018	0	0	0	0	0	0	0	0 0	
PD	0	0	0	0	0	0	0	0 0	
Fund Totals:	\$0	(\$51)	\$0	\$0	\$0	\$0	(\$51)	(\$47))

I-84, 11th Avenue to Garrity Boulevard

Key #: 11974

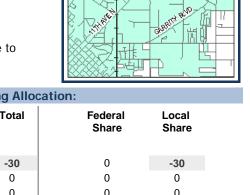
Requesting Agency: ITD Project Year: 2014

Total Previous Expenditures: Total Programmed Cost: (\$30) Total Cost (Previous + Programmed):

Project Description: Widen I-84 from two to three lanes in each direction from 11th Avenue to

Garrity Boulevard and match the grade for the new bridge at Garrity

Boulevard.



Funding So	ource: FY201	O GARVEE			Local Match	: 100.00% Fun	ding Alloca	tion:	
Cost Year	Preliminary Engineering	Preliminary Engineering Consulting	Right- of-Way	Utilities	Construction Engineering	Construction	Total	Federal Share	Local Share
2014	0	0	0	0	-32	2	-30	0	-30
2015	0	0	0	0	0	0	0	0	0
2016	0	0	0	0	0	0	0	0	0
2017	0	0	0	0	0	0	0	0	0
2018	0	0	0	0	0	0	0	0	0
PD	0	0	0	0	0	0	0	0	0
Fund Totals:	\$0	\$0	\$0	\$0	(\$32)	\$2	(\$30)	\$0	(\$30)

I-84, Blacks Creek to Mayfield Slope Flattening, Ada County

Key #: 13938

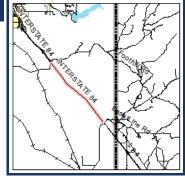
Requesting Agency: ITD Project Year: 2017

Total Previous Expenditures: \$0 **Total Programmed Cost:** \$1,573

Total Cost (Previous + Programmed): \$1,573

Project Description: This is a safety improvement on I-84 flattening the Mayfield slope to Blacks

Creek.



Funding So	ource: HSIP				Local Match	: 100.00% Fun	ding Alloc	ation: 100 % Road	
Cost Year	Preliminary Engineering	Preliminary Engineering Consulting	Right- of-Way	Utilities	Construction Engineering	Construction	Total	Federal Share	Local Share
2014	100	0	0	0	0	0	100	0	100
2015	0	0	0	0	0	0	0	0	0
2016	0	0	0	0	0	0	0	0	0
2017	0	0	0	0	134	1,339	1,473	0	1,473
2018	0	0	0	0	0	0	0	0	0
PD	0	0	0	0	0	0	0	0	0
Fund Totals:	\$100	\$0	\$0	\$0	\$134	\$1,339	\$1,573	\$0	\$1,573

I-84, Broadway Avenue Interchange, Boise

Key # : 09821

Requesting Agency: ITD Project Year: 2014

Total Previous Expenditures: \$6,000 **Total Programmed Cost:** \$31,631

Total Cost (Previous + Programmed): \$37,631

Project Description: Redesign and rebuild interchange. Includes widening the railroad bridge.



Funding So	ource: Bridge				Local Match	: 7.34% Fun	ding Alloca	tion: 100 % Road
Cost Year	Preliminary Engineering	Preliminary Engineering Consulting	Right- of-Way	Utilities	Construction Engineering	Construction	Total	Federal Local Share Share
2014	0	0	0	0	0	2,326	2,326	2,155 171
2015	0	0	0	0	0	0	0	0 0
2016	0	0	0	0	0	0	0	0 0
2017	0	0	0	0	0	0	0	0 0
2018	0	0	0	0	0	0	0	0 0
PD	0	0	0	0	0	0	0	0 0
Fund Totals:	\$0	\$0	\$0	\$0	\$0	\$2,326	\$2,326	\$2,155 \$171

Funding So	ource: Expans	sion			Local Match: 7.73% Funding Allocation: 100 % Road						
Cost Year	Preliminary Engineering	Preliminary Engineering Consulting	Right- of-Way	Utilities	Construction Engineering	Construction	Total	Federal Local Share Share			
2014	0	-4,298	0	0	4,178	856	736	679 57			
2015	0	0	0	0	0	0	0	0 0			
2016	0	0	0	0	0	0	0	0 0			
2017	0	0	0	0	0	0	0	0 0			
2018	0	0	0	0	0	0	0	0 0			
PD	0	0	0	0	0	0	0	0 0			
Fund Totals:	\$0	(\$4,298)	\$0	\$0	\$4,178	\$856	\$736	\$679 \$57			

ınding So	ource: FY201	2 GARVEE		Local Match: 100.00% Funding Allocation: 100 % Road							
Cost Year	Preliminary Engineering	Preliminary Engineering Consulting	Right- of-Way	Utilities	Construction Engineering	Construction	Total	Federal Share	Local Share		
2014	0	2,730	0	0	0	25,839	28,569	0	28,569		
2015	0	0	0	0	0	0	0	0	0		
2016	0	0	0	0	0	0	0	0	0		
2017	0	0	0	0	0	0	0	0	0		
2018	0	0	0	0	0	0	0	0	0		
PD	0	0	0	0	0	0	0	0	0		
Fund Totals:	\$0	\$2,730	\$0	\$0	\$0	\$25,839	\$28,569	\$0	\$28,569		

I-84, Broadway Interchange to Gowen Interchange, Traffic Control

Key #: 13846

Requesting Agency: ITD Project Year: 2014

Total Previous Expenditures: \$0 **Total Programmed Cost:** \$1,723

Total Cost (Previous + Programmed): \$1,723

Project Description: This project was split from the I-84, Broadway Interchange to Gowen

Interchange widening project to safety operations and traffic control.



Funding So	ource: Expans	sion			Local Match: 7.73% Funding Allocation: 100 % Road					
Cost Year	Preliminary Engineering	Preliminary Engineering Consulting	Right- of-Way	Utilities	Construction Engineering	Construction	Total	Federal Share	Local Share	
2014	0	0	0	0	150	204	354	327	27	
2015	0	0	0	0	0	0	0	0	0	
2016	0	0	0	0	0	0	0	0	0	
2017	0	0	0	0	0	0	0	0	0	
2018	0	0	0	0	0	0	0	0	0	
PD	0	0	0	0	0	0	0	0	0	
Fund Totals:	\$0	\$0	\$0	\$0	\$150	\$204	\$354	\$327	\$27	

Funding So	ource: FY201	2 GARVEE		Local Match: 100.00% Funding Allocation: 100 % Road							
Cost Year	Preliminary Engineering	Preliminary Engineering Consulting	Right- of-Way	Utilities	Construction Engineering	Construction	Total	Federal Share	Local Share		
2014	0	0	0	0	0	1,369	1,369	0	1,369		
2015	0	0	0	0	0	0	0	0	0		
2016	0	0	0	0	0	0	0	0	0		
2017	0	0	0	0	0	0	0	0	0		
2018	0	0	0	0	0	0	0	0	0		
PD	0	0	0	0	0	0	0	0	0		
Fund Totals:	\$0	\$0	\$0	\$0	\$0	\$1,369	\$1,369	\$0	\$1,369		

I-84, Cole Road to Orchard Road Widening

Key #: 09819

Requesting Agency: ITD Project Year: 2014

Total Previous Expenditures: Total Programmed Cost: (\$2)

Total Cost (Previous + Programmed):

Project Description: Resurface one (1) mile of existing lanes on I-84 with "crack and seat"

overlay. Add third lane in each direction.



unding So	ource: Expans	sion			Local Match: 7.34% Funding Allocation: 100 % Road						
Cost Year	Preliminary Engineering	Preliminary Engineering Consulting	Right- of-Way	Utilities	Construction Engineering	Construction	Total	Federal Share	Local Share		
2014	0	0	0	0	7	118	125	116	9		
2015	0	0	0	0	0	0	0	0	0		
2016	0	0	0	0	0	0	0	0	0		
2017	0	0	0	0	0	0	0	0	0		
2018	0	0	0	0	0	0	0	0	0		
PD	0	0	0	0	0	0	0	0	0		
Fund Totals:	\$0	\$0	\$0	\$0	\$7	\$118	\$125	\$116	\$9		

Funding So	ource: FY200	6/2007 GAR	VEE		Local Match: 100.00% Funding Allocation: 100 % Road						
Cost Year	Preliminary Engineering	Preliminary Engineering Consulting	Right- of-Way	Utilities	Construction Engineering	Construction	Total	Federal Share	Local Share		
2014	0	0	0	0	-4	0	-4	0	-4		
2015	0	0	0	0	0	0	0	0	0		
2016	0	0	0	0	0	0	0	0	0		
2017	0	0	0	0	0	0	0	0	0		
2018	0	0	0	0	0	0	0	0	0		
PD	0	0	0	0	0	0	0	0	0		
Fund Totals:	\$0	\$0	\$0	\$0	(\$4)	\$0	(\$4)	\$0	(\$4)		

ınding So	ource: FY200	9 GARVEE			Local Match	: 100.00% Fun	ding Allocat	ion: 100 % Road	k
Cost Year	Preliminary Engineering	Preliminary Engineering Consulting	Right- of-Way	Utilities	Construction Engineering	Construction	Total	Federal Share	Local Share
2014	0	0	0	0	-5	-118	-123	0	-123
2015	0	0	0	0	0	0	0	0	0
2016	0	0	0	0	0	0	0	0	0
2017	0	0	0	0	0	0	0	0	0
2018	0	0	0	0	0	0	0	0	0
PD	0	0	0	0	0	0	0	0	0
Fund Totals:	\$0	\$0	\$0	\$0	(\$5)	(\$118)	(\$123)	\$0	(\$123)

I-84, Garrity Interchange

Key # : 10915

Requesting Agency: ITD Project Year: 2014

Total Previous Expenditures: Total Programmed Cost: \$30

Total Cost (Previous + Programmed):

Project Description: Widen mainline bridges to carry three (3) lanes each direction.



Funding So	ource: FY201	O GARVEE			Local Match	: 100.00% Fun	ding Alloca	tion:	
Cost Year	Preliminary Engineering	Preliminary Engineering Consulting	Right- of-Way	Utilities	Construction Engineering	Construction	Total	Federal Share	Local Share
2014	0	0	0	0	0	30	30	0	30
2015	0	0	0	0	0	0	0	0	0
2016	0	0	0	0	0	0	0	0	0
2017	0	0	0	0	0	0	0	0	0
2018	0	0	0	0	0	0	0	0	0
PD	0	0	0	0	0	0	0	0	0
Fund Totals:	\$0	\$0	\$0	\$0	\$0	\$30	\$30	\$0	\$30

I-84, Garrity Interchange to Franklin Interchange

Key #: 10916

Requesting Agency: ITD Project Year: 2014

Total Previous Expenditures: Total Programmed Cost: (\$329) Total Cost (Previous + Programmed):

Project Description: Widen to three (3) lanes in each direction. Includes replacement of the 11th

Avenue overpass.



unding So	ource: Expans	sion			Local Match	: 7.34% Fun	ding Alloc	ation:	
Cost Year	Preliminary Engineering	Preliminary Engineering Consulting	Right- of-Way	Utilities	Construction Engineering	Construction	Total	Federal Local Share Share	
2014	0	0	-20	0	0	0	-20	-19 -1	
2015	0	0	0	0	0	0	0	0 0	
2016	0	0	0	0	0	0	0	0 0	
2017	0	0	0	0	0	0	0	0 0	
2018	0	0	0	0	0	0	0	0 0	
PD	0	0	0	0	0	0	0	0 0	
Fund Totals:	\$0	\$0	(\$20)	\$0	\$0	\$0	(\$20)	(\$19) (\$1)	

Funding So	ource: FY2008	B GARVEE			Local Match	: 100.00% Fun	ding Alloca	tion:	
Cost Year	Preliminary Engineering	Preliminary Engineering Consulting	Right- of-Way	Utilities	Construction Engineering	Construction	Total	Federal Share	Local Share
2014	0	0	-1	0	0	0	-1	0	-1
2015	0	0	0	0	0	0	0	0	0
2016	0	0	0	0	0	0	0	0	0
2017	0	0	0	0	0	0	0	0	0
2018	0	0	0	0	0	0	0	0	0
PD	0	0	0	0	0	0	0	0	0
Fund Totals:	\$0	\$0	(\$1)	\$0	\$0	\$0	(\$1)	\$0	(\$1)

unding So	ource: FY200	9 GARVEE			Local Match	: 100.00% Fun	ding Allocat	ion:	
Cost Year	Preliminary Engineering	Preliminary Engineering Consulting	Right- of-Way	Utilities	Construction Engineering	Construction	Total	Federal Share	Local Share
2014	0	0	-1	0	0	0	-1	0	-1
2015	0	0	0	0	0	0	0	0	0
2016	0	0	0	0	0	0	0	0	0
2017	0	0	0	0	0	0	0	0	0
2018	0	0	0	0	0	0	0	0	0
PD	0	0	0	0	0	0	0	0	0
Fund Totals:	\$0	\$0	(\$1)	\$0	\$0	\$0	(\$1)	\$0	(\$1)

Funding So	ource: FY201	O GARVEE			Local Match	: 100.00% Fun	ding Allocat	ion:	
Cost Year	Preliminary Engineering	Preliminary Engineering Consulting	Right- of-Way	Utilities	Construction Engineering	Construction	Total	Federal Share	Local Share
2014	0	0	0	-26	-57	-226	-309	0	-309
2015	0	0	0	0	0	0	0	0	0
2016	0	0	0	0	0	0	0	0	0
2017	0	0	0	0	0	0	0	0	0
2018	0	0	0	0	0	0	0	0	0
PD	0	0	0	0	0	0	0	0	0
Fund Totals:	\$0	\$0	\$0	(\$26)	(\$57)	(\$226)	(\$309)	\$0	(\$309)

Funding So	ource: Non-Pa	articipating		Local Match: 100.00% Funding Allocation:							
Cost Year	Preliminary Engineering	Preliminary Engineering Consulting	Right- of-Way	Utilities	Construction Engineering	Construction	Total	Federal Share	Local Share		
2014	0	0	0	0	0	2	2	0	2		
2015	0	0	0	0	0	0	0	0	0		
2016	0	0	0	0	0	0	0	0	0		
2017	0	0	0	0	0	0	0	0	0		
2018	0	0	0	0	0	0	0	0	0		
PD	0	0	0	0	0	0	0	0	0		
Fund Totals:	\$0	\$0	\$0	\$0	\$0	\$2	\$2	\$0	\$2		

I-84, Garrity Interchange to Meridian Interchange, Storm Water Ponds (10

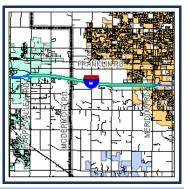
Key # : 11902

Requesting Agency: ITD Project Year: 2014

Total Previous Expenditures:
Total Programmed Cost: (\$269)
Total Cost (Previous + Programmed):

Project Description: Project split out from main construction project to build storm water

retention ponds.



Funding So	ource: Expans	sion			Local Match	: 7.34% Fur	nding Alloca	ation:	
Cost Year	Preliminary Engineering	Preliminary Engineering Consulting	Right- of-Way	Utilities	Construction Engineering	Construction	Total	Federal Loc Share Sha	
2014	0	0	-138	0	0	0	-138	-128 -1	0
2015	0	0	0	0	0	0	0	0 0	
2016	0	0	0	0	0	0	0	0 0	
2017	0	0	0	0	0	0	0	0 0	
2018	0	0	0	0	0	0	0	0 0	
PD	0	0	0	0	0	0	0	0 0	
Fund Totals:	\$0	\$0	(\$138)	\$0	\$0	\$0	(\$138)	(\$128) (\$1	0)

Funding So	ource: FY200	8 GARVEE			Local Match	: 100.00% Fun	ding Alloca	ntion:	
Cost Year	Preliminary Engineering	Preliminary Engineering Consulting	Right- of-Way	Utilities	Construction Engineering	Construction	Total	Federal Share	Local Share
2014	0	0	-1	-8	-17	-105	-131	0	-131
2015	0	0	0	0	0	0	0	0	0
2016	0	0	0	0	0	0	0	0	0
2017	0	0	0	0	0	0	0	0	0
2018	0	0	0	0	0	0	0	0	0
PD	0	0	0	0	0	0	0	0	0
Fund Totals:	\$0	\$0	(\$1)	(\$8)	(\$17)	(\$105)	(\$131)	\$0	(\$131)

I-84, Garrity Road Eastbound On-Ramp, Nampa

Key #: 13934

Requesting Agency: ITD Project Year: 2016

Total Previous Expenditures: \$0
Total Programmed Cost: \$764

Total Cost (Previous + Programmed): \$764

Project Description: Project will provide minor widening and re-striping to enable two on-ramp

lanes to I-84 from northbound Garrity Road in Nampa.



Funding So	ource: Restor	ation			Local Match: 7.73% Funding Allocation: 100 % Road					
Cost Year	Preliminary Engineering	Preliminary Engineering Consulting	Right- of-Way	Utilities	Construction Engineering	Construction	Total	Federal Share	Local Share	
2014	25	196	0	0	0	0	221	204	17	
2015	0	0	0	0	0	0	0	0	0	
2016	0	0	0	0	50	493	543	501	42	
2017	0	0	0	0	0	0	0	0	0	
2018	0	0	0	0	0	0	0	0	0	
PD	0	0	0	0	0	0	0	0	0	
Fund Totals:	\$25	\$196	\$0	\$0	\$50	\$493	\$764	\$705	\$59	

I-84, Garrity Road Interchange to Ten Mile Road, Reconstruction

Key #: 11489

Requesting Agency: ITD Project Year: 2014

Total Previous Expenditures: Total Programmed Cost: (\$52) Total Cost (Previous + Programmed):

Project Description: Ten Mile Road phase of the widening project on I-84 between Garrity

Interchange and Meridian Interchange.



Funding So	ource: FY200	8 GARVEE			Local Match	: 100.00% Fun	ding Alloca	ition:	
Cost Year	Preliminary Engineering	Preliminary Engineering Consulting	Right- of-Way	Utilities	Construction Engineering	Construction	Total	Federal Share	Local Share
2014	0	0	0	-2	-42	-29	-73	0	-73
2015	0	0	0	0	0	0	0	0	0
2016	0	0	0	0	0	0	0	0	0
2017	0	0	0	0	0	0	0	0	0
2018	0	0	0	0	0	0	0	0	0
PD	0	0	0	0	0	0	0	0	0
Fund Totals:	\$0	\$0	\$0	(\$2)	(\$42)	(\$29)	(\$73)	\$0	(\$73)

Funding So	ource: FY201	1 GARVEE		Local Match: 100.00% Funding Allocation:							
Cost Year	Preliminary Engineering	Preliminary Engineering Consulting	Right- of-Way	Utilities	Construction Engineering	Construction	Total	Federal Share	Local Share		
2014	0	0	0	0	0	29	29	0	29		
2015	0	0	0	0	0	0	0	0	0		
2016	0	0	0	0	0	0	0	0	0		
2017	0	0	0	0	0	0	0	0	0		
2018	0	0	0	0	0	0	0	0	0		
PD	0	0	0	0	0	0	0	0	0		
Fund Totals:	\$0	\$0	\$0	\$0	\$0	\$29	\$29	\$0	\$29		

unding So	ource: Non-Pa	articipating			Local Match	: 100.00% Fun	ding Allocat	ion:	
Cost Year	Preliminary Engineering	Preliminary Engineering Consulting	Right- of-Way	Utilities	Construction Engineering	Construction	Total	Federal Share	Local Share
2014	0	0	0	0	0	-8	-8	0	-8
2015	0	0	0	0	0	0	0	0	0
2016	0	0	0	0	0	0	0	0	0
2017	0	0	0	0	0	0	0	0	0
2018	0	0	0	0	0	0	0	0	0
PD	0	0	0	0	0	0	0	0	0
Fund Totals:	\$0	\$0	\$0	\$0	\$0	(\$8)	(\$8)	\$0	(\$8)

I-84, Gowen Road Interchange, Boise

Key #: 09822

Requesting Agency: ITD Project Year: 2014

Total Previous Expenditures: \$8,324 **Total Programmed Cost:** \$31,473

Total Cost (Previous + Programmed): \$39,797

Project Description: Redesign and rebuild interchange. Project includes widening I-84 from

Broadway Interchange to the Gowen Interchange.



Funding So	ource: Expans	sion			Local Match: 7.73% Funding Allocation: 100 % Road					
Cost Year	Preliminary Engineering	Preliminary Engineering Consulting	Right- of-Way	Utilities	Construction Engineering	Construction	Total	Federal Share	Local Share	
2014	0	-5,828	0	0	4,127	5,980	4,279	3,948	331	
2015	0	0	0	0	0	0	0	0	0	
2016	0	0	0	0	0	0	0	0	0	
2017	0	0	0	0	0	0	0	0	0	
2018	0	0	0	0	0	0	0	0	0	
PD	0	0	0	0	0	0	0	0	0	
Fund Totals:	\$0	(\$5,828)	\$0	\$0	\$4,127	\$5,980	\$4,279	\$3,948	\$331	

Funding So	ource: FY201	1 GARVEE		Local Match: 100.00% Funding Allocation: 100 % Road							
Cost Year	Preliminary Engineering	Preliminary Engineering Consulting	Right- of-Way	Utilities	Construction Engineering	Construction	Total	Federal Share	Local Share		
2014	0	0	0	0	0	2,600	2,600	0	2,600		
2015	0	0	0	0	0	0	0	0	0		
2016	0	0	0	0	0	0	0	0	0		
2017	0	0	0	0	0	0	0	0	0		
2018	0	0	0	0	0	0	0	0	0		
PD	0	0	0	0	0	0	0	0	0		
Fund Totals:	\$0	\$0	\$0	\$0	\$0	\$2,600	\$2,600	\$0	\$2,600		

ınding So	ource: FY201	2 GARVEE			Local Match	: 100.00% Fun	ding Allocati	on: 100 % Road	t
Cost Year	Preliminary Engineering	Preliminary Engineering Consulting	Right- of-Way	Utilities	Construction Engineering	Construction	Total	Federal Share	Local Share
2014	0	1,400	0	0	0	23,099	24,499	0	24,499
2015	0	0	0	0	0	0	0	0	0
2016	0	0	0	0	0	0	0	0	0
2017	0	0	0	0	0	0	0	0	0
2018	0	0	0	0	0	0	0	0	0
PD	0	0	0	0	0	0	0	0	0
Fund Totals:	\$0	\$1,400	\$0	\$0	\$0	\$23,099	\$24,499	\$0	\$24,499

Funding So	ource: Non-Pa	articipating		Local Match: 100.00% Funding Allocation: 100 % Road								
Cost Year	Preliminary Engineering	Preliminary Engineering Consulting	Right- of-Way	Utilities	Construction Engineering	Construction	Total	Federal Share	Local Share			
2014	0	0	0	0	0	95	95	0	95			
2015	0	0	0	0	0	0	0	0	0			
2016	0	0	0	0	0	0	0	0	0			
2017	0	0	0	0	0	0	0	0	0			
2018	0	0	0	0	0	0	0	0	0			
PD	0	0	0	0	0	0	0	0	0			
Fund Totals:	\$0	\$0	\$0	\$0	\$0	\$95	\$95	\$0	\$95			

I-84, Meridian Interchange to Five Mile Road

Key #: 13057

Requesting Agency: ITD Project Year: 2014

Total Previous Expenditures: \$200 Total Programmed Cost: \$27,882

Total Cost (Previous + Programmed): \$28,082

Project Description: Realign and rebuild I-84 from the Meridian Interchange to Five Mile Road.

Project includes adding a water retention pond for Wye Interchange runoff.



Funding So	ource: Restor	ation			Local Match: 7.73% Funding Allocation: 75 % Road 25 % Alter						
Cost Year	Preliminary Engineering	Preliminary Engineering Consulting	Right- of-Way	Utilities	Construction Engineering	Construction	Total	Federal Share	Local Share		
2014	-70	10	0	0	2,076	25,866	27,882	25,727	2,155		
2015	0	0	0	0	0	0	0	0	0		
2016	0	0	0	0	0	0	0	0	0		
2017	0	0	0	0	0	0	0	0	0		
2018	0	0	0	0	0	0	0	0	0		
PD	0	0	0	0	0	0	0	0	0		
Fund Totals:	(\$70)	\$10	\$0	\$0	\$2,076	\$25,866	\$27,882	\$25,727	\$2,155		

I-84, Meridian Road Interchange, Meridian

Key #: 10939

Requesting Agency: ITD Project Year: 2014

Total Previous Expenditures: \$7,830 **Total Programmed Cost:** \$33,285

Total Cost (Previous + Programmed): \$41,115 Project Description: Redesign and rebuild interchange.



Funding So	ource: Expans	sion			Local Match: 7.73% Funding Allocation: 100 % Road						
Cost Year	Preliminary Engineering	Preliminary Engineering Consulting	Right- of-Way	Utilities	Construction Engineering	Construction	Total	Federal Share	Local Share		
2014	0	-4,012	-2,014	400	4,377	4,586	3,337	3,079	258		
2015	0	0	0	0	0	0	0	0	0		
2016	0	0	0	0	0	0	0	0	0		
2017	0	0	0	0	0	0	0	0	0		
2018	0	0	0	0	0	0	0	0	0		
PD	0	0	0	0	0	0	0	0	0		
Fund Totals:	\$0	(\$4,012)	(\$2,014)	\$400	\$4,377	\$4,586	\$3,337	\$3,079	\$258		

Funding So	ource: FY200	8 GARVEE		Local Match: 100.00% Funding Allocation: 100 % Road								
Cost Year	Preliminary Engineering	Preliminary Engineering Consulting	Right- of-Way	Utilities	Construction Engineering	Construction	Total	Federal Share	Local Share			
2014	0	18	0	0	0	0	18	0	18			
2015	0	0	0	0	0	0	0	0	0			
2016	0	0	0	0	0	0	0	0	0			
2017	0	0	0	0	0	0	0	0	0			
2018	0	0	0	0	0	0	0	0	0			
PD	0	0	0	0	0	0	0	0	0			
Fund Totals:	\$0	\$18	\$0	\$0	\$0	\$0	\$18	\$0	\$18			

Funding So	ource: FY201	2 GARVEE		Local Match: 100.00% Funding Allocation: 100 % Road							
Cost Year	Preliminary Engineering	Preliminary Engineering Consulting	Right- of-Way	Utilities	Construction Engineering	Construction	Total	Federal Share	Local Share		
2014	0	3,662	1,405	0	0	24,718	29,785	0	29,785		
2015	0	0	0	0	0	0	0	0	0		
2016	0	0	0	0	0	0	0	0	0		
2017	0	0	0	0	0	0	0	0	0		
2018	0	0	0	0	0	0	0	0	0		
PD	0	0	0	0	0	0	0	0	0		
Fund Totals:	\$0	\$3,662	\$1,405	\$0	\$0	\$24,718	\$29,785	\$0	\$29,785		

Funding So	ource: Non-Pa	articipating		Local Match: 100.00% Funding Allocation: 100 % Road							
Cost Year	Preliminary Engineering	Preliminary Engineering Consulting	Right- of-Way	Utilities	Construction Engineering	Construction	Total	Federal Share	Local Share		
2014	0	0	0	0	0	145	145	0	145		
2015	0	0	0	0	0	0	0	0	0		
2016	0	0	0	0	0	0	0	0	0		
2017	0	0	0	0	0	0	0	0	0		
2018	0	0	0	0	0	0	0	0	0		
PD	0	0	0	0	0	0	0	0	0		
Fund Totals:	\$0	\$0	\$0	\$0	\$0	\$145	\$145	\$0	\$145		

I-84, Orchard Interchange

Key #: 09817

Requesting Agency: ITD Project Year: 2014

Total Previous Expenditures:
Total Programmed Cost: \$100
Total Cost (Previous + Programmed):

Project Description: Reconstruct interchange to accommodate future widening of I-84.



Funding So	ource: Non-Pa	articipating			Local Match	: 100.00% Fun	ding Alloca	tion: 100 % Road	
Cost Year	Preliminary Engineering	Preliminary Engineering Consulting	Right- of-Way	Utilities	Construction Engineering	Construction	Total	Federal Share	Local Share
2014	0	0	0	0	0	100	100	0	100
2015	0	0	0	0	0	0	0	0	0
2016	0	0	0	0	0	0	0	0	0
2017	0	0	0	0	0	0	0	0	0
2018	0	0	0	0	0	0	0	0	0
PD	0	0	0	0	0	0	0	0	0
Fund Totals:	\$0	\$0	\$0	\$0	\$0	\$100	\$100	\$0	\$100

I-84, Orchard Street to Vista Avenue Widening

Key #: 09820

Requesting Agency: ITD Project Year: 2014

Total Previous Expenditures: Total Programmed Cost: (\$3)

Total Cost (Previous + Programmed):

Project Description: Resurface 1.5 miles of existing lanes on I-84 with "crack and seat" overlay.

Add third lane in each direction.



Funding So	ource: Expans	sion			Local Match: 7.34% Funding Allocation: 100 % Road						
Cost Year	Preliminary Engineering	Preliminary Engineering Consulting	Right- of-Way	Utilities	Construction Engineering	Construction	Total	Federal Share	Local Share		
2014	0	0	0	0	9	227	236	219	17		
2015	0	0	0	0	0	0	0	0	0		
2016	0	0	0	0	0	0	0	0	0		
2017	0	0	0	0	0	0	0	0	0		
2018	0	0	0	0	0	0	0	0	0		
PD	0	0	0	0	0	0	0	0	0		
Fund Totals:	\$0	\$0	\$0	\$0	\$9	\$227	\$236	\$219	\$17		

Funding So	ource: FY200	8 GARVEE		Local Match: 100.00% Funding Allocation: 100 % Road							
Cost Year	Preliminary Engineering	Preliminary Engineering Consulting	Right- of-Way	Utilities	Construction Engineering	Construction	Total	Federal Share	Local Share		
2014	0	-3	0	0	0	0	-3	0	-3		
2015	0	0	0	0	0	0	0	0	0		
2016	0	0	0	0	0	0	0	0	0		
2017	0	0	0	0	0	0	0	0	0		
2018	0	0	0	0	0	0	0	0	0		
PD	0	0	0	0	0	0	0	0	0		
Fund Totals:	\$0	(\$3)	\$0	\$0	\$0	\$0	(\$3)	\$0	(\$3)		

ınding So	ource: FY200	9 GARVEE			Local Match	: 100.00% Fun	ding Allocat	ion: 100 % Road	k
Cost Year	Preliminary Engineering	Preliminary Engineering Consulting	Right- of-Way	Utilities	Construction Engineering	Construction	Total	Federal Share	Local Share
2014	0	0	0	0	-9	-227	-236	0	-236
2015	0	0	0	0	0	0	0	0	0
2016	0	0	0	0	0	0	0	0	0
2017	0	0	0	0	0	0	0	0	0
2018	0	0	0	0	0	0	0	0	0
PD	0	0	0	0	0	0	0	0	0
Fund Totals:	\$0	\$0	\$0	\$0	(\$9)	(\$227)	(\$236)	\$0	(\$236)

I-84, Orchard Street to Vista Avenue Widening

Key #: 09820

Requesting Agency: ITD Project Year: 2014

Total Previous Expenditures: Total Programmed Cost: (\$3)

Total Cost (Previous + Programmed):

Project Description: Resurface 1.5 miles of existing lanes on I-84 with "crack and seat" overlay.

Add third lane in each direction.



Funding So	ource: Expans	sion			Local Match	ation:			
Cost Year	Preliminary Engineering	Preliminary Engineering Consulting	Right- of-Way	Utilities	Construction Engineering	Construction	Total	Federal Share	Local Share
2014	0	0	0	0	9	227	236	219	17
2015	0	0	0	0	0	0	0	0	0
2016	0	0	0	0	0	0	0	0	0
2017	0	0	0	0	0	0	0	0	0
2018	0	0	0	0	0	0	0	0	0
PD	0	0	0	0	0	0	0	0	0
Fund Totals:	\$0	\$0	\$0	\$0	\$9	\$227	\$236	\$219	\$17

Funding So	ource: FY200	8 GARVEE			Local Match	: 100.00% Fun	ding Alloca	ition:	
Cost Year	Preliminary Engineering	Preliminary Engineering Consulting	Right- of-Way	Utilities	Construction Engineering	Construction	Total	Federal Share	Local Share
2014	0	-3	0	0	0	0	-3	0	-3
2015	0	0	0	0	0	0	0	0	0
2016	0	0	0	0	0	0	0	0	0
2017	0	0	0	0	0	0	0	0	0
2018	0	0	0	0	0	0	0	0	0
PD	0	0	0	0	0	0	0	0	0
Fund Totals:	\$0	(\$3)	\$0	\$0	\$0	\$0	(\$3)	\$0	(\$3)

unding So	ource: FY200	9 GARVEE			Local Match	: Fui			
Cost Year	Preliminary Engineering	Preliminary Engineering Consulting	Right- of-Way	Utilities	Construction Engineering	Construction	Total	Federal Share	Local Share
2014	0	0	0	0	-9	-236	-245		
2015	0	0	0	0	0	0	0		
2016	0	0	0	0	0	0	0		
2017	0	0	0	0	0	0	0		
2018	0	0	0	0	0	0	0		
PD	0	0	0	0	0	0	0		
Fund Totals:	\$0	\$0	\$0	\$0	(\$9)	(\$236)	(\$245)		

I-84, Pavement Striping - FY2015

Key #: 12343

Requesting Agency: ITD Project Year: 2015

Total Previous Expenditures: \$0
Total Programmed Cost: \$341

Total Cost (Previous + Programmed): \$341

Project Description: Restripe I-84 corridor. Total cost \$341,000 (59% in Ada County and 41% in

Elmore County).



Funding So	ource: Traffic	Operations			Local Match	: 0.00% Fun	ding Alloca	ation: 100 % Road	
Cost Year	Preliminary Engineering	Preliminary Engineering Consulting	Right- of-Way	Utilities	Construction Engineering	Construction	Total	Federal Share	Local Share
2014	10	0	0	0	0	0	10	10	0
2015	0	0	0	0	37	294	331	331	0
2016	0	0	0	0	0	0	0	0	0
2017	0	0	0	0	0	0	0	0	0
2018	0	0	0	0	0	0	0	0	0
PD	0	0	0	0	0	0	0	0	0
Fund Totals:	\$10	\$0	\$0	\$0	\$37	\$294	\$341	\$341	\$0

I-84, Pavement Striping – FY2019

Key # : 18818

Requesting Agency: ITD Project Year: 2019

Total Previous Expenditures: \$0
Total Programmed Cost: \$360

Total Cost (Previous + Programmed): \$360 Project Description: Restripe I-84 corridor.



Funding So	urce: Restor	ation			Local Match	: 0.00% Fun	ding Alloca	tion:	
Cost Year	Preliminary Engineering	Preliminary Engineering Consulting	Right- of-Way	Utilities	Construction Engineering	Construction	Total	Federal Share	Local Share
2014	0	0	0	0	0	0	0	0	0
2015	15	0	0	0	0	0	15	15	0
2016	0	0	0	0	0	0	0	0	0
2017	0	0	0	0	0	0	0	0	0
2018	0	0	0	0	0	0	0	0	0
PD	0	0	0	0	15	330	345	345	0
Fund Totals:	\$15	\$0	\$0	\$0	\$15	\$330	\$360	\$360	\$0

I-84, Sand Hollow Interchange, Canyon County

Key # : 19047

Requesting Agency: ITD Project Year: 2018

Total Previous Expenditures: \$0
Total Programmed Cost: \$8,700

Total Cost (Previous + Programmed): \$8,700

Project Description: Replace the bridge at I-84 and Sand Hollow in Canyon County. (66% Canyon

County and 34% Payette County)



Funding So	ource: Bridge				Local Match: 7.34% Funding Allocation: 100 % Road					
Cost Year	Preliminary Engineering	Preliminary Engineering Consulting	Right- of-Way	Utilities	Construction Engineering	Construction	Total	Federal Share	Local Share	
2014	0	0	0	0	0	0	0	0	0	
2015	200	100	0	0	0	0	300	278	22	
2016	50	50	0	0	0	0	100	93	7	
2017	20	0	0	0	0	0	20	19	1	
2018	0	0	0	0	1,080	7,200	8,280	7,672	608	
PD	0	0	0	0	0	0	0	0	0	
Fund Totals:	\$270	\$150	\$0	\$0	\$1,080	\$7,200	\$8,700	\$8,061	\$639	

I-84, Sign Structures at US 20/26 and I-84B/Centennial Way, Caldwell

Key #: 18830

Requesting Agency: ITD Project Year: PD

Total Previous Expenditures: \$0
Total Programmed Cost: \$1,093

Total Cost (Previous + Programmed): \$1,093

Project Description: Replace signage at the I-84 interchanges at US 20/26 and I-84B/Centennial

Way in Caldwell to improve safety.



Funding So	ource: Restor	ation			Local Match: 7.34% Funding Allocation: 100 % Road						
Cost Year	Preliminary Engineering	Preliminary Engineering Consulting	Right- of-Way	Utilities	Construction Engineering	Construction	Total	Federal Share	Local Share		
2014	0	0	0	0	0	0	0	0	0		
2015	9	20	0	0	0	0	29	27	2		
2016	0	0	0	0	0	0	0	0	0		
2017	0	0	0	0	0	0	0	0	0		
2018	0	0	0	0	0	0	0	0	0		
PD	0	0	0	0	139	925	1,064	986	78		
Fund Totals:	\$9	\$20	\$0	\$0	\$139	\$925	\$1,093	\$1,013	\$80		

I-84, Ten Mile Creek Bridge to Meridian Interchange

Key #: 13845

Requesting Agency: ITD Project Year: 2014

Total Previous Expenditures: \$0
Total Programmed Cost: \$1,390

Total Cost (Previous + Programmed): \$1,390

Project Description: This project was split out of the Meridian Interchange rebuild project to

widen the Ten Mile Creek structures under Meridian Road and I-84 during the fall/winter months to reduce possible delays on Meridian Road Interchange

construction.



Funding So	ource: FY200	8 GARVEE		Local Match: 100.00% Funding Allocation: 100 % Road							
Cost Year	Preliminary Engineering	Preliminary Engineering Consulting	Right- of-Way	Utilities	Construction Engineering	Construction	Total	Federal Share	Local Share		
2014	0	0	0	0	81	0	81	0	81		
2015	0	0	0	0	0	0	0	0	0		
2016	0	0	0	0	0	0	0	0	0		
2017	0	0	0	0	0	0	0	0	0		
2018	0	0	0	0	0	0	0	0	0		
PD	0	0	0	0	0	0	0	0	0		
Fund Totals:	\$0	\$0	\$0	\$0	\$81	\$0	\$81	\$0	\$81		

Funding So	ource: FY201	2 GARVEE		Local Match: 100.00% Funding Allocation: 100 % Road							
Cost Year	Preliminary Engineering	Preliminary Engineering Consulting	Right- of-Way	Utilities	Construction Engineering	Construction	Total	Federal Share	Local Share		
2014	0	0	0	49	100	1,160	1,309	0	1,309		
2015	0	0	0	0	0	0	0	0	0		
2016	0	0	0	0	0	0	0	0	0		
2017	0	0	0	0	0	0	0	0	0		
2018	0	0	0	0	0	0	0	0	0		
PD	0	0	0	0	0	0	0	0	0		
Fund Totals:	\$0	\$0	\$0	\$49	\$100	\$1,160	\$1,309	\$0	\$1,309		

I-84, Ten Mile Interchange

Key #: 09815

Requesting Agency: ITD Project Year: 2014

Total Previous Expenditures:
Total Programmed Cost: (\$210)
Total Cost (Previous + Programmed):

Project Description: Construct new I-84 interchange at Ten Mile Road. Widen Ten Mile Road from

Overland Road to Franklin Road.



unding So	ource: Expans	sion			Local Match: 7.34% Funding Allocation: 100 % Road						
Cost Year	Preliminary Engineering	Preliminary Engineering Consulting	Right- of-Way	Utilities	Construction Engineering	Construction	Total	Federal Local Share Share			
2014	0	0	-210	0	0	0	-210	-195 -15			
2015	0	0	0	0	0	0	0	0 0			
2016	0	0	0	0	0	0	0	0 0			
2017	0	0	0	0	0	0	0	0 0			
2018	0	0	0	0	0	0	0	0 0			
PD	0	0	0	0	0	0	0	0 0			
Fund Totals:	\$0	\$0	(\$210)	\$0	\$0	\$0	(\$210)	(\$195) (\$15)			

I-84, Various Ramp Improvements

Key #: 13936

Requesting Agency: ITD Project Year: 2016


Total Previous Expenditures: \$0
Total Programmed Cost: \$1,142

Total Cost (Previous + Programmed): \$1,142

Project Description: Provides for pavements rehabilitation on various ramps on I-84. Total project

cost = \$1,142,000 (27% Ada County, 19% Canyon County, 40% Elmore

County, 14% Payette County).



Funding So	ource: Restor	ation			Local Match	: 0.00% Fun	ding Allo	cation: 100 % Road	
Cost Year	Preliminary Engineering	Preliminary Engineering Consulting	Right- of-Way	Utilities	Construction Engineering	Construction	Total		Local Share
2014	75	0	0	0	0	0	75	75	0
2015	0	0	0	0	0	0	0	0	0
2016	0	0	0	0	97	970	1,067	1,067	0
2017	0	0	0	0	0	0	0	0	0
2018	0	0	0	0	0	0	0	0	0
PD	0	0	0	0	0	0	0	0	0
Fund Totals:	\$75	\$0	\$0	\$0	\$97	\$970	\$1,142	\$1,142	\$0

I-84, Vista Avenue to Broadway Avenue Widening

Key #: 09823

Requesting Agency: ITD Project Year: 2014

Total Previous Expenditures: Total Programmed Cost: (\$7)

Total Cost (Previous + Programmed):

Project Description: Resurface one (1) mile of existing lanes on I-84 with "crack and seat"

overlay. Widen the same section to three (3) lanes in each direction.



unding So	ource: Expans	sion			Local Match: 7.34% Funding Allocation: 100 % Road						
Cost Year	Preliminary Engineering	Preliminary Engineering Consulting	Right- of-Way	Utilities	Construction Engineering	Construction	Total	Federal Share	Local Share		
2014	0	0	0	0	0	0	0	0	0		
2015	0	0	0	0	0	0	0	0	0		
2016	0	0	0	0	0	0	0	0	0		
2017	0	0	0	0	0	0	0	0	0		
2018	0	0	0	0	0	0	0	0	0		
PD	0	0	0	0	26	5	31	29	2		
Fund Totals:	\$0	\$0	\$0	\$0	\$26	\$5	\$31	\$29	\$2		

Funding So	ource: FY200	6/2007 GAR	VEE		Local Match: 100.00% Funding Allocation: 100 % Road						
Cost Year	Preliminary Engineering	Preliminary Engineering Consulting	Right- of-Way	Utilities	Construction Engineering	Construction	Total	Federal Share	Local Share		
2014	0	0	0	0	-13	0	-13	0	-13		
2015	0	0	0	0	0	0	0	0	0		
2016	0	0	0	0	0	0	0	0	0		
2017	0	0	0	0	0	0	0	0	0		
2018	0	0	0	0	0	0	0	0	0		
PD	0	0	0	0	0	0	0	0	0		
Fund Totals:	\$0	\$0	\$0	\$0	(\$13)	\$0	(\$13)	\$0	(\$13)		

unding So	ource: FY200	9 GARVEE			Local Match	: 100.00% Fun	ding Allocat	ion: 100 % Road	l
Cost Year	Preliminary Engineering	Preliminary Engineering Consulting	Right- of-Way	Utilities	Construction Engineering	Construction	Total	Federal Share	Local Share
2014	0	0	0	0	-20	-5	-25	0	-25
2015	0	0	0	0	0	0	0	0	0
2016	0	0	0	0	0	0	0	0	0
2017	0	0	0	0	0	0	0	0	0
2018	0	0	0	0	0	0	0	0	0
PD	0	0	0	0	0	0	0	0	0
Fund Totals:	\$0	\$0	\$0	\$0	(\$20)	(\$5)	(\$25)	\$0	(\$25)

I-84, Vista Interchange

Key #: 09818

Requesting Agency: ITD Project Year: 2014

Total Previous Expenditures:
Total Programmed Cost: (\$77)
Total Cost (Previous + Programmed):

Project Description: Reconstruct interchange to accommodate future widening of I-84.



Funding So	ource: FY200	6/2007 GAR	VEE		Local Match: 100.00% Funding Allocation: 100 % Road						
Cost Year	Preliminary Engineering	Preliminary Engineering Consulting	Right- of-Way	Utilities	Construction Engineering	Construction	Total	Federal Share	Local Share		
2014	-2	0	0	0	0	0	-2	0	-2		
2015	0	0	0	0	0	0	0	0	0		
2016	0	0	0	0	0	0	0	0	0		
2017	0	0	0	0	0	0	0	0	0		
2018	0	0	0	0	0	0	0	0	0		
PD	0	0	0	0	0	0	0	0	0		
Fund Totals:	(\$2)	\$0	\$0	\$0	\$0	\$0	(\$2)	\$0	(\$2)		

unig 30	ource: Non-Pa	articipating			Local Match	i: 100.00% Fu n	ullig Allocati	i on: 100 % Road	J
Cost Year	Preliminary Engineering	Preliminary Engineering Consulting	Right- of-Way	Utilities	Construction Engineering	Construction	Total	Federal Share	Local Share
2014	0	0	0	0	0	-6	-6	0	-6
2015	0	0	0	0	0	0	0	0	0
2016	0	0	0	0	0	0	0	0	0
2017	0	0	0	0	0	0	0	0	0
2018	0	0	0	0	0	0	0	0	0
PD	0	0	0	0	0	0	0	0	0
Fund Totals:	\$0	\$0	\$0	\$0	\$0	(\$6)	(\$6)	\$0	(\$6)

nding So	ource: Non-Pa	articipating ((Local)		Local Match	: 100.00% Fun	ding Allocat	ion: 100 % Road	k
Cost Year	Preliminary Engineering	Preliminary Engineering Consulting	Right- of-Way	Utilities	Construction Engineering	Construction	Total	Federal Share	Local Share
2014	0	0	0	0	0	-69	-69	0	-69
2015	0	0	0	0	0	0	0	0	0
2016	0	0	0	0	0	0	0	0	0
2017	0	0	0	0	0	0	0	0	0
2018	0	0	0	0	0	0	0	0	0
PD	0	0	0	0	0	0	0	0	0
Fund Totals:	\$0	\$0	\$0	\$0	\$0	(\$69)	(\$69)	\$0	(\$69)

I-84B (Nampa/Caldwell Boulevard), Canyon Street to Grant Avenue, Namp

Key #: 13931

Requesting Agency: ITD Project Year: 2017

Total Previous Expenditures: \$0
Total Programmed Cost: \$5,104

Total Cost (Previous + Programmed): \$5,104

Project Description: Project will rehabilitate the pavement on I-84B (Nampa/Caldwell Boulevard)

from Canyon Street to Grant Avenue in Nampa.



Funding So	ource: Restor	ation			Local Match: 0.00% Funding Allocation: 100 % Road						
Cost Year	Preliminary Engineering	Preliminary Engineering Consulting	Right- of-Way	Utilities	Construction Engineering	Construction	Total	Federal Share	Local Share		
2014	322	0	0	0	0	0	322	322	0		
2015	0	0	0	0	0	0	0	0	0		
2016	0	0	0	0	0	0	0	0	0		
2017	0	0	0	0	320	4,462	4,782	4,782	0		
2018	0	0	0	0	0	0	0	0	0		
PD	0	0	0	0	0	0	0	0	0		
Fund Totals:	\$322	\$0	\$0	\$0	\$320	\$4,462	\$5,104	\$5,104	\$0		

I-84B, ADA Ramp Improvements, Nampa

Key #: 13954

Requesting Agency: ITD Project Year: 2015

Total Previous Expenditures: \$0
Total Programmed Cost: \$54

Total Cost (Previous + Programmed): \$54

Project Description: Provides for Americans with Disabilities Act (ADA) ramp improvements at

eight (8) locations in Nampa on I-84B.



unding So	ource: Systen	n Support			Local Match	: 100.00% Fun	ding Alloca	tion: 100 % Alterr	native
Cost Year	Preliminary Engineering	Preliminary Engineering Consulting	Right- of-Way	Utilities	Construction Engineering	Construction	Total	Federal Share	Local Share
2014	0	0	0	0	0	0	0	0	0
2015	0	0	0	0	0	54	54	0	54
2016	0	0	0	0	0	0	0	0	0
2017	0	0	0	0	0	0	0	0	0
2018	0	0	0	0	0	0	0	0	0
PD	0	0	0	0	0	0	0	0	0
Fund Totals:	\$0	\$0	\$0	\$0	\$0	\$54	\$54	\$0	\$54

I-84B, Nampa Library Block, Nampa

Key # : 13933

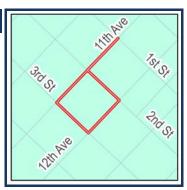
Requesting Agency: ITD Project Year: 2015

Total Previous Expenditures: \$0
Total Programmed Cost: \$485

Total Cost (Previous + Programmed): \$485

Project Description: Project will rehabilitate the pavement and change traffic flow around the

library block (2nd and 3rd Streets) in downtown Nampa.



Funding So	ource: Restor	ation			Local Match: 100.00% Funding Allocation: 100 % Road					
Cost Year	Preliminary Engineering	Preliminary Engineering Consulting	Right- of-Way	Utilities	Construction Engineering	Construction	Total	Federal Share	Local Share	
2014	0	0	0	0	0	0	0	0	0	
2015	0	0	0	0	0	485	485	0	485	
2016	0	0	0	0	0	0	0	0	0	
2017	0	0	0	0	0	0	0	0	0	
2018	0	0	0	0	0	0	0	0	0	
PD	0	0	0	0	0	0	0	0	0	
Fund Totals:	\$0	\$0	\$0	\$0	\$0	\$485	\$485	\$0	\$485	

Intersection Improvements, Canyon Highway District

Key #: 13489

Requesting Agency: Canyon HD

Project Year: 2014

Total Previous Expenditures: \$49
Total Programmed Cost: \$440

Total Cost (Previous + Programmed): \$489

Project Description: Safety Improvements at intersections in Canyon Highway District.

Intersections include: Lake Avenue and Orchard Avenue; Middleton Road and Linden Road; Homedale Road and 10th Avenue; Midway Avenue and

Lonestar Road; Homedale Road and Indiana Avenue.



Funding So	ource: HSIP (Local)			Local Match	: 7.34% Fun	ding Alloca	ation: 75 % Road 2	25 % Alternat
Cost Year	Preliminary Engineering	Preliminary Engineering Consulting	Right- of-Way	Utilities	Construction Engineering	Construction	Total	Federal Share	Local Share
2014	0	24	0	0	60	356	440	408	32
2015	0	0	0	0	0	0	0	0	0
2016	0	0	0	0	0	0	0	0	0
2017	0	0	0	0	0	0	0	0	0
2018	0	0	0	0	0	0	0	0	0
PD	0	0	0	0	0	0	0	0	0
Fund Totals:	\$0	\$24	\$0	\$0	\$60	\$356	\$440	\$408	\$32

Intersection Middleton Road and Flamingo Avenue, Nampa

Key # : 13502

Requesting Agency: City of Nampa

Project Year: 2014

Total Previous Expenditures: \$0
Total Programmed Cost: \$509

Total Cost (Previous + Programmed): \$509

Project Description: Add a traffic signal at the intersection of Middleton Road and Flamingo

Avenue in Nampa.



Funding So	ource: HSIP (Local)			Local Match: 7.34% Funding Allocation: 100 % Road					
Cost Year	Preliminary Engineering	Preliminary Engineering Consulting	Right- of-Way	Utilities	Construction Engineering	Construction	Total	Federal Loca Share Shar		
2014	0	0	0	0	10	499	509	472 37		
2015	0	0	0	0	0	0	0	0 0		
2016	0	0	0	0	0	0	0	0 0		
2017	0	0	0	0	0	0	0	0 0		
2018	0	0	0	0	0	0	0	0 0		
PD	0	0	0	0	0	0	0	0 0		
Fund Totals:	\$0	\$0	\$0	\$0	\$10	\$499	\$509	\$472 \$37		

Intersection of Cemetery Road and SH-44, Middleton

Key #: 09513

Requesting Agency: City of Middleton

Project Year: 2014

Total Previous Expenditures: \$0
Total Programmed Cost: (\$45)

Total Cost (Previous + Programmed): (\$45)

Project Description: Realign and add turn and acceleration lanes for urban 4-lane intersection.



Funding So	ource: STP-U				Local Match	: 7.34% Fun	ding Alloca	ation: 100 % Road
Cost Year	Preliminary Engineering	Preliminary Engineering Consulting	Right- of-Way	Utilities	Construction Engineering	Construction	Total	Federal Local Share Share
2014	0	0	0	0	0	-45	-45	-42 -3
2015	0	0	0	0	0	0	0	0 0
2016	0	0	0	0	0	0	0	0 0
2017	0	0	0	0	0	0	0	0 0
2018	0	0	0	0	0	0	0	0 0
PD	0	0	0	0	0	0	0	0 0
Fund Totals:	\$0	\$0	\$0	\$0	\$0	(\$45)	(\$45)	(\$42) (\$3)

Intersection SH-55 and Midway Road, Nampa

Key #: 13025

Requesting Agency: ITD Project Year: 2016

Total Previous Expenditures: \$30
Total Programmed Cost: \$4,710

Total Cost (Previous + Programmed): \$4,740

Project Description: Add a traffic signal and other operational improvements at the intersection of

SH-55 and Midway Road in Nampa.



Funding So	ource: HSIP				Local Match: 7.34% Funding Allocation: 100 % Road						
Cost Year	Preliminary Engineering	Preliminary Engineering Consulting	Right- of-Way	Utilities	Construction Engineering	Construction	Total	Federal Share	Local Share		
2014	0	100	200	0	0	0	300	278	22		
2015	0	0	0	0	0	0	0	0	0		
2016	0	0	0	0	575	3,835	4,410	4,086	324		
2017	0	0	0	0	0	0	0	0	0		
2018	0	0	0	0	0	0	0	0	0		
PD	0	0	0	0	0	0	0	0	0		
Fund Totals:	\$0	\$100	\$200	\$0	\$575	\$3,835	\$4,710	\$4,364	\$346		

ITS, SH-55 (Eagle Road), Signal Timing, Eagle - FY2019

Key #: 18810

Requesting Agency: ITD Project Year: PD

Total Pregrammed Costs \$0

Total Programmed Cost: \$120
Total Cost (Previous + Programmed): \$120

Project Description: Improve signal timing on SH-55 (Eagle Road) from Ustick Road to

Wainwright Drive in the City of Eagle



Funding So	ource: Restor	ation			Local Match	Local Match: 7.34% Funding Allocation: 100 % Road					
Cost Year	Preliminary Engineering	Preliminary Engineering Consulting	Right- of-Way	Utilities	Construction Engineering	Construction	Total	Federal Share	Local Share		
2014	0	0	0	0	0	0	0	0	0		
2015	8	20	0	0	0	0	28	26	2		
2016	0	0	0	0	0	0	0	0	0		
2017	0	0	0	0	0	0	0	0	0		
2018	0	0	0	0	0	0	0	0	0		
PD	0	0	0	0	12	80	92	85	7		
Fund Totals:	\$8	\$20	\$0	\$0	\$12	\$80	\$120	\$111	\$9		

Junction US 20/26 UPRR Overpass, Canyon County

Key # : 12886

Requesting Agency: ITD Project Year: 2014

Total Previous Expenditures: \$560
Total Programmed Cost: \$5,231

Total Cost (Previous + Programmed): \$5,791

Project Description: Replace the Union Pacific Railroad bridge at the junction of US 20/26 in

Canyon County.



Funding So	ource: Bridge				Local Match	: 7.34% Fun	ding Alloca	ation: 100 % Road	
Cost Year	Preliminary Engineering	Preliminary Engineering Consulting	Right- of-Way	Utilities	Construction Engineering	Construction	Total	Federal Share	Local Share
2014	0	0	0	0	0	0	0	0	0
2015	0	0	0	0	0	0	0	0	0
2016	0	0	0	0	314	4,917	5,231	4,847	384
2017	0	0	0	0	0	0	0	0	0
2018	0	0	0	0	0	0	0	0	0
PD	0	0	0	0	0	0	0	0	0
Fund Totals:	\$0	\$0	\$0	\$0	\$314	\$4,917	\$5,231	\$4,847	\$384

Lake Hazel Road Extension, Ada County

Key # : RD213-17

Requesting Agency: ACHD Project Year: 2015

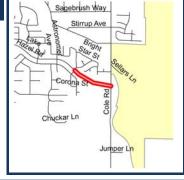
Total Previous Expenditures: \$0
Total Programmed Cost: \$1,285

Total Cost (Previous + Programmed): \$1,285

Project Description: Extend Lake Hazel Road from existing east end terminus to Cole Road as a

two (2)-lane road with an asphalt pathway to improve area circulation and

connectivity.



Funding So	ource: Local (Regionally S	ignificar	nt)	Local Match	: 100.00% Fun	ding Alloca	ation: 75 % Road 2	5 % Alternative
Cost Year	Preliminary Engineering	Preliminary Engineering Consulting	Right- of-Way	Utilities	Construction Engineering	Construction	Total	Federal Share	Local Share
2014	0	0	0	0	0	0	0	0	0
2015	0	0	0	10	0	1,275	1,285	0	1,285
2016	0	0	0	0	0	0	0	0	0
2017	0	0	0	0	0	0	0	0	0
2018	0	0	0	0	0	0	0	0	0
PD	0	0	0	0	0	0	0	0	0
Fund Totals:	\$0	\$0	\$0	\$10	\$0	\$1,275	\$1,285	\$0	\$1,285

Linder Road and Deer Flat Road Intersection, Kuna

Key #: 13492

Requesting Agency: ACHD

Project Year: PD

Total Previous Expenditures: \$315 **Total Programmed Cost:** \$1,671

Total Cost (Previous + Programmed): \$1,986

Project Description: Make improvements to the intersection at Linder Road and Deer Flat Road in

Kuna to include curb, gutter, sidewalk, and bike lanes.



Funding So	ource: STP-U				Local Match	: 7.34% Fun	ding Alloca	ation: 75 % Road 2	25 % Alternat	ive
Cost Year	Preliminary Engineering	Preliminary Engineering Consulting	Right- of-Way	Utilities	Construction Engineering	Construction	Total	Federal Share	Local Share	
2014	0	0	0	0	0	0	0	0	0	
2015	0	0	390	0	0	0	390	361	29	
2016	0	0	0	0	0	0	0	0	0	
2017	0	0	0	0	0	0	0	0	0	
2018	0	0	0	0	0	0	0	0	0	
PD	0	0	0	0	167	1,114	1,281	1,187	94	
Fund Totals:	\$0	\$0	\$390	\$0	\$167	\$1,114	\$1,671	\$1,548	\$123	

Maple Grove Road, Franklin Road to Fairview Avenue

Key #: 07192

Requesting Agency: ACHD

Project Year: 2015

Total Previous Expenditures:
Total Programmed Cost: (\$875)
Total Cost (Previous + Programmed):

Project Description: Widen roadway to five lanes with bike lanes, sidewalk, railroad crossing

improvement, and conduit for future signal at Irving Street. This includes rebuilding Bridge #151 and the intersection of Fairview Avenue and Maple Grove Road. The Fairview Avenue intersection will include double left turns on all legs, two through lanes on all legs, and right turn lanes on the east and

west bound legs.



Funding So	ource: Local F	Participating			Local Match	: 7.34% Fun	ding Alloca	ation:
Cost Year	Preliminary Engineering	Preliminary Engineering Consulting	Right- of-Way	Utilities	Construction Engineering	Construction	Total	Federal Local Share Share
2014	0	0	0	0	0	0	0	0 0
2015	-2	0	0	-330	13	-556	-875	-811 -64
2016	0	0	0	0	0	0	0	0 0
2017	0	0	0	0	0	0	0	0 0
2018	0	0	0	0	0	0	0	0 0
PD	0	0	0	0	0	0	0	0 0
Fund Totals:	(\$2)	\$0	\$0	(\$330)	\$13	(\$556)	(\$875)	(\$811) (\$64)

Meridian Road and Main Street, Franklin Road to Cherry/Fairview, Meridian

Key # : RD205-07

Requesting Agency: ACHD

Project Year: 2014

Total Previous Expenditures: \$9,813

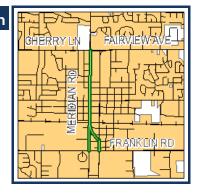
Total Programmed Cost: \$505

Total Cost (Previous + Programmed): \$10,318

Project Description: Phase 2 of the split corridor. Construct the northern portion (north of

Franklin Road) of the Split Corridor roadway project. Includes the cross-over portion between Main Street and Meridian Road. Meridian Road, two-way

segment - five (5) lanes.



Funding So	ource: Local (Regionally S	ignificar	nt)	Local Match: 100.00% Funding Allocation: 100 % Road					
Cost Year	Preliminary Engineering	Preliminary Engineering Consulting	Right- of-Way	Utilities	Construction Engineering	Construction	Total	Federal Share	Local Share	
2014	0	0	0	0	5	500	505	0	505	
2015	0	0	0	0	0	0	0	0	0	
2016	0	0	0	0	0	0	0	0	0	
2017	0	0	0	0	0	0	0	0	0	
2018	0	0	0	0	0	0	0	0	0	
PD	0	0	0	0	0	0	0	0	0	
Fund Totals:	\$0	\$0	\$0	\$0	\$5	\$500	\$505	\$0	\$505	

Metropolitan Planning - FY2014

Key #: 12380

Requesting Agency: COMPASS

Project Year: 2014

Total Previous Expenditures: \$0
Total Programmed Cost: \$1,050

Total Cost (Previous + Programmed): \$1,050

Project Description: Metropolitan planning organization (MPO) planning funds from the Federal

Highway Administration.



Funding So	ource: Other I	Federal			Local Match: 7.34% Funding Allocation: Other - Not Classified						
Cost Year	Preliminary Engineering	Preliminary Engineering Consulting	Right- of-Way	Utilities	Construction Engineering	Construction	Total	Federal Share	Local Share		
2014	0	1,050	0	0	0	0	1,050	973	77		
2015	0	0	0	0	0	0	0	0	0		
2016	0	0	0	0	0	0	0	0	0		
2017	0	0	0	0	0	0	0	0	0		
2018	0	0	0	0	0	0	0	0	0		
PD	0	0	0	0	0	0	0	0	0		
Fund Totals:	\$0	\$1,050	\$0	\$0	\$0	\$0	\$1,050	\$973	\$77		

Metropolitan Planning - FY2015

Key #: 12381

Requesting Agency: COMPASS

Project Year: 2015

Total Previous Expenditures: \$0
Total Programmed Cost: \$1,050

Total Cost (Previous + Programmed): \$1,050

Project Description: Metropolitan planning organization (MPO) planning funds from the Federal

Highway Administration.



Metropolitan Planning

Funding So	ource: Other I	Federal			Local Match: 7.34% Funding Allocation: Other - Not Classified					
Cost Year	Preliminary Engineering	Preliminary Engineering Consulting	Right- of-Way	Utilities	Construction Engineering	Construction	Total	Federal Share	Local Share	
2014	0	0	0	0	0	0	0	0	0	
2015	0	1,050	0	0	0	0	1,050	973	77	
2016	0	0	0	0	0	0	0	0	0	
2017	0	0	0	0	0	0	0	0	0	
2018	0	0	0	0	0	0	0	0	0	
PD	0	0	0	0	0	0	0	0	0	
Fund Totals:	\$0	\$1,050	\$0	\$0	\$0	\$0	\$1,050	\$973	\$77	

Metropolitan Planning - FY2016

Key # : 13495

Requesting Agency: COMPASS

Project Year: 2016

Total Previous Expenditures: \$0
Total Programmed Cost: \$1,128

Total Cost (Previous + Programmed): \$1,128

Project Description: Metropolitan planning organization (MPO) planning funds from the Federal

Highway Administration.



Metropolitan Planning

Funding So	ource: Other I	Federal			Local Match: 7.34% Funding Allocation: Other - Not Classified						
Cost Year	Preliminary Engineering	Preliminary Engineering Consulting	Right- of-Way	Utilities	Construction Engineering	Construction	Total	Federal Share	Local Share		
2014	0	0	0	0	0	0	0	0	0		
2015	0	0	0	0	0	0	0	0	0		
2016	0	1,128	0	0	0	0	1,128	1,045	83		
2017	0	0	0	0	0	0	0	0	0		
2018	0	0	0	0	0	0	0	0	0		
PD	0	0	0	0	0	0	0	0	0		
Fund Totals:	\$0	\$1,128	\$0	\$0	\$0	\$0	\$1,128	\$1,045	\$83		

Metropolitan Planning - FY2017

Key #: 13496

Requesting Agency: COMPASS

Project Year: 2017

Total Previous Expenditures: \$0
Total Programmed Cost: \$1,128

Total Cost (Previous + Programmed): \$1,128

Project Description: Metropolitan planning organization (MPO) planning funds from the Federal

Highway Administration.



Metropolitan Planning

Funding So	ource: Other I	Federal			Local Match: 7.34% Funding Allocation: Other - Not Classified						
Cost Year	Preliminary Engineering	Preliminary Engineering Consulting	Right- of-Way	Utilities	Construction Engineering	Construction	Total	Federal Share	Local Share		
2014	0	0	0	0	0	0	0	0	0		
2015	0	0	0	0	0	0	0	0	0		
2016	0	0	0	0	0	0	0	0	0		
2017	0	1,128	0	0	0	0	1,128	1,045	83		
2018	0	0	0	0	0	0	0	0	0		
PD	0	0	0	0	0	0	0	0	0		
Fund Totals:	\$0	\$1,128	\$0	\$0	\$0	\$0	\$1,128	\$1,045	\$83		

Metropolitan Planning - FY2018

Key #: 13963

Requesting Agency: COMPASS

Project Year: 2018

Total Previous Expenditures: \$0
Total Programmed Cost: \$1,128

Total Cost (Previous + Programmed): \$1,128

Project Description: Metropolitan Planning Organization (MPO) planning funds from the Federal

Highway Administration



Metropolitan Planning

Funding So	ource: Other I	Federal			Local Match	: 7.34% Fun	ding Alloca	ntion: Other - Not C	Classified
Cost Year	Preliminary Engineering	Preliminary Engineering Consulting	Right- of-Way	Utilities	Construction Engineering	Construction	Total	Federal Share	Local Share
2014	0	0	0	0	0	0	0	0	0
2015	0	0	0	0	0	0	0	0	0
2016	0	0	0	0	0	0	0	0	0
2017	0	0	0	0	0	0	0	0	0
2018	0	1,128	0	0	0	0	1,128	1,045	83
PD	0	0	0	0	0	0	0	0	0
Fund Totals:	\$0	\$1,128	\$0	\$0	\$0	\$0	\$1,128	\$1,045	\$83

Metropolitan Planning Transit - FY2014

Key #: 12770

Requesting Agency: COMPASS

Project Year: 2014

Total Previous Expenditures: \$0
Total Programmed Cost: \$246

Total Cost (Previous + Programmed): \$246

Project Description: Metropolitan planning organization (MPO) planning funds from the Federal

Transit Administration.



Metropolitan Planning -Transit

unding So	ource: FTA 53	03			Local Match: 7.34% Funding Allocation: 100 % Alternative					
Cost Year	Preliminary Engineering	Preliminary Engineering Consulting	Right- of-Way	Utilities	Construction Engineering	Construction	Total	Federal Local Share Share		
2014	0	246	0	0	0	0	246	228 18		
2015	0	0	0	0	0	0	0	0 0		
2016	0	0	0	0	0	0	0	0 0		
2017	0	0	0	0	0	0	0	0 0		
2018	0	0	0	0	0	0	0	0 0		
PD	0	0	0	0	0	0	0	0 0		
Fund Totals:	\$0	\$246	\$0	\$0	\$0	\$0	\$246	\$228 \$18		

Metropolitan Planning Transit - FY2015

Key # : 13797

Requesting Agency: COMPASS

Project Year: 2015

Total Previous Expenditures: \$0
Total Programmed Cost: \$291

Total Cost (Previous + Programmed): \$291

Project Description: Metropolitan planning organization (MPO) planning funds from the Federal

Transit Administration. (Federal = \$270,000) (Update KN T313)



Metropolitan Planning -Transit

Funding So	ource: FTA 53	03			Local Match: 7.34% Funding Allocation: Other - Not Classified					
Cost Year	Preliminary Engineering	Preliminary Engineering Consulting	Right- of-Way	Utilities	Construction Engineering	Construction	Total	Federal Share	Local Share	
2014	0	0	0	0	0	0	0	0	0	
2015	0	291	0	0	0	0	291	270	21	
2016	0	0	0	0	0	0	0	0	0	
2017	0	0	0	0	0	0	0	0	0	
2018	0	0	0	0	0	0	0	0	0	
PD	0	0	0	0	0	0	0	0	0	
Fund Totals:	\$0	\$291	\$0	\$0	\$0	\$0	\$291	\$270	\$21	

Metropolitan Planning Transit - FY2016

Key #: 13798

Requesting Agency: COMPASS

Project Year: 2016

Total Previous Expenditures: \$0
Total Programmed Cost: \$246

Total Cost (Previous + Programmed): \$246

Project Description: Metropolitan planning organization (MPO) planning funds from the Federal

Transit Administration.



Metropolitan Planning -Transit

Funding So	ource: FTA 53	03			Local Match: 7.34% Funding Allocation: Other - Not Classified						
Cost Year	Preliminary Engineering	Preliminary Engineering Consulting	Right- of-Way	Utilities	Construction Engineering	Construction	Total	Federal Share	Local Share		
2014	0	0	0	0	0	0	0	0	0		
2015	0	0	0	0	0	0	0	0	0		
2016	0	246	0	0	0	0	246	228	18		
2017	0	0	0	0	0	0	0	0	0		
2018	0	0	0	0	0	0	0	0	0		
PD	0	0	0	0	0	0	0	0	0		
Fund Totals:	\$0	\$246	\$0	\$0	\$0	\$0	\$246	\$228	\$18		

Metropolitan Planning Transit - FY2017

Key #: 13799

Requesting Agency: COMPASS

Project Year: 2017

Total Previous Expenditures: \$0
Total Programmed Cost: \$246

Total Cost (Previous + Programmed): \$246

Project Description: Metropolitan planning organization (MPO) planning funds from the Federal

Transit Administration.



Metropolitan Planning -Transit

Funding So	ource: FTA 53	03			Local Match	i: 7.34% Fun	ding Alloca	ntion: Other - Not C	Classified
Cost Year	Preliminary Engineering	Preliminary Engineering Consulting	Right- of-Way	Utilities	Construction Engineering	Construction	Total	Federal Share	Local Share
2014	0	0	0	0	0	0	0	0	0
2015	0	0	0	0	0	0	0	0	0
2016	0	0	0	0	0	0	0	0	0
2017	0	246	0	0	0	0	246	228	18
2018	0	0	0	0	0	0	0	0	0
PD	0	0	0	0	0	0	0	0	0
Fund Totals:	\$0	\$246	\$0	\$0	\$0	\$0	\$246	\$228	\$18

Metropolitan Planning Transit - FY2018

Key # : 14267

Requesting Agency: COMPASS

Project Year: 2018

Total Previous Expenditures: \$0
Total Programmed Cost: \$246

Total Cost (Previous + Programmed): \$246

Project Description: Metroplitan planning organization (MPO) planning funds from the Federal

Transit Administration.



Metropolitan Planning -Transit

nding So	ource: FTA 53	03			Local Match	: 7.34% Fun	ding Alloc	ation: 100 % Alternative)
Cost Year	Preliminary Engineering	Preliminary Engineering Consulting	Right- of-Way	Utilities	Construction Engineering	Construction	Total		ocal nare
2014	0	0	0	0	0	0	0	0	0
2015	0	0	0	0	0	0	0	0	0
2016	0	0	0	0	0	0	0	0	0
2017	0	0	0	0	0	0	0	0	0
2018	0	246	0	0	0	0	246	228	18
PD	0	0	0	0	0	0	0	0	0
Fund Totals:	\$0	\$246	\$0	\$0	\$0	\$0	\$246	\$228 \$	18

Micro Seals, I-84B, Canyon County – FY2015

Key #: 13465

Requesting Agency: ITD Project Year: 2015

Total Previous Expenditures: \$200 Total Programmed Cost: \$2,438

Total Cost (Previous + Programmed): \$2,638

Project Description: Preventive maintenance (seal coats) on I-84B in Canyon County.



Funding So	ource: Pavem	ent Preserva	tion		Local Match: 100.00% Funding Allocation: 100 % Road							
Cost Year	Preliminary Engineering	Preliminary Engineering Consulting	Right- of-Way	Utilities	Construction Engineering	Construction	Total	Federal Share	Local Share			
2014	0	0	0	0	0	0	0	0	0			
2015	0	0	0	0	222	2,216	2,438	0	2,438			
2016	0	0	0	0	0	0	0	0	0			
2017	0	0	0	0	0	0	0	0	0			
2018	0	0	0	0	0	0	0	0	0			
PD	0	0	0	0	0	0	0	0	0			
Fund Totals:	\$0	\$0	\$0	\$0	\$222	\$2,216	\$2,438	\$0	\$2,438			

Micro Seals, SH-55 (Eagle Road), I-84 to SH-44 - FY2015

Key #: 13466

Requesting Agency: ITD Project Year: 2015

Total Previous Expenditures: \$90
Total Programmed Cost: \$1,933

Total Cost (Previous + Programmed): \$2,023

Project Description: Preventive maintenance (seal coats) on SH-55 (Eagle Road).



Funding So	ource: Pavem	ent Preserva	ition		Local Match: 100.00% Funding Allocation: 100 % Road						
Cost Year	Preliminary Engineering	Preliminary Engineering Consulting	Right- of-Way	Utilities	Construction Engineering	Construction	Total	Federal Share	Local Share		
2014	0	27	0	0	0	0	27	0	27		
2015	0	0	0	0	174	1,732	1,906	0	1,906		
2016	0	0	0	0	0	0	0	0	0		
2017	0	0	0	0	0	0	0	0	0		
2018	0	0	0	0	0	0	0	0	0		
PD	0	0	0	0	0	0	0	0	0		
Fund Totals:	\$0	\$27	\$0	\$0	\$174	\$1,732	\$1,933	\$0	\$1,933		

Middleton Road and Ustick Roundabout, Caldwell

Key #: 13487

Requesting Agency: City of Caldwell

Project Year: PD

Total Previous Expenditures: \$0
Total Programmed Cost: \$1,215

Total Cost (Previous + Programmed): \$1,215

Project Description: Improve a four-way stop at the Middleton Road and Ustick Road intersection

by building a roundabout to help traffic flow and congestion.



unding So	ource: STP-U				Local Match: 7.34% Funding Allocation: 100 % Road						
Cost Year	Preliminary Engineering	Preliminary Engineering Consulting	Right- of-Way	Utilities	Construction Engineering	Construction	Total	Federal Share	Local Share		
2014	5	225	0	0	0	0	230	213	17		
2015	0	0	0	0	0	0	0	0	0		
2016	0	0	0	0	0	0	0	0	0		
2017	0	0	0	0	0	0	0	0	0		
2018	0	0	0	0	0	0	0	0	0		
PD	0	0	324	11	70	580	985	913	72		
Fund Totals:	\$5	\$225	\$324	\$11	\$70	\$580	\$1,215	\$1,126	\$89		

Midland Road Pavement Rehabilitation, Ustick Road to US-20/26

Key # : 12047

Requesting Agency: Canyon HD

Project Year: 2014

Total Previous Expenditures: \$269 Total Programmed Cost: (\$150)

Total Cost (Previous + Programmed): \$119

Project Description: Rehabilitate two (2) miles of two (2)-lane roadway between Ustick Road and

US-20/26.



Funding So	ource: STP-U				Local Match	: 7.34% Fun	ding Alloca	ation: 75 % Road 2	25 % Alternativ
Cost Year	Preliminary Engineering	Preliminary Engineering Consulting	Right- of-Way	Utilities	Construction Engineering	Construction	Total	Federal Share	Local Share
2014	0	0	0	0	0	-150	-150	-139	-11
2015	0	0	0	0	0	0	0	0	0
2016	0	0	0	0	0	0	0	0	0
2017	0	0	0	0	0	0	0	0	0
2018	0	0	0	0	0	0	0	0	0
PD	0	0	0	0	0	0	0	0	0
Fund Totals:	\$0	\$0	\$0	\$0	\$0	(\$150)	(\$150)	(\$139)	(\$11)

National Summer Transportation Institute, NNU - FY2014

Key #: 14373

Requesting Agency: ITD Project Year: 2014

Total Previous Expenditures: Total Programmed Cost: \$20

Total Cost (Previous + Programmed):

Project Description: This is a summer camp program for on-the-job training of professional based

skills and activities to incoming seventh graders to encourage interest in the transportation sector. The camp will be held at Northwest Nazarene University. This ia a Federal Highway Administration discretionary project.



Funding So	ource: FHWA	Discretionar	у		Local Match	: 0.00% Fun	ding Alloca	tion: Other - Not (Classified
Cost Year	Preliminary Engineering	Preliminary Engineering Consulting	Right- of-Way	Utilities	Construction Engineering	Construction	Total	Federal Share	Local Share
2014	0	0	0	0	20	0	20	20	0
2015	0	0	0	0	0	0	0	0	0
2016	0	0	0	0	0	0	0	0	0
2017	0	0	0	0	0	0	0	0	0
2018	0	0	0	0	0	0	0	0	0
PD	0	0	0	0	0	0	0	0	0
Fund Totals:	\$0	\$0	\$0	\$0	\$20	\$0	\$20	\$20	\$0

Natures Wood Duck Island Trail Restoration, Ada County

Key #: 13820

Requesting Agency: Ada County

Project Year: 2015

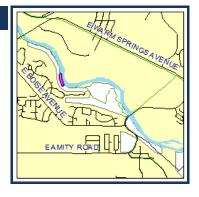
Total Previous Expenditures: \$0
Total Programmed Cost: \$180

Total Cost (Previous + Programmed): \$180

Project Description: This project will make permanent repairs to a portion of the Boise River

Greenbelt within the Bethine Church River Trail area. This unpaved portion of the Greenbelt is next to the Boise River in an area highly susceptible to

erosion during high springtime river flows.



Funding So	ource: STP-TN	ЛΑ			Local Match	: Fun	ding Allo	cation: 100 % Alternative
Cost Year	Preliminary Engineering	Preliminary Engineering Consulting	Right- of-Way	Utilities	Construction Engineering	Construction	Total	Federal Local Share Share
2014	0	0	0	0	0	0	0	
2015	0	3	0	0	0	15	18	
2016	0	0	0	0	0	0	0	
2017	0	0	0	0	0	0	0	
2018	0	0	0	0	0	0	0	
PD	0	0	0	0	0	0	0	
Fund Totals:	\$0	\$3	\$0	\$0	\$0	\$15	\$18	

Funding So	ource: TAP-TN	ЛΑ			Local Match: 7.34% Funding Allocation: 100 % Alternative					
Cost Year	Preliminary Engineering	Preliminary Engineering Consulting	Right- of-Way	Utilities	Construction Engineering	Construction	Total	Federal Share	Local Share	
2014	0	0	0	0	13	149	162	150	12	
2015	0	0	0	0	0	0	0	0	0	
2016	0	0	0	0	0	0	0	0	0	
2017	0	0	0	0	0	0	0	0	0	
2018	0	0	0	0	0	0	0	0	0	
PD	0	0	0	0	0	0	0	0	0	
Fund Totals:	\$0	\$0	\$0	\$0	\$13	\$149	\$162	\$150	\$12	

North Middleton Road, SH-44 (Main Street) North Across Mill Slough

Key #: 09515

Requesting Agency: City of Middleton

Project Year: 2014

Total Previous Expenditures: \$0
Total Programmed Cost: (\$31)

Total Cost (Previous + Programmed): (\$31)
Project Description: Rebuild to urban 4-lane section.



Funding So	ource: STP-U				Local Match	: 7.34% Fun	ding Alloca	ation:	
Cost Year	Preliminary Engineering	Preliminary Engineering Consulting	Right- of-Way	Utilities	Construction Engineering	Construction	Total	Federal Share	Local Share
2014	0	0	0	0	0	-31	-31	-29	-2
2015	0	0	0	0	0	0	0	0	0
2016	0	0	0	0	0	0	0	0	0
2017	0	0	0	0	0	0	0	0	0
2018	0	0	0	0	0	0	0	0	0
PD	0	0	0	0	0	0	0	0	0
Fund Totals:	\$0	\$0	\$0	\$0	\$0	(\$31)	(\$31)	(\$29)	(\$2)

Old Highway 30, Plymouth Street Bridge, Caldwell

Key #: 13494

Requesting Agency: Joint City of Caldwell/Canyon HD

Project Year: PD

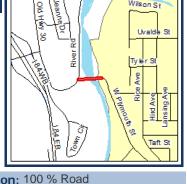
Total Previous Expenditures: \$0
Total Programmed Cost: \$9,474

Total Cost (Previous + Programmed): \$9,474

Project Description: Replace the Plymouth Street bridge with a new two-lane structure. The

existing bridge will remain in place and used as a bicycle and pedestrian

bridge.



Funding So	ource: Bridge	(Local)			Local Match: 7.34% Funding Allocation: 100 % Road						
Cost Year	Preliminary Engineering	Preliminary Engineering Consulting	Right- of-Way	Utilities	Construction Engineering	Construction	Total	Federal Share	Local Share		
2014	0	0	0	0	0	0	0	0	0		
2015	53	629	0	0	0	0	682	632	50		
2016	0	0	0	0	0	0	0	0	0		
2017	0	0	146	0	0	0	146	135	11		
2018	0	0	0	0	0	0	0	0	0		
PD	0	0	0	0	830	5,539	6,369	5,902	467		
Fund Totals:	\$53	\$629	\$146	\$0	\$830	\$5,539	\$7,197	\$6,669	\$528		

unding So	ource: STP-U				Local Match: 7.34% Funding Allocation: 100 % Road						
Cost Year	Preliminary Engineering	Preliminary Engineering Consulting	Right- of-Way	Utilities	Construction Engineering	Construction	Total	Federal Share	Local Share		
2014	0	0	0	0	0	0	0	0	0		
2015	0	0	0	0	0	0	0	0	0		
2016	0	0	0	0	0	0	0	0	0		
2017	0	0	0	0	0	0	0	0	0		
2018	0	0	0	0	0	0	0	0	0		
PD	5	435	171	0	278	1,388	2,277	2,110	167		
Fund Totals:	\$5	\$435	\$171	\$0	\$278	\$1,388	\$2,277	\$2,110	\$167		

Pathway, Warm Springs, Ada County

Key # : 18895

Requesting Agency: Ada County

Project Year: 2017

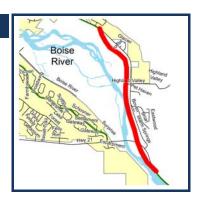
Total Previous Expenditures: \$0
Total Programmed Cost: \$1,333

Total Cost (Previous + Programmed): \$1,333

Project Description: This project will design, reconstruct and improve 1.3 miles of the Warm

Springs Pathway, a parallel alternative transportation route for bicyclists and pedestrians along Warm Springs Avenue in Ada County. This project includes piping and covering a portion of the open irrigation canal and widening that

portion of the trail from 8-feet to 10-feet.



unding So	ource: Comm	unity Choices	S		Local Match: 62.52% Funding Allocation: 100 % Alternative						
Cost Year	Preliminary Engineering	Preliminary Engineering Consulting	Right- of-Way	Utilities	Construction Engineering	Construction	Total	Federal Share	Local Share		
2014	0	0	0	0	0	0	0	0	0		
2015	10	239	0	0	0	0	249	93	156		
2016	0	0	0	0	0	645	645	242	403		
2017	0	0	0	0	0	439	439	165	274		
2018	0	0	0	0	0	0	0	0	0		
PD	0	0	0	0	0	0	0	0	0		
Fund Totals:	\$10	\$239	\$0	\$0	\$0	\$1,084	\$1,333	\$500	\$833		

Peckham Road Railroad Crossing, Canyon County

Key #: 13028

Requesting Agency: Golden Gate HD

Project Year: 2014

Total Previous Expenditures: \$5
Total Programmed Cost: \$179

Total Cost (Previous + Programmed): \$184

Project Description: Safety improvements at the railroad crossing at Peckham Road in Canyon

County. Replace asphalt with concrete.



Funding So	ource: State F	Rail			Local Match	: 100.00% Fun	ding Alloca	tion: 100 % Road	
Cost Year	Preliminary Engineering	Preliminary Engineering Consulting	Right- of-Way	Utilities	Construction Engineering	Construction	Total	Federal Share	Local Share
2014	0	0	0	0	23	156	179	0	179
2015	0	0	0	0	0	0	0	0	0
2016	0	0	0	0	0	0	0	0	0
2017	0	0	0	0	0	0	0	0	0
2018	0	0	0	0	0	0	0	0	0
PD	0	0	0	0	0	0	0	0	0
Fund Totals:	\$0	\$0	\$0	\$0	\$23	\$156	\$179	\$0	\$179

Peckham Road, US-95 to Notus Road, Canyon County

Key #: 13964

Requesting Agency: Joint City of Greenleaf/City of Wilder/Golden Gate HD

Project Year: PD

Total Previous Expenditures: \$0
Total Programmed Cost: \$2,194

Total Cost (Previous + Programmed): \$2,194

Project Description: Major widening on Peckham Road from US-95 to Notus Road in Canyon

County. This project is generally road rehabilitation and also includes curb, gutter, and sidewalk improvements within the Cities of Wilder and Greenleaf.



	•								
unding So	ource: STP-R				Local Match	: 7.34% Fun	ding Alloca	ation: 100 % Road	
Cost Year	Preliminary Engineering	Preliminary Engineering Consulting	Right- of-Way	Utilities	Construction Engineering	Construction	Total	Federal Share	Local Share
2014	0	0	0	0	0	0	0	0	0
2015	0	0	0	0	0	0	0	0	0
2016	16	348	0	0	0	0	364	337	27
2017	0	0	0	0	0	0	0	0	0
2018	0	0	0	0	0	0	0	0	0
PD	0	0	0	0	310	1,520	1,830	1,696	134
Fund Totals:	\$16	\$348	\$0	\$0	\$310	\$1,520	\$2,194	\$2,033	\$161

Pedestrian Improvements, College of Western Idaho, Nampa

Key #: T302

Requesting Agency: City of Nampa

Project Year: 2015

Total Previous Expenditures: \$0
Total Programmed Cost: \$176

Total Cost (Previous + Programmed): \$176

Project Description: Construct a pedestrian crossing over the Union Pacific Railroad track between

the new College of Western Idaho Park-and-Ride lot and the Idaho Center.

Project uses FY2013 and FY2014 funding. (Federal = \$141,000)

		,			J (
nding So	ource: FTA 53	07 SU			Local Match	: 20.00% Fun	ding Alloc	ation: 100 % Alternativ	е
Cost Year	Preliminary Engineering	Preliminary Engineering Consulting	Right- of-Way	Utilities	Construction Engineering	Construction	Total		ocal Share
2014	0	0	0	0	0	0	0	0	0
2015	0	0	0	0	0	176	176	141	35
2016	0	0	0	0	0	0	0	0	0
2017	0	0	0	0	0	0	0	0	0
2018	0	0	0	0	0	0	0	0	0
PD	0	0	0	0	0	0	0	0	0
Fund Totals:	\$0	\$0	\$0	\$0	\$0	\$176	\$176	\$141	\$35

Pedestrian Improvements, Lincoln Elementary, Caldwell

Key # : 19062

Requesting Agency: City of Caldwell

Project Year: 2017

Total Previous Expenditures: \$0
Total Programmed Cost: \$65

Total Cost (Previous + Programmed): \$65

Project Description: This project will upgrade sidewalks along Grant Street and provide safe

crosswalks, pedestrian ramps and a pedestrian island, and rapid flashing beacons at two major thoroughfares. Sidewalks will be 5-feet wide and will include curb ramps for wheelchair accessibility. The project will also help

residents safely access Memorial Park.



Funding So	ource: Comm	unity Choices	S		Local Match: 7.34% Funding Allocation: 100 % Alternative						
Cost Year	Preliminary Engineering	Preliminary Engineering Consulting	Right- of-Way	Utilities	Construction Engineering	Construction	Total	Federal Share	Local Share		
2014	0	0	0	0	0	0	0	0	0		
2015	2	0	0	0	0	63	65	60	5		
2016	0	0	0	0	0	0	0	0	0		
2017	0	0	0	0	0	0	0	0	0		
2018	0	0	0	0	0	0	0	0	0		
PD	0	0	0	0	0	0	0	0	0		
Fund Totals:	\$2	\$0	\$0	\$0	\$0	\$63	\$65	\$60	\$5		

Pedestrian Improvements, Middleton Heights Elementary, Middleton

Key #: 18954

Requesting Agency: City of Middleton

Project Year: 2016

Total Previous Expenditures: \$0
Total Programmed Cost: \$286

Total Cost (Previous + Programmed): \$286

Project Description: This project will add missing segments of sidewalk that lead to Heights

Elementary on the west side of Cemetery Road in Middleton.



unding So	ource: Comm	unity Choices	5		Local Match: 25.00% Funding Allocation: 100 % Alternative					
Cost Year	Preliminary Engineering	Preliminary Engineering Consulting	Right- of-Way	Utilities	Construction Engineering	Construction	Total	Federal Share	Local Share	
2014	0	0	0	0	0	0	0	0	0	
2015	5	0	0	0	0	0	5	4	1	
2016	0	0	0	0	0	281	281	211	70	
2017	0	0	0	0	0	0	0	0	0	
2018	0	0	0	0	0	0	0	0	0	
PD	0	0	0	0	0	0	0	0	0	
Fund Totals:	\$5	\$0	\$0	\$0	\$0	\$281	\$286	\$215	\$72	

Pedestrian Improvements, Near Nampa High, Nampa

Key # : T303

Requesting Agency: City of Nampa

Project Year: 2015

Total Previous Expenditures: \$0
Total Programmed Cost: \$424

Total Cost (Previous + Programmed): \$424

Project Description: Design and construct pedestrian improvements on Lake Lowell Avenue near

Nampa High School. The project will improve driveway entrances for the high school parking lots, provide better pedestrian crossing, and improve access

control. Project uses FY2013 funding. (Federal = \$339,000)

					9. (
unding So	ource: FTA 53	07 SU			Local Match	: 20.00% Fun	ding Alloca	ation: 100 % Alterr	native
Cost Year	Preliminary Engineering	Preliminary Engineering Consulting	Right- of-Way	Utilities	Construction Engineering	Construction	Total	Federal Share	Local Share
2014	0	0	0	0	0	0	0	0	0
2015	0	0	0	0	0	424	424	339	85
2016	0	0	0	0	0	0	0	0	0
2017	0	0	0	0	0	0	0	0	0
2018	0	0	0	0	0	0	0	0	0
PD	0	0	0	0	0	0	0	0	0
Fund Totals:	\$0	\$0	\$0	\$0	\$0	\$424	\$424	\$339	\$85

Pedestrian Improvements, near Skyview High, Nampa

Key #: T304

Requesting Agency: City of Nampa

Project Year: 2015

Total Previous Expenditures: \$0
Total Programmed Cost: \$63

Total Cost (Previous + Programmed): \$63

Project Description: Design and construct pedestrian safety improvements on East Greenhurst

Road near Skyview High School. The project will improve pedestrian crossing at the intersection of Greenhurst and the entrance to Skyview High School (just east of Chestnut Street). Rectangular Rapid Flashing Beacons will be installed to alert drivers and protect pedestrians. Project uses FY2013

funding. (Federal = \$50,000)

Funding So	ource: FTA 53	07 SU			Local Match: 20.00% Funding Allocation: 100 % Alternative						
Cost Year	Preliminary Engineering	Preliminary Engineering Consulting	Right- of-Way	Utilities	Construction Engineering	Construction	Total	Federal Share	Local Share		
2014	0	0	0	0	0	0	0	0	0		
2015	0	0	0	0	0	63	63	50	13		
2016	0	0	0	0	0	0	0	0	0		
2017	0	0	0	0	0	0	0	0	0		
2018	0	0	0	0	0	0	0	0	0		
PD	0	0	0	0	0	0	0	0	0		
Fund Totals:	\$0	\$0	\$0	\$0	\$0	\$63	\$63	\$50	\$13		

Pedestrian Improvements, Stoddard Pathway/Greenhurst Road, Nampa

Key # : 18867

Requesting Agency: City of Nampa

Project Year: 2016

Total Previous Expenditures: \$0
Total Programmed Cost: \$300

Total Cost (Previous + Programmed): \$300

Project Description: This project will install pedestrian and bicycle safety improvements at the

Stoddard Pathway crossing at East Greenhurst Road. Improvements include a pedestrian activated HAWK signal, wheelchair accessible ramps, pathway realignment, lighting, crosswalk markings, signage, and modifications to the

parking lot layout to the north.



Funding So	ource: Comm	unity Choice:	S		Local Match	: 7.34% Fun	ding Allo	cation: 100 % Alternative
Cost Year	Preliminary Engineering	Preliminary Engineering Consulting	Right- of-Way	Utilities	Construction Engineering	Construction	Total	Federal Local Share Share
2014	0	0	0	0	0	0	0	0 0
2015	0	0	0	0	0	0	0	0 0
2016	0	0	0	0	0	300	300	278 22
2017	0	0	0	0	0	0	0	0 0
2018	0	0	0	0	0	0	0	0 0
PD	0	0	0	0	0	0	0	0 0
Fund Totals:	\$0	\$0	\$0	\$0	\$0	\$300	\$300	\$278 \$22

Pedestrian Signal, South Midland Boulevard, Nampa

Key #: 14344

Requesting Agency: City of Nampa

Project Year: 2015

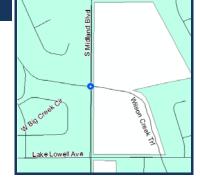
Total Previous Expenditures: \$0
Total Programmed Cost: \$194

Total Cost (Previous + Programmed): \$194

Project Description: This project will place a HAWK pedestrian-activated signal at the Wilson

Pathway where it crosses Midland Boulevard. Pedestrian pre-warning signals and thermo crosswalk markings will also be installed to improve safety

concerns at the intersection.



Funding So	ource: TAP-St	ate			Local Match: 7.34% Funding Allocation: 100 % Alternative					
Cost Year	Preliminary Engineering	Preliminary Engineering Consulting	Right- of-Way	Utilities	Construction Engineering	Construction	Total	Federal Share	Local Share	
2014	0	13	0	0	0	0	13	12	1	
2015	0	0	0	0	0	181	181	168	13	
2016	0	0	0	0	0	0	0	0	0	
2017	0	0	0	0	0	0	0	0	0	
2018	0	0	0	0	0	0	0	0	0	
PD	0	0	0	0	0	0	0	0	0	
Fund Totals:	\$0	\$13	\$0	\$0	\$0	\$181	\$194	\$180	\$14	

Project provides bridge rehabilitation at various locations on I-84 in Boise.

Key #: 13035

Requesting Agency: ITD Project Year: 2015

Total Previous Expenditures: \$95 **Total Programmed Cost:** \$1,878

Total Cost (Previous + Programmed): \$1,973

Project Description: Project provides bridge rehabilitation at various locations on I-84 in Boise.



Funding So	ource: Bridge	Preservation	า		Local Match: 7.34% Funding Allocation: 100 % Alternative					
Cost Year	Preliminary Engineering	Preliminary Engineering Consulting	Right- of-Way	Utilities	Construction Engineering	Construction	Total	Federal Share	Local Share	
2014	0	0	0	0	0	0	0	0	0	
2015	0	0	0	0	245	1,633	1,878	1,740	138	
2016	0	0	0	0	0	0	0	0	0	
2017	0	0	0	0	0	0	0	0	0	
2018	0	0	0	0	0	0	0	0	0	
PD	0	0	0	0	0	0	0	0	0	
Fund Totals:	\$0	\$0	\$0	\$0	\$245	\$1,633	\$1,878	\$1,740	\$138	

Rail with Trail Pathway, Meridian

Key #: 13918

Requesting Agency: City of Meridian

Project Year: 2018

Total Previous Expenditures: \$0 **Total Programmed Cost:** \$575

Total Cost (Previous + Programmed): \$575

Project Description: Project constructs a multi-use pathway either along or parallel to the railroad

tracks for one-half miles near Downtown Meridian.



Funding So	ource: Local F	Participating			Local Match: 100.00% Funding Allocation: 100 % Alternative						
Cost Year	Preliminary Engineering	Preliminary Engineering Consulting	Right- of-Way	Utilities	Construction Engineering	Construction	Total	Federal Share	Local Share		
2014	0	0	0	0	0	0	0	0	0		
2015	0	10	0	0	0	0	10	0	10		
2016	0	0	0	0	0	0	0	0	0		
2017	0	0	0	0	0	0	0	0	0		
2018	0	0	0	0	5	33	38	0	38		
PD	0	0	0	0	3	23	26	0	26		
Fund Totals:	\$0	\$10	\$0	\$0	\$8	\$56	\$74	\$0	\$74		

Funding So	ource: TAP-TN	ИΑ			Local Match: 7.34% Funding Allocation: 100 % Alternative						
Cost Year	Preliminary Engineering	Preliminary Engineering Consulting	Right- of-Way	Utilities	Construction Engineering	Construction	Total	Federal Share	Local Share		
2014	0	0	0	0	0	0	0	0	0		
2015	5	60	0	0	0	0	65	60	5		
2016	0	0	0	0	0	0	0	0	0		
2017	0	0	0	0	0	0	0	0	0		
2018	0	0	0	0	34	225	259	240	19		
PD	0	0	0	0	23	154	177	164	13		
Fund Totals:	\$5	\$60	\$0	\$0	\$57	\$379	\$501	\$464	\$37		

Rideshare, Commuteride Replacement Vans, ACHD

Key # : T301

Requesting Agency: ACHD Project Year: 2015

Total Previous Expenditures: \$0 Total Programmed Cost: \$568

Total Cost (Previous + Programmed): \$568

Project Description: Replace commuteride vehicles that are beyond their useful life. (Federal =

\$454,000)

Funding So	ource: FTA 53	07 SU			Local Match: 20.00% Funding Allocation: 100 % Alternative						
Cost Year	Preliminary Engineering	Preliminary Engineering Consulting	Right- of-Way	Utilities	Construction Engineering	Construction	Total	Federal Share	Local Share		
2014	0	0	0	0	0	0	0	0	0		
2015	0	0	0	0	0	568	568	454	114		
2016	0	0	0	0	0	0	0	0	0		
2017	0	0	0	0	0	0	0	0	0		
2018	0	0	0	0	0	0	0	0	0		
PD	0	0	0	0	0	0	0	0	0		
Fund Totals:	\$0	\$0	\$0	\$0	\$0	\$568	\$568	\$454	\$114		

Rideshare, Commuteride Replacement Vans, ACHD

Key # : T305

Requesting Agency: ACHD Project Year: 2015

Total Previous Expenditures: \$0 Total Programmed Cost: \$308

Total Cost (Previous + Programmed): \$308

Project Description: Replace Commuteride vehicles that are beyond their useful life. Project uses

FY2014 funding. (Federal = \$246,000)

aing So	ource: FTA 53	U/ LU			Local Match	: 20.00% Fun	aing Alloca	tion: 100 % Alter	native
Cost Year	Preliminary Engineering	Preliminary Engineering Consulting	Right- of-Way	Utilities	Construction Engineering	Construction	Total	Federal Share	Local Share
2014	0	0	0	0	0	0	0	0	0
2015	0	0	0	0	0	308	308	246	62
2016	0	0	0	0	0	0	0	0	0
2017	0	0	0	0	0	0	0	0	0
2018	0	0	0	0	0	0	0	0	0
PD	0	0	0	0	0	0	0	0	0
Fund Fotals:	\$0	\$0	\$0	\$0	\$0	\$308	\$308	\$246	\$62

Riverside Road and Lake Shore Drive, Rehabilitation, Canyon County

Key #: 14362

Requesting Agency: Canyon HD

Project Year: 2015

Total Previous Expenditures: \$0
Total Programmed Cost: \$3,376

Total Cost (Previous + Programmed): \$3,376

Project Description: This project will rehabilitate Riverside Road and Lake Shore Drive near Lake

Lowell in Canyon County. This is a Federal Land Access Program project

managed by Western Federal Lands.



		5									
Funding So	urce: FLAP				Local Match: 7.34% Funding Allocation: 100 % Road						
Cost Year	Preliminary Engineering	Preliminary Engineering Consulting	Right- of-Way	Utilities	Construction Engineering	Construction	Total	Federal Share	Local Share		
2014	188	0	0	0	0	0	188	174	14		
2015	188	0	0	0	250	2,750	3,188	2,954	234		
2016	0	0	0	0	0	0	0	0	0		
2017	0	0	0	0	0	0	0	0	0		
2018	0	0	0	0	0	0	0	0	0		
PD	0	0	0	0	0	0	0	0	0		
Fund Totals:	\$376	\$0	\$0	\$0	\$250	\$2,750	\$3,376	\$3,128	\$248		

Set Aside for STP-TMA Cost Increases - FY2014

Key # : CL140

Requesting Agency: COMPASS

Project Year: 2014

Total Previous Expenditures: \$0
Total Programmed Cost: \$0

Total Cost (Previous + Programmed): \$0

Project Description: Set aside for STP-TMA cost increases.



Funding So	ource: STP-TM	ИΑ			Local Match	ation: Other - Not Classified			
Cost Year	Preliminary Engineering	Preliminary Engineering Consulting	Right- of-Way	Utilities	Construction Engineering	Construction	Total	Federal Share	Local Share
2014	0	0	0	0	0	0	0	0	0
2015	0	0	0	0	0	0	0	0	0
2016	0	0	0	0	0	0	0	0	0
2017	0	0	0	0	0	0	0	0	0
2018	0	0	0	0	0	0	0	0	0
PD	0	0	0	0	0	0	0	0	0
Fund Totals:	\$0	\$0	\$0	\$0	\$0	\$0	\$0	\$0	\$0

Set Aside for STP-TMA Cost Increases - FY2015

Key # : CL150

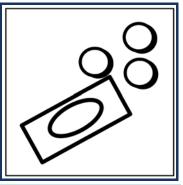
Requesting Agency: COMPASS

Project Year: 2015

Total Previous Expenditures: \$0
Total Programmed Cost: \$57

Total Cost (Previous + Programmed): \$57

Project Description: Set aside for STP-TMA cost increases.



Funding So	ource: STP-TN	ИΑ			Local Match: 7.34% Funding Allocation: Other - Not Classified						
Cost Year	Preliminary Engineering	Preliminary Engineering Consulting	Right- of-Way	Utilities	Construction Engineering	Construction	Total	Federal Share	Local Share		
2014	0	0	0	0	0	0	0	0	0		
2015	0	0	0	0	0	57	57	53	4		
2016	0	0	0	0	0	0	0	0	0		
2017	0	0	0	0	0	0	0	0	0		
2018	0	0	0	0	0	0	0	0	0		
PD	0	0	0	0	0	0	0	0	0		
Fund Totals:	\$0	\$0	\$0	\$0	\$0	\$57	\$57	\$53	\$4		

Set aside for STP-TMA Cost Increases - FY2018

Key # : CL180

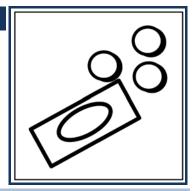
Requesting Agency: COMPASS

Project Year: 2018

Total Previous Expenditures: \$0
Total Programmed Cost: \$175

Total Cost (Previous + Programmed): \$175

Project Description: Set aside for STP-TMA cost increases.



Funding So	ource: STP-TN	ЛΑ		Local Match: 7.34% Funding Allocation:							
Cost Year	Preliminary Engineering	Preliminary Engineering Consulting	Right- of-Way	Utilities	Construction Engineering	Construction	Total	Federal Share	Local Share		
2014	0	0	0	0	0	0	0	0	0		
2015	0	0	0	0	0	0	0	0	0		
2016	0	0	0	0	0	0	0	0	0		
2017	0	0	0	0	0	0	0	0	0		
2018	0	0	0	0	0	175	175	162	13		
PD	0	0	0	0	0	0	0	0	0		
Fund Totals:	\$0	\$0	\$0	\$0	\$0	\$175	\$175	\$162	\$13		

SH-16, Boise River Bridge North Stage

Key # : 12915

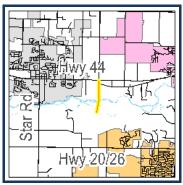
Requesting Agency: ITD Project Year: 2014

Total Previous Expenditures: Total Programmed Cost: \$29

Total Cost (Previous + Programmed):

Project Description: SH-16, SH-44 (State Street) to US 20/26 (Chinden Boulevard) River Crossing.

This project includes the north stage of the Boise River Bridge.



Funding So	ource: FY200	6/2007 GAR	VEE		Local Match: 100.00% Funding Allocation:						
Cost Year	Preliminary Engineering	Preliminary Engineering Consulting	Right- of-Way	Utilities	Construction Engineering	Construction	Total	Federal Share	Local Share		
2014	0	0	0	0	0	93	93	0	93		
2015	0	0	0	0	0	0	0	0	0		
2016	0	0	0	0	0	0	0	0	0		
2017	0	0	0	0	0	0	0	0	0		
2018	0	0	0	0	0	0	0	0	0		
PD	0	0	0	0	0	0	0	0	0		
Fund Totals:	\$0	\$0	\$0	\$0	\$0	\$93	\$93	\$0	\$93		

Funding So	ource: FY200	8 GARVEE		Local Match: 100.00% Funding Allocation:								
Cost Year	Preliminary Engineering	Preliminary Engineering Consulting	Right- of-Way	Utilities	Construction Engineering	Construction	Total	Federal Share	Local Share			
2014	0	0	0	0	0	3,296	3,296	0	3,296			
2015	0	0	0	0	0	0	0	0	0			
2016	0	0	0	0	0	0	0	0	0			
2017	0	0	0	0	0	0	0	0	0			
2018	0	0	0	0	0	0	0	0	0			
PD	0	0	0	0	0	0	0	0	0			
Fund Totals:	\$0	\$0	\$0	\$0	\$0	\$3,296	\$3,296	\$0	\$3,296			

unding So	ource: FY201	2 GARVEE		Local Match: 100.00% Funding Allocation:								
Cost Year	Preliminary Engineering	Preliminary Engineering Consulting	Right- of-Way	Utilities	Construction Engineering	Construction	Total	Federal Share	Local Share			
2014	0	0	0	0	0	-3,530	-3,530	0	-3,530			
2015	0	0	0	0	0	0	0	0	0			
2016	0	0	0	0	0	0	0	0	0			
2017	0	0	0	0	0	0	0	0	0			
2018	0	0	0	0	0	0	0	0	0			
PD	0	0	0	0	0	0	0	0	0			
Fund Totals:	\$0	\$0	\$0	\$0	\$0	(\$3,530)	(\$3,530)	\$0	(\$3,530)			

Funding So	unding Source: Non-Participating			Local Match: Fu		ding Allocation:	:		
Cost Year	Preliminary Engineering	Preliminary Engineering Consulting	Right- of-Way	Utilities	Construction Engineering	Construction	Total	Federal Share	Local Share
2014	0	0	0	0	0	170	170		
2015	0	0	0	0	0	0	0		
2016	0	0	0	0	0	0	0		
2017	0	0	0	0	0	0	0		
2018	0	0	0	0	0	0	0		
PD	0	0	0	0	0	0	0		
Fund Totals:	\$0	\$0	\$0	\$0	\$0	\$170	\$170		

SH-16, Junction I-84 to SH 44, Environmental Study

Key # : 09963

Requesting Agency: ITD Project Year: 2014

Total Previous Expenditures:
Total Programmed Cost: (\$53)
Total Cost (Previous + Programmed):

Project Description: Preliminary engineering and environmental study for SH 16 from I-84 to SH

44 (State Street).



Funding So	ource: FY200	6/2007 GAR	VEE		Local Match: 100.00% Funding Allocation: 100 % Road							
Cost Year	Preliminary Engineering	Preliminary Engineering Consulting	Right- of-Way	Utilities	Construction Engineering	Construction	Total	Federal Share	Local Share			
2014	-7	0	0	0	0	0	-7	0	-7			
2015	0	0	0	0	0	0	0	0	0			
2016	0	0	0	0	0	0	0	0	0			
2017	0	0	0	0	0	0	0	0	0			
2018	0	0	0	0	0	0	0	0	0			
PD	0	0	0	0	0	0	0	0	0			
Fund Totals:	(\$7)	\$0	\$0	\$0	\$0	\$0	(\$7)	\$0	(\$7)			

unding So	ource: FY200	8 GARVEE		Local Match: 100.00% Funding Allocation: 100 % Road								
Cost Year	Preliminary Engineering	Preliminary Engineering Consulting	Right- of-Way	Utilities	Construction Engineering	Construction	Total	Federal Share	Local Share			
2014	-46	0	0	0	0	0	-46	0	-46			
2015	0	0	0	0	0	0	0	0	0			
2016	0	0	0	0	0	0	0	0	0			
2017	0	0	0	0	0	0	0	0	0			
2018	0	0	0	0	0	0	0	0	0			
PD	0	0	0	0	0	0	0	0	0			
Fund Totals:	(\$46)	\$0	\$0	\$0	\$0	\$0	(\$46)	\$0	(\$46)			

SH-16, Junction SH-44 to Emmett

Key #: 13467

Requesting Agency: ITD Project Year: 2016

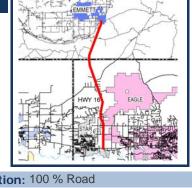
Total Previous Expenditures: \$10
Total Programmed Cost: \$1,128

Total Cost (Previous + Programmed): \$1,138

Project Description: Preventive maintenance (seal coats) on SH-16 from the Junction of SH-55 to

the City of Emmett. Project total: \$1,162,00 (60% Ada County, 40% Gem

County).



Funding So	ource: Pavem	ent Preserva	tion		Local Match: 100.00% Funding Allocation: 100 % Road							
Cost Year	Preliminary Engineering	Preliminary Engineering Consulting	Right- of-Way	Utilities	Construction Engineering	Construction	Total	Federal Share	Local Share			
2014	40	0	0	0	0	0	40	0	40			
2015	0	0	0	0	0	0	0	0	0			
2016	0	0	0	0	99	989	1,088	0	1,088			
2017	0	0	0	0	0	0	0	0	0			
2018	0	0	0	0	0	0	0	0	0			
PD	0	0	0	0	0	0	0	0	0			
Fund Totals:	\$40	\$0	\$0	\$0	\$99	\$989	\$1,128	\$0	\$1,128			

SH-16, Phyllis Canal and South Phase

Key #: 12917

Requesting Agency: ITD Project Year: 2014

Total Previous Expenditures:
Total Programmed Cost: \$155
Total Cost (Previous + Programmed):

Project Description: SH-16, SH-44 (State Street) to US 20/26 (Chinden Boulevard) River Crossing.

This project includes a bridge over the Phyllis Canal and the south phase.



Funding So	ource: FY201	1 GARVEE		Local Match: 100.00% Funding Allocation:								
Cost Year	Preliminary Engineering	Preliminary Engineering Consulting	Right- of-Way	Utilities	Construction Engineering	Construction	Total	Federal Share	Local Share			
2014	0	0	0	155	0	0	155	0	155			
2015	0	0	0	0	0	0	0	0	0			
2016	0	0	0	0	0	0	0	0	0			
2017	0	0	0	0	0	0	0	0	0			
2018	0	0	0	0	0	0	0	0	0			
PD	0	0	0	0	0	0	0	0	0			
Fund Totals:	\$0	\$0	\$0	\$155	\$0	\$0	\$155	\$0	\$155			

SH-16, SH-44 (State Street) to US 20/26 (Chinden Boulevard) River Crossin

Key #: 11236

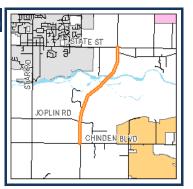
Requesting Agency: ITD Project Year: 2014

Total Previous Expenditures: \$82,702 Total Programmed Cost: (\$224)

Total Cost (Previous + Programmed): \$82,478

Project Description: Project will construct 2.2 miles of four (4) lane divided highway with a new

Boise River crossing. The bulk of project funding was in previous years.



Funding So	ource: Expans	sion			Local Match: 7.73% Funding Allocation: 100 % Road					
Cost Year	Preliminary Engineering	Preliminary Engineering Consulting	Right- of-Way	Utilities	Construction Engineering	Construction	Total	Federal Share	Local Share	
2014	0	0	830	0	0	0	830	766	64	
2015	0	0	0	0	0	0	0	0	0	
2016	0	0	0	0	0	0	0	0	0	
2017	0	0	0	0	0	0	0	0	0	
2018	0	0	0	0	0	0	0	0	0	
PD	0	0	0	0	0	0	0	0	0	
Fund Totals:	\$0	\$0	\$830	\$0	\$0	\$0	\$830	\$766	\$64	

Cost Year	Preliminary Engineering	Preliminary Engineering Consulting	Right- of-Way	Utilities	Construction Engineering	Construction	Total	Federal Share	Local Share
2014	0	0	-155	0	0	0	-155	0	-155
2015	0	0	0	0	0	0	0	0	0
2016	0	0	0	0	0	0	0	0	0
2017	0	0	0	0	0	0	0	0	0
2018	0	0	0	0	0	0	0	0	0
PD	0	0	0	0	0	0	0	0	0

unding So	ource: FY2010	O GARVEE			Local Match: 100.00% Funding Allocation: 100 % Road						
Cost Year	Preliminary Engineering	Preliminary Engineering Consulting	Right- of-Way	Utilities	Construction Engineering	Construction	Total	Federal Share	Local Share		
2014	-11	-25	11	0	0	0	-25	0	-25		
2015	0	0	0	0	0	0	0	0	0		
2016	0	0	0	0	0	0	0	0	0		
2017	0	0	0	0	0	0	0	0	0		
2018	0	0	0	0	0	0	0	0	0		
PD	0	0	0	0	0	0	0	0	0		
Fund Totals:	(\$11)	(\$25)	\$11	\$0	\$0	\$0	(\$25)	\$0	(\$25)		

Funding So	ource: FY201	1 GARVEE			Local Match: 100.00% Funding Allocation: 100 % Road						
Cost Year	Preliminary Engineering	Preliminary Engineering Consulting	Right- of-Way	Utilities	Construction Engineering	Construction	Total	Federal Share	Local Share		
2014	0	0	-3,104	0	0	0	-3,104	0	-3,104		
2015	0	0	0	0	0	0	0	0	0		
2016	0	0	0	0	0	0	0	0	0		
2017	0	0	0	0	0	0	0	0	0		
2018	0	0	0	0	0	0	0	0	0		
PD	0	0	0	0	0	0	0	0	0		
Fund Totals:	\$0	\$0	(\$3,104)	\$0	\$0	\$0	(\$3,104)	\$0	(\$3,104)		

Funding So	ource: FY201	2 GARVEE			Local Match: 100.00% Funding Allocation: 100 % Road							
Cost Year	Preliminary Engineering	Preliminary Engineering Consulting	Right- of-Way	Utilities	Construction Engineering	Construction	Total	Federal Share	Local Share			
2014	0	0	2,200	0	0	0	2,200	0	2,200			
2015	0	0	0	0	0	0	0	0	0			
2016	0	0	0	0	0	0	0	0	0			
2017	0	0	0	0	0	0	0	0	0			
2018	0	0	0	0	0	0	0	0	0			
PD	0	0	0	0	0	0	0	0	0			
Fund Totals:	\$0	\$0	\$2,200	\$0	\$0	\$0	\$2,200	\$0	\$2,200			

Funding So	ource: Non-Pa	articipating			Local Match: Funding Allocation: 100 % Road				
Cost Year	Preliminary Engineering	Preliminary Engineering Consulting	Right- of-Way	Utilities	Construction Engineering	Construction	Total	Federal Local Share Share	
2014	0	0	30	0	0	0	30		
2015	0	0	0	0	0	0	0		
2016	0	0	0	0	0	0	0		
2017	0	0	0	0	0	0	0		
2018	0	0	0	0	0	0	0		
PD	0	0	0	0	0	0	0		
Fund Totals:	\$0	\$0	\$30	\$0	\$0	\$0	\$30		

SH-19, Simplot Gate 6 to Blaine Street, Caldwell

Key #: 13937

Requesting Agency: ITD Project Year: 2016

Total Previous Expenditures: \$0 Total Programmed Cost: \$2,105

Total Cost (Previous + Programmed): \$2,105

Project Description: Pavement rehabilitation on SH-19 from Simplot Gate 6 to Blaine Street in

Caldwell.



Funding So	ource: Restor	ation			Local Match: 0.00% Funding Allocation: 100 % Road					
Cost Year	Preliminary Engineering	Preliminary Engineering Consulting	Right- of-Way	Utilities	Construction Engineering	Construction	Total	Federal Share	Local Share	
2014	133	0	0	0	0	0	133	133	0	
2015	0	0	0	0	0	0	0	0	0	
2016	0	0	0	0	129	1,843	1,972	1,972	0	
2017	0	0	0	0	0	0	0	0	0	
2018	0	0	0	0	0	0	0	0	0	
PD	0	0	0	0	0	0	0	0	0	
Fund Totals:	\$133	\$0	\$0	\$0	\$129	\$1,843	\$2,105	\$2,105	\$0	

SH-21, High Bridge to Robie Creek

Key #: 12354

Requesting Agency: ITD Project Year: 2014

Total Previous Expenditures: \$75
Total Programmed Cost: \$0

Total Cost (Previous + Programmed): \$75

Project Description: Rehabilitate SH-21 from High Bridge to Robie Creek. Total project cost =

\$3,703,000 (10% Ada County, 90% Boise County). FOR INFORMATION

ONLY. Details shown in ITD's federal document.



Funding So	ource: Restor	ation			Local Match: 100.00% Funding Allocation: 100 % Road						
Cost Year	Preliminary Engineering	Preliminary Engineering Consulting	Right- of-Way	Utilities	Construction Engineering	Construction	Total		ocal Share		
2014	0	0	0	0	0	0	0	0	0		
2015	0	0	0	0	0	0	0	0	0		
2016	0	0	0	0	0	0	0	0	0		
2017	0	0	0	0	0	0	0	0	0		
2018	0	0	0	0	0	0	0	0	0		
PD	0	0	0	0	0	0	0	0	0		
Fund Totals:	\$0	\$0	\$0	\$0	\$0	\$0	\$0	\$0	\$0		

SH-44, Canyon Canal Bridge, Middleton

Key # : 18950

Requesting Agency: ITD

Project Year: PD

Total Previous Expenditures: \$0
Total Programmed Cost: \$700

Total Cost (Previous + Programmed): \$700

Project Description: Replace bridge on SH-44 at Canyon Canal Bridge in the City of Middleton



unding So	ource: Bridge				Local Match: 7.34% Funding Allocation: 100 % Road					
Cost Year	Preliminary Engineering	Preliminary Engineering Consulting	Right- of-Way	Utilities	Construction Engineering	Construction	Total	Federal Share	Local Share	
2014	0	0	0	0	0	0	0	0	0	
2015	20	100	0	0	0	0	120	111	9	
2016	10	0	0	0	0	0	10	9	1	
2017	10	0	0	0	0	0	10	9	1	
2018	0	0	0	0	0	0	0	0	0	
PD	0	0	0	0	60	500	560	519	41	
Fund Totals:	\$40	\$100	\$0	\$0	\$60	\$500	\$700	\$649	\$51	

SH-44, Corridor Preservation, I-84 Junction in Canyon County to Eagle Road

Key # : 07827

Requesting Agency: ITD Project Year: 2017

Total Previous Expenditures: \$4,174
Total Programmed Cost: \$204

Total Cost (Previous + Programmed): \$4,378

Project Description: Preserve corridor for additional lanes.



unding So	ource: Early D	evelopment	(ED)		Local Match: 7.34% Funding Allocation: 100 % Road						
Cost Year	Preliminary Engineering	Preliminary Engineering Consulting	Right- of-Way	Utilities	Construction Engineering	Construction	Total	Federal Loc Share Sh			
2014	0	0	51	0	0	0	51	47	Ļ		
2015	0	0	51	0	0	0	51	47	ļ.		
2016	0	0	51	0	0	0	51	47	ļ.		
2017	0	0	51	0	0	0	51	47	ļ.		
2018	0	0	0	0	0	0	0	0 ()		
PD	0	0	0	0	0	0	0	0 ()		
Fund Totals:	\$0	\$0	\$204	\$0	\$0	\$0	\$204	\$189 \$1	5		

SH-44, Junction I-84 to Star

Key #: 13463

Requesting Agency: ITD Project Year: 2017

Total Previous Expenditures: \$300 Total Programmed Cost: \$8,797

Total Cost (Previous + Programmed): \$9,097

Project Description: Resurfacing and restoration on SH-44 from Junction of I-84 to the City of

Star.



Funding So	ource: Restor	ation			Local Match: 7.34% Funding Allocation: 100 % Road						
Cost Year	Preliminary Engineering	Preliminary Engineering Consulting	Right- of-Way	Utilities	Construction Engineering	Construction	Total	Federal Share	Local Share		
2014	0	0	0	0	0	0	0	0	0		
2015	0	0	0	0	0	0	0	0	0		
2016	0	0	0	0	0	0	0	0	0		
2017	0	0	0	0	800	7,997	8,797	8,151	646		
2018	0	0	0	0	0	0	0	0	0		
PD	0	0	0	0	0	0	0	0	0		
Fund Totals:	\$0	\$0	\$0	\$0	\$800	\$7,997	\$8,797	\$8,151	\$646		

SH-44, State Street to Junction SH-55 (Eagle Road)

Key #: 13923

Requesting Agency: ITD Project Year: 2016

Total Previous Expenditures: \$0
Total Programmed Cost: \$2,932

Total Cost (Previous + Programmed): \$2,932

Project Description: Project will resurface SH-44 from State Street to the Junction of SH-55 (Eagle

Road) in Eagle.



Funding So	ource: Pavem	ent Preserva	ition		Local Match: 7.73% Funding Allocation: 100 % Road					
Cost Year	Preliminary Engineering	Preliminary Engineering Consulting	Right- of-Way	Utilities	Construction Engineering	Construction	Total		Local Share	
2014	75	0	0	0	0	0	75	69	6	
2015	0	0	0	0	0	0	0	0	0	
2016	0	0	0	0	189	2,668	2,857	2,636	221	
2017	0	0	0	0	0	0	0	0	0	
2018	0	0	0	0	0	0	0	0	0	
PD	0	0	0	0	0	0	0	0	0	
Fund Totals:	\$75	\$0	\$0	\$0	\$189	\$2,668	\$2,932	\$2,705	\$227	

SH-45, Deer Flat to I-84B

Key #: 13030

Requesting Agency: ITD Project Year: 2015

Total Previous Expenditures: \$270 Total Programmed Cost: \$6,384

Total Cost (Previous + Programmed): \$6,654

Project Description: Rebuild SH-45 from Deer Flat Road to I-84B in Nampa.



Funding So	ource: Restor	ation			Local Match: 7.34% Funding Allocation: 100 % Road					
Cost Year	Preliminary Engineering	Preliminary Engineering Consulting	Right- of-Way	Utilities	Construction Engineering	Construction	Total	Federal Share	Local Share	
2014	0	0	0	0	0	0	0	0	0	
2015	0	0	0	0	833	5,551	6,384	5,915	469	
2016	0	0	0	0	0	0	0	0	0	
2017	0	0	0	0	0	0	0	0	0	
2018	0	0	0	0	0	0	0	0	0	
PD	0	0	0	0	0	0	0	0	0	
Fund Totals:	\$0	\$0	\$0	\$0	\$833	\$5,551	\$6,384	\$5,915	\$469	

SH-45, Snake River Bridge, Walters Ferry

Key # : 13389

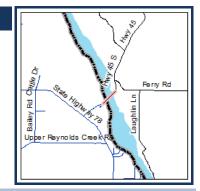
Requesting Agency: ITD Project Year: 2017

Total Previous Expenditures: \$460 Total Programmed Cost: \$6,280

Total Cost (Previous + Programmed): \$6,740

Project Description: Redesign and rebuild bridge. Total project cost is \$6,280,000 (88% Canyon

County and 12% Owyhee County).



unding So	ource: Bridge				Local Match: 7.34% Funding Allocation: 100 % Road					
Cost Year	Preliminary Engineering	Preliminary Engineering Consulting	Right- of-Way	Utilities	Construction Engineering	Construction	Total	Federal Local Share Share		
2014	120	0	0	0	0	0	120	111 9		
2015	80	0	0	0	0	0	80	74 6		
2016	40	0	100	0	0	0	140	130 10		
2017	0	0	0	0	775	5,165	5,940	5,504 436		
2018	0	0	0	0	0	0	0	0 0		
PD	0	0	0	0	0	0	0	0 0		
Fund Totals:	\$240	\$0	\$100	\$0	\$775	\$5,165	\$6,280	\$5,819 \$461		

SH-55 (Eagle Road) I-84 to Franklin Road

Key #: 13473

Requesting Agency: ITD Project Year: 2014

Total Previous Expenditures: \$341 Total Programmed Cost: \$1,309

Total Cost (Previous + Programmed): \$1,650

Project Description: Add one lane on the southbound side of SH-55 (Eagle Road) from I-84 to

Franklin Road.



Funding So	ource: HSIP				Local Match: 7.34% Funding Allocation: 100 % Road					
Cost Year	Preliminary Engineering	Preliminary Engineering Consulting	Right- of-Way	Utilities	Construction Engineering	Construction	Total	Federal Share	Local Share	
2014	0	0	0	0	109	1,200	1,309	1,213	96	
2015	0	0	0	0	0	0	0	0	0	
2016	0	0	0	0	0	0	0	0	0	
2017	0	0	0	0	0	0	0	0	0	
2018	0	0	0	0	0	0	0	0	0	
PD	0	0	0	0	0	0	0	0	0	
Fund Totals:	\$0	\$0	\$0	\$0	\$109	\$1,200	\$1,309	\$1,213	\$96	

SH-55 (Eagle Road), Meridian Town Center

Key #: 13349

Requesting Agency: ITD Project Year: 2015

Total Previous Expenditures: \$50
Total Programmed Cost: \$9,390

Total Cost (Previous + Programmed): \$9,440

Project Description: Add one lane northbound from Franklin Road to Fairview Avenue and add

one lane southbound from River Valley Street to Franklin Road. The project will be constructed by the developer of the Meridian Town Center shopping

center using State Tax Anticipated Revenue (STAR) financing.



Funding So	Funding Source: STAR Local Match: 100.00% Funding Allocation: 100 % Road											
Cost Year	Preliminary Engineering	Preliminary Engineering Consulting	Right- of-Way	Utilities	Construction Engineering	Construction	Total	Federal Local Share Share				
2014	0	0	0	0	0	0	0	0 0				
2015	0	0	0	0	0	9,310	9,310	0 9,310				
2016	0	0	0	0	0	0	0	0 0				
2017	0	0	0	0	0	0	0	0 0				
2018	0	0	0	0	0	0	0	0 0				
PD	0	0	0	0	0	0	0	0 0				
Fund Totals:	\$0	\$0	\$0	\$0	\$0	\$9,310	\$9,310	\$0 \$9,310				

Funding So	ource: State F	unds			Local Match: 100.00% Funding Allocation: 100 % Road					
Cost Year	Preliminary Engineering	Preliminary Engineering Consulting	Right- of-Way	Utilities	Construction Engineering	Construction	Total	Federal Share	Local Share	
2014	0	0	0	0	80	0	80	0	80	
2015	0	0	0	0	0	0	0	0	0	
2016	0	0	0	0	0	0	0	0	0	
2017	0	0	0	0	0	0	0	0	0	
2018	0	0	0	0	0	0	0	0	0	
PD	0	0	0	0	0	0	0	0	0	
Fund Totals:	\$0	\$0	\$0	\$0	\$80	\$0	\$80	\$0	\$80	

SH-55 (Karcher Road) and Hoskins, Pride, and Riverside Streets, Canyon Co

Key # : 18779

Requesting Agency: ITD

Project Year: PD

Total Previous Expenditures: \$0 **Total Programmed Cost:** \$1,595

Total Cost (Previous + Programmed): \$1,595

Project Description: Safety and operational improvements on SH-55 (Karcher Road) at the

intersections of Hoskins Road, Pride Lane, and Riverside Road.



Funding So	ource: Strate	gic Initiative	S		Local Match: 7.34% Funding Allocation: 100 % Alternative					
Cost Year	Preliminary Engineering	Preliminary Engineering Consulting	Right- of-Way	Utilities	Construction Engineering	Construction	Total	Federal Share	Local Share	
2014	0	0	0	0	0	0	0	0	0	
2015	50	0	0	0	0	0	50	46	4	
2016	0	0	0	0	0	0	0	0	0	
2017	0	0	0	0	0	0	0	0	0	
2018	0	0	0	0	0	0	0	0	0	
PD	0	0	0	0	155	1,390	1,545	1,432	113	
Fund Totals:	\$50	\$0	\$0	\$0	\$155	\$1,390	\$1,595	\$1,478	\$117	

SH-55 and Farmway Road Intersection, Canyon County

Key #: 18841

Requesting Agency: Project Year: 2018

Total Previous Expenditures: \$0
Total Programmed Cost: \$3,000

Total Cost (Previous + Programmed): \$3,000

Project Description: This project will rehabilitate, widen, and signalize the intersection of SH-55

and Farmway Road in Canyon County. Project will add left-turn lanes on the north and south-bound Farmway Road. On SH-55, a combination of right-turn and auxiliary through lanes will be added with dedicated left turn lanes and one continuous through lane for each side, for a total of five 12-foot lanes on the SH 55 logs and three 12 foot lanes on Farmway Road.

lanes on the SH-55 legs and three 12-foot lanes on Farmway Road.

Funding Source: Safety

Local Match: 100.00% Funding Allocati

Funding So	ource: Safety				Local Match: 100.00% Funding Allocation:						
Cost Year	Preliminary Engineering	Preliminary Engineering Consulting	Right- of-Way	Utilities	Construction Engineering	Construction	Total	Federal Share	Local Share		
2014	0	0	0	0	0	0	0	0	0		
2015	0	0	0	0	0	0	0	0	0		
2016	0	0	0	0	0	0	0	0	0		
2017	0	0	0	0	0	0	0	0	0		
2018	0	0	0	0	300	2,700	3,000	0	3,000		
PD	0	0	0	0	0	0	0	0	0		
Fund Totals:	\$0	\$0	\$0	\$0	\$300	\$2,700	\$3,000	\$0	\$3,000		

SH-55, Intersection at SH-55 (Eagle Road) and SH-44, Ada County

Key #: 13476

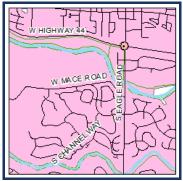
Requesting Agency: ITD Project Year: 2017

Total Previous Expenditures: \$0 Total Programmed Cost: \$1,194

Total Cost (Previous + Programmed): \$1,194

Project Description: Safety improvements to the intersection of SH-55 (Eagle Road) and SH-44 in

the City of Eagle.



Funding So	nding Source: HSIP Local Match: 7.34% Funding Allocation: Other - Not Classified												
Cost Year	Preliminary Engineering	Preliminary Engineering Consulting	Right- of-Way	Utilities	Construction Engineering	Construction	Total	Federal Share	Local Share				
2014	0	206	0	0	0	0	206	191	15				
2015	0	0	0	0	0	0	0	0	0				
2016	0	0	0	0	0	0	0	0	0				
2017	0	0	0	0	97	891	988	915	73				
2018	0	0	0	0	0	0	0	0	0				
PD	0	0	0	0	0	0	0	0	0				
Fund Totals:	\$0	\$206	\$0	\$0	\$97	\$891	\$1,194	\$1,106	\$88				

SH-55, Intersection Eagle Road and McMillan Road, Ada County

Key #: 13058

Requesting Agency: Joint ITD/ACHD

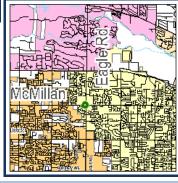
Project Year: 2015

Total Previous Expenditures: \$2,625 **Total Programmed Cost:** \$2,740

Total Cost (Previous + Programmed): \$5,365

Project Description: This is a joint project between ACHD and ITD to make improvements to the

intersection at SH-55 (Eagle Road) and McMillan Road. The split in funding between the agencies will be determined toward the close of the project.



Funding So	ource: Local F	Participating			Local Match: 100.00% Funding Allocation: 100 % Road						
Cost Year	Preliminary Engineering	Preliminary Engineering Consulting	Right- of-Way	Utilities	Construction Engineering	Construction	Total	Federal Share	Local Share		
2014	0	0	90	0	0	0	90	0	90		
2015	0	0	0	500	25	2,125	2,650	0	2,650		
2016	0	0	0	0	0	0	0	0	0		
2017	0	0	0	0	0	0	0	0	0		
2018	0	0	0	0	0	0	0	0	0		
PD	0	0	0	0	0	0	0	0	0		
Fund Totals:	\$0	\$0	\$90	\$500	\$25	\$2,125	\$2,740	\$0	\$2,740		

SH-55, Intersection Karcher Road and Indiana Avenue, Canyon County

Key #: 13475

Requesting Agency: ITD Project Year: 2016

Total Previous Expenditures: \$57
Total Programmed Cost: \$3,765

Total Cost (Previous + Programmed): \$3,822

Project Description: Add a traffic signal and other operational improvements at the intersection

of SH-55 (Karcher Road) and Indiana Avenue in the City of Caldwell.



unding So	ource: HSIP				Local Match: 7.34% Funding Allocation: 100 % Road					
Cost Year	Preliminary Engineering	Preliminary Engineering Consulting	Right- of-Way	Utilities	Construction Engineering	Construction	Total	Federal Local Share Share		
2014	200	0	0	0	0	0	200	185 15		
2015	0	0	300	0	0	0	300	278 22		
2016	0	0	0	0	297	2,968	3,265	3,025 240		
2017	0	0	0	0	0	0	0	0 0		
2018	0	0	0	0	0	0	0	0 0		
PD	0	0	0	0	0	0	0	0 0		
Fund Totals:	\$200	\$0	\$300	\$0	\$297	\$2,968	\$3,765	\$3,489 \$276		

SH-55, Intersection Karcher Road and Lake Avenue, Canyon County

Key #: 12383

Requesting Agency: ITD Project Year: 2016

Total Previous Expenditures: \$595 **Total Programmed Cost:** \$3,715

Total Cost (Previous + Programmed): \$4,310

Project Description: Add a traffic signal and other operational improvements at the intersection of

SH-55 and Lake Avenue in Nampa.



Funding So	ource: HSIP				Local Match: 7.34% Funding Allocation: Other - Not Classified					
Cost Year	Preliminary Engineering	Preliminary Engineering Consulting	Right- of-Way	Utilities	Construction Engineering	Construction	Total	Federal Local Share Share		
2014	0	0	0	0	0	0	0	0 0		
2015	0	0	0	0	0	0	0	0 0		
2016	0	0	0	0	485	3,230	3,715	3,442 273		
2017	0	0	0	0	0	0	0	0 0		
2018	0	0	0	0	0	0	0	0 0		
PD	0	0	0	0	0	0	0	0 0		
Fund Totals:	\$0	\$0	\$0	\$0	\$485	\$3,230	\$3,715	\$3,442 \$273		

SH-55, Intersection Karcher Road and Middleton Road, Nampa

Key #: 12046

Requesting Agency: Joint City of Nampa/ITD

Project Year: 2014

Total Previous Expenditures: \$820 **Total Programmed Cost:** \$5,352

Total Cost (Previous + Programmed): \$6,172

Project Description: Intersection improvement at the intersection of Karcher and Middleton Road

in Nampa.



Funding So	ource: HSIP				Local Match: 7.34% Funding Allocation: 100 % Road					
Cost Year	Preliminary Engineering	Preliminary Engineering Consulting	Right- of-Way	Utilities	Construction Engineering	Construction	Total	Federal Share	Local Share	
2014	0	2	0	0	411	2,754	3,167	2,935	232	
2015	0	0	0	0	0	0	0	0	0	
2016	0	0	0	0	0	0	0	0	0	
2017	0	0	0	0	0	0	0	0	0	
2018	0	0	0	0	0	0	0	0	0	
PD	0	0	0	0	0	0	0	0	0	
Fund Totals:	\$0	\$2	\$0	\$0	\$411	\$2,754	\$3,167	\$2,935	\$232	

Funding So	ource: STP-U				Local Match: 7.34% Funding Allocation: 100 % Road					
Cost Year	Preliminary Engineering	Preliminary Engineering Consulting	Right- of-Way	Utilities	Construction Engineering	Construction	Total	Federal Local Share Share		
2014	0	0	475	0	230	1,480	2,185	2,025 160		
2015	0	0	0	0	0	0	0	0 0		
2016	0	0	0	0	0	0	0	0 0		
2017	0	0	0	0	0	0	0	0 0		
2018	0	0	0	0	0	0	0	0 0		
PD	0	0	0	0	0	0	0	0 0		
Fund Totals:	\$0	\$0	\$475	\$0	\$230	\$1,480	\$2,185	\$2,025 \$160		

SH-55, Karcher Road and Nampa/Caldwell Boulevard, Canyon County

Key #: 13033

Requesting Agency: ITD Project Year: 2016

Total Previous Expenditures: \$30 Total Programmed Cost: \$1,038

Total Cost (Previous + Programmed): \$1,068

Project Description: Intersection improvements to reduce safety issues at the intersection of SH-

55 (Karcher Road) and Nampa/Caldwell Boulevard in Nampa.



Funding So	ource: HSIP				Local Match: 7.34% Funding Allocation: 100 % Road					
Cost Year	Preliminary Engineering	Preliminary Engineering Consulting	Right- of-Way	Utilities	Construction Engineering	Construction	Total	Federal Share	Local Share	
2014	0	0	0	0	0	0	0	0	0	
2015	0	0	0	0	0	0	0	0	0	
2016	0	0	0	0	49	989	1,038	962	76	
2017	0	0	0	0	0	0	0	0	0	
2018	0	0	0	0	0	0	0	0	0	
PD	0	0	0	0	0	0	0	0	0	
Fund Totals:	\$0	\$0	\$0	\$0	\$49	\$989	\$1,038	\$962	\$76	

SH-55, Snake River Bridge, Marsing

Key #: 13387

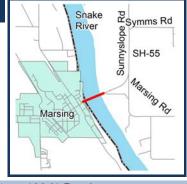
Requesting Agency: ITD Project Year: 2017

Total Previous Expenditures: \$460
Total Programmed Cost: \$7,760

Total Cost (Previous + Programmed): \$8,220

Project Description: Bridge replacement over Snake River near Marsing. Total project cost is

\$8,074,000 (69% Canyon County and 31% Owyhee County).



Funding So	ource: Bridge				Local Match: 7.34% Funding Allocation: 100 % Road				
Cost Year	Preliminary Engineering	Preliminary Engineering Consulting	Right- of-Way	Utilities	Construction Engineering	Construction	Total	Federal Share	Local Share
2014	120	0	0	0	0	0	120	111	9
2015	80	0	0	0	0	0	80	74	6
2016	40	0	100	0	0	0	140	130	10
2017	0	0	0	0	968	6,452	7,420	6,875	545
2018	0	0	0	0	0	0	0	0	0
PD	0	0	0	0	0	0	0	0	0
Fund Totals:	\$240	\$0	\$100	\$0	\$968	\$6,452	\$7,760	\$7,190	\$570

Sidewalk, North Middleton Road, Middleton

Key #: 14343

Requesting Agency: City of Middleton

Project Year: 2015

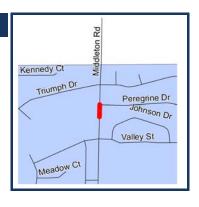
Total Previous Expenditures: \$0
Total Programmed Cost: \$60

Total Cost (Previous + Programmed): \$60

Project Description: This project will install sidewalks along North Middleton Road on the west

side, from Triumph Drive south 225 feet to connect to sidewalks existing along Mountain View subdivision across the street from Mill Creek Elementary

School.



							1		
Cost Year	Preliminary Engineering	Preliminary Engineering Consulting	Right- of-Way	Utilities	Construction Engineering	Construction	Total	Federal Share	Local Share
2014	0	8	0	0	0	0	8	6	2
2015	0	0	0	0	0	52	52	42	10
2016	0	0	0	0	0	0	0	0	0
2017	0	0	0	0	0	0	0	0	0
2018	0	0	0	0	0	0	0	0	0
PD	0	0	0	0	0	0	0	0	0
Fund Totals:	\$0	\$8	\$0	\$0	\$0	\$52	\$60	\$48	\$12

Signal Timing Improvements, ACHD

Key #: 13491

Requesting Agency: ACHD Project Year: 2014

Total Previous Expenditures: \$28
Total Programmed Cost: \$200

Total Cost (Previous + Programmed): \$228

Project Description: Signal timing improvements for traffic safety at: Federal Way from Protest

Road to Gowen Road; Franklin Road, Maple Grove Road to Eagle Road; Overland Road, Cloverdale Road to Overland Park; Overland Road, Meridian

Road to Eagle Road.



Funding So	ource: HSIP (Local)			Local Match	: 7.34% Fun	ding Alloc	ation: Other - Not Classified
Cost Year	Preliminary Engineering	Preliminary Engineering Consulting	Right- of-Way	Utilities	Construction Engineering	Construction	Total	Federal Local Share Share
2014	0	200	0	0	0	0	200	185 15
2015	0	0	0	0	0	0	0	0 0
2016	0	0	0	0	0	0	0	0 0
2017	0	0	0	0	0	0	0	0 0
2018	0	0	0	0	0	0	0	0 0
PD	0	0	0	0	0	0	0	0 0
Fund Totals:	\$0	\$200	\$0	\$0	\$0	\$0	\$200	\$185 \$15

Signal Timing Plan Update, ACHD

Key # : 13955

Requesting Agency: ACHD

Project Year: 2015

Total Previous Expenditures: \$0
Total Programmed Cost: \$193


Total Cost (Previous + Programmed): \$193

Project Description: Update signal timing on nine (9) corridor sections to improve mobility and

increase safety. Signal timing improvements will occur on sections of Park

Center Blvd., Orchard Rd., Curtis Rd., and numerous intersections

surrounding Boise Towne Square Mall.



	341	Touriding Dois	CIOWIIC	oqual c ivii	un.				
unding So	ource: HSIP (Local)			Local Match	: 7.34% Fun	ding Alloca	tion: 100 % Road	
Cost Year	Preliminary Engineering	Preliminary Engineering Consulting	Right- of-Way	Utilities	Construction Engineering	Construction	Total	Federal Share	Local Share
2014	1	0	0	0	0	0	1	1	0
2015	0	7	0	0	0	185	192	178	14
2016	0	0	0	0	0	0	0	0	0
2017	0	0	0	0	0	0	0	0	0
2018	0	0	0	0	0	0	0	0	0
PD	0	0	0	0	0	0	0	0	0
Fund Totals:	\$1	\$7	\$0	\$0	\$0	\$185	\$193	\$179	\$14

South Cemetery Road, SH-44 to Willow Creek, Middleton

Key #: 12048

Requesting Agency: City of Middleton

Project Year: 2018

Total Previous Expenditures: \$472 Total Programmed Cost: \$2,870

Total Cost (Previous + Programmed): \$3,342

Project Description: Construct a new 0.284 mile roadway segment linking SH-44 and Middleton

Road by way of Sawtooth Lake Drive in Middleton.



Funding So	ource: Local F	Participating			Local Match	: 100.00% Fun	ding Allocat	ion: 100 % Road	k
Cost Year	Preliminary Engineering	Preliminary Engineering Consulting	Right- of-Way	Utilities	Construction Engineering	Construction	Total	Federal Share	Local Share
2014	0	0	0	0	0	0	0	0	0
2015	0	0	500	0	0	0	500	0	500
2016	0	0	0	0	0	0	0	0	0
2017	0	0	0	0	0	0	0	0	0
2018	0	0	0	0	0	0	0	0	0
PD	0	0	0	0	0	0	0	0	0
Fund Totals:	\$0	\$0	\$500	\$0	\$0	\$0	\$500	\$0	\$500

Funding So	ource: STP-U				Local Match	: 7.34% Fun	ding Alloca	ntion: 100 % Road	
Cost Year	Preliminary Engineering	Preliminary Engineering Consulting	Right- of-Way	Utilities	Construction Engineering	Construction	Total	Federal Share	Local Share
2014	0	0	0	0	0	0	0	0	0
2015	0	0	0	0	0	0	0	0	0
2016	0	0	0	0	0	0	0	0	0
2017	0	0	0	0	0	0	0	0	0
2018	0	0	0	0	310	2,060	2,370	2,196	174
PD	0	0	0	0	0	0	0	0	0
Fund Totals:	\$0	\$0	\$0	\$0	\$310	\$2,060	\$2,370	\$2,196	\$174

South Orchard Access Road, Railroad Crossing, Ada County

Key #: 12360

Requesting Agency: Joint ITD/ACHD

Project Year: 2015

Total Previous Expenditures: \$10
Total Programmed Cost: \$305

Total Cost (Previous + Programmed): \$315

Project Description: Add a railroad gate and signal at the South Orchard Access Road.



Funding So	ource: Safety	- SAFETEA-L	.U Rail		Local Match	: 0.00% Fun	ding Alloca	tion: Other - Not	Classified
Cost Year	Preliminary Engineering	Preliminary Engineering Consulting	Right- of-Way	Utilities	Construction Engineering	Construction	Total	Federal Share	Local Share
2014	0	0	0	0	0	55	55	55	0
2015	0	0	0	0	0	250	250	250	0
2016	0	0	0	0	0	0	0	0	0
2017	0	0	0	0	0	0	0	0	0
2018	0	0	0	0	0	0	0	0	0
PD	0	0	0	0	0	0	0	0	0
Fund Totals:	\$0	\$0	\$0	\$0	\$0	\$305	\$305	\$305	\$0

State Highways, Pavement Striping - FY2016

Key # : 13023

Requesting Agency: ITD Project Year: 2016

Total Previous Expenditures: \$0
Total Programmed Cost: \$314

Total Cost (Previous + Programmed): \$314

Project Description: Restripe state highways in District 3. Total costs = \$314,000.00 (26% Ada

County, 19% Canyon County, 41% Elmore County, 14% Payette County).



Funding So	ource: Traffic	Operations			Local Match	: 0.00% Fun	ding Alloc	ation: 100 % Road
Cost Year	Preliminary Engineering	Preliminary Engineering Consulting	Right- of-Way	Utilities	Construction Engineering	Construction	Total	Federal Local Share Share
2014	5	0	0	0	0	0	5	5 0
2015	0	0	0	0	0	0	0	0 0
2016	0	0	0	0	22	287	309	309 0
2017	0	0	0	0	0	0	0	0 0
2018	0	0	0	0	0	0	0	0 0
PD	0	0	0	0	0	0	0	0 0
Fund Totals:	\$5	\$0	\$0	\$0	\$22	\$287	\$314	\$314 \$0

State Street and Collister Drive Intersection, ACHD

Key #: 13481

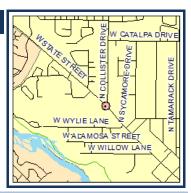
Requesting Agency: ACHD

Project Year: 2017

Total Previous Expenditures: \$540
Total Programmed Cost: \$5,470

Total Cost (Previous + Programmed): \$6,010

Project Description: Intersection improvements at State Street and Collister Drive.



unding So	ource: STP-TN	ЛΑ			Local Match	: 7.34% Fun	ding Alloca	tion: 100 % Road	
Cost Year	Preliminary Engineering	Preliminary Engineering Consulting	Right- of-Way	Utilities	Construction Engineering	Construction	Total	Federal Share	Local Share
2014	0	320	0	0	0	0	320	297	23
2015	0	0	385	0	0	0	385	357	28
2016	0	0	125	0	0	0	125	116	9
2017	0	0	0	0	610	4,030	4,640	4,299	341
2018	0	0	0	0	0	0	0	0	0
PD	0	0	0	0	0	0	0	0	0
Fund Totals:	\$0	\$320	\$510	\$0	\$610	\$4,030	\$5,470	\$5,069	\$401

State Street ITS, SH-16 to 23rd Street, Boise, ACHD

Key #: 12366

Requesting Agency: ACHD

Project Year: 2015

Total Previous Expenditures:
Total Programmed Cost: (\$208)
Total Cost (Previous + Programmed):

Project Description: Install intelligent transportation system (ITS) devices on State Street,

including closed circuit television cameras, speed detection systems, fiber optic communications cable, dynamic message signs, upgraded traffic signal

controllers, and re-time traffic signals.



unding So	ource: STP-TN	MΑ			Local Match	: 7.34% Fun	ding Alloc	ation:	
Cost Year	Preliminary Engineering	Preliminary Engineering Consulting	Right- of-Way	Utilities	Construction Engineering	Construction	Total	Federal Share	Local Share
2014	0	0	0	0	0	0	0	0	0
2015	-5	-9	0	0	-8	-186	-208	-193	-15
2016	0	0	0	0	0	0	0	0	0
2017	0	0	0	0	0	0	0	0	0
2018	0	0	0	0	0	0	0	0	0
PD	0	0	0	0	0	0	0	0	0
Fund Totals:	(\$5)	(\$9)	\$0	\$0	(\$8)	(\$186)	(\$208)	(\$193)	(\$15)

Swan Falls Road Shoulder Widening, Kuna - FY2012

Key #: 13518

Requesting Agency: ACHD

Project Year: 2014

Total Previous Expenditures: \$170 **Total Programmed Cost:** \$530

Total Cost (Previous + Programmed): \$700

Project Description: This project will construct three miles of five-foot shoulders along Swan Falls

Road from Poen Road to Initial Point to provide safe walking, bicycling and vehicle pull-offs with funds though the National Scenic Byways Program.



			·									
Fun	iding Sc	ource: FHWA	Discretionar	у		Local Match	: 20.00% Fun	ding Alloca	ition: 100 % Alterr	native		
	Cost Year	Preliminary Engineering	Preliminary Engineering Consulting	Right- of-Way	Utilities	Construction Engineering	Construction	Total	Federal Share	Local Share		
	2014	0	0	0	0	44	399	443	354	89		
	2015	0	0	0	0	0	0	0	0	0		
	2016	0	0	0	0	0	0	0	0	0		
	2017	0	0	0	0	0	0	0	0	0		
	2018	0	0	0	0	0	0	0	0	0		
	PD	0	0	0	0	0	0	0	0	0		
	Fund Totals:	\$0	\$0	\$0	\$0	\$44	\$399	\$443	\$354	\$89		

unding So	ource: Local P	Participating			Local Match	: 100.00% Fun	ding Alloca	ation: 100 % Alteri	native
Cost Year	Preliminary Engineering	Preliminary Engineering Consulting	Right- of-Way	Utilities	Construction Engineering	Construction	Total	Federal Share	Local Share
2014	0	0	0	0	0	87	87	0	87
2015	0	0	0	0	0	0	0	0	0
2016	0	0	0	0	0	0	0	0	0
2017	0	0	0	0	0	0	0	0	0
2018	0	0	0	0	0	0	0	0	0
PD	0	0	0	0	0	0	0	0	0
Fund Totals:	\$0	\$0	\$0	\$0	\$0	\$87	\$87	\$0	\$87

Three Cities ITS

Key #: 08821

Requesting Agency: ACHD

Project Year: 2014

Total Previous Expenditures: \$3,739 **Total Programmed Cost:** \$2,289

Total Cost (Previous + Programmed): \$6,028

Project Description: Project will select and install adaptive signal technology to enhance travel

capacity, reduce congestion, and accommodate future demand on the river crossings in the area bounded by SH-44, SH-55 (Eagle Road), and US 20/26

(Chinden Boulevard).



Adaptive Signal Technology

Funding So	ource: High P	riority - SAFI	ETEA-LU		Local Match: 7.34% Funding Allocation: Other - Not Classified						
Cost Year	Preliminary Engineering	Preliminary Engineering Consulting	Right- of-Way	Utilities	Construction Engineering	Construction	Total	Federal Local Share Share			
2014	0	0	0	0	300	1,989	2,289	2,121 168			
2015	0	0	0	0	0	0	0	0 0			
2016	0	0	0	0	0	0	0	0 0			
2017	0	0	0	0	0	0	0	0 0			
2018	0	0	0	0	0	0	0	0 0			
PD	0	0	0	0	0	0	0	0 0			
Fund Totals:	\$0	\$0	\$0	\$0	\$300	\$1,989	\$2,289	\$2,121 \$168			

Funding So	ource: STP-TN	ЛΑ			Local Match: 7.34% Funding Allocation: Other - Not Classified						
Cost Year	Preliminary Engineering	Preliminary Engineering Consulting	Right- of-Way	Utilities	Construction Engineering	Construction	Total	Federal Share	Local Share		
2014	0	0	0	0	0	0	0	0	0		
2015	0	0	0	0	0	0	0	0	0		
2016	0	0	0	0	0	0	0	0	0		
2017	0	0	0	0	0	0	0	0	0		
2018	0	0	0	0	0	0	0	0	0		
PD	0	0	0	0	0	0	0	0	0		
Fund Totals:	\$0	\$0	\$0	\$0	\$0	\$0	\$0	\$0	\$0		

Transit - Accessible Vehicles, Vehicle Sharing Pool, Boise

Key # : T311

Requesting Agency: Valley Regional Transit

Project Year: 2015

Total Previous Expenditures: \$0
Total Programmed Cost: \$120

Total Cost (Previous + Programmed): \$120

Project Description: Provide accessible vehicles for the vehicle sharing pool that will be used by

members of the vehicle sharing program. Project uses FY2014 funding.

(Federal = \$96,000)

			<u> </u>			00.000/		400.0/ 11-	45
unding So	ource: FTA 53	39 LU			Local Match	: 20.00% Fun	ding Alloc	ation: 100 % Alteri	native
Cost Year	Preliminary Engineering	Preliminary Engineering Consulting	Right- of-Way	Utilities	Construction Engineering	Construction	Total	Federal Share	Local Share
2014	0	0	0	0	0	0	0	0	0
2015	0	0	0	0	0	120	120	96	24
2016	0	0	0	0	0	0	0	0	0
2017	0	0	0	0	0	0	0	0	0
2018	0	0	0	0	0	0	0	0	0
PD	0	0	0	0	0	0	0	0	0
Fund Totals:	\$0	\$0	\$0	\$0	\$0	\$120	\$120	\$96	\$24

Transit - Accessible Vehicles, Vehicle Sharing Pool, Nampa

Key #: T312

Requesting Agency: City of Nampa

Project Year: 2015

Total Previous Expenditures: \$0
Total Programmed Cost: \$120

Total Cost (Previous + Programmed): \$120

Project Description: Provide accessible vehicles for the vehicle sharing pool that will be used by

members of the vehicle sharing program. Project uses FY2013 and FY2014

funding. (Federal = \$96,000)

		5 \		,					
ınding So	ource: FTA 53	39 SU			Local Match	: 20.00% Fun	ding Alloc	ation: 100 % Road	
Cost Year	Preliminary Engineering	Preliminary Engineering Consulting	Right- of-Way	Utilities	Construction Engineering	Construction	Total	Federal Share	Local Share
2014	0	0	0	0	0	0	0	0	0
2015	0	0	0	0	0	120	120	96	24
2016	0	0	0	0	0	0	0	0	0
2017	0	0	0	0	0	0	0	0	0
2018	0	0	0	0	0	0	0	0	0
PD	0	0	0	0	0	0	0	0	0
Fund Totals:	\$0	\$0	\$0	\$0	\$0	\$120	\$120	\$96	\$24

Transit - Acquisition of Service Admin. And Implementation, Nampa - FY20

Key #: 14220

Requesting Agency: Valley Regional Transit

Project Year: 2014

Total Previous Expenditures: \$0
Total Programmed Cost: \$125

Total Cost (Previous + Programmed): \$125

Project Description: Provide administration and implementation of acquisition of service in the

Nampa Urbanized Area.



Funding So	ource: FTA 53	10 SU			Local Match: 20.00% Funding Allocation: 100 % Alternative						
Cost Year	Preliminary Engineering	Preliminary Engineering Consulting	Right- of-Way	Utilities	Construction Engineering	Construction	Total	Federal Share	Local Share		
2014	0	0	0	0	0	125	125	100	25		
2015	0	0	0	0	0	0	0	0	0		
2016	0	0	0	0	0	0	0	0	0		
2017	0	0	0	0	0	0	0	0	0		
2018	0	0	0	0	0	0	0	0	0		
PD	0	0	0	0	0	0	0	0	0		
Fund Totals:	\$0	\$0	\$0	\$0	\$0	\$125	\$125	\$100	\$25		

Transit - Acquisition of Service Canyon County, Nampa

Key #: T309

Requesting Agency: Valley Regional Transit

Project Year: 2015

Total Previous Expenditures: \$0
Total Programmed Cost: \$61

Total Cost (Previous + Programmed): \$61

Project Description: Provide administration and implementation of acquisition of service in Canyon

County, with service to the Nampa Urbanized Area. These funds pay only for the services that travel within the urbanized area. Service outside the urbanized area will be paid by Parma Senior Center and others. Project uses

FY2014 funding. (Federal = \$49,000)

		<u> </u>	`		,						
Funding So	ource: FTA 53	310 LU			Local Match: 20.00% Funding Allocation: 100 % Alternative						
Cost Year	Preliminary Engineering	Preliminary Engineering Consulting	Right- of-Way	Utilities	Construction Engineering	Construction	Total	Federal Share	Local Share		
2014	0	0	0	0	0	0	0	0	0		
2015	0	0	0	0	0	61	61	49	12		
2016	0	0	0	0	0	0	0	0	0		
2017	0	0	0	0	0	0	0	0	0		
2018	0	0	0	0	0	0	0	0	0		
PD	0	0	0	0	0	0	0	0	0		
Fund Totals:	\$0	\$0	\$0	\$0	\$0	\$61	\$61	\$49	\$12		

Transit - Acquisition of Service Kuna and Star

Key # : T306

Requesting Agency: Valley Regional Transit

Project Year: 2015

Total Previous Expenditures: \$0 Total Programmed Cost: \$39

Total Cost (Previous + Programmed): \$39

Project Description: Provide administration and implementation of acquisition of service in the

cities of Kuna and Star, with service to the Boise Urbanized Area. Project uses

FY2013 and FY2014 funding. (Federal = \$31,000)

	1 12	2013 4114 1 120	714 Tulluli	ig. (i cuci	$a_1 = 451,000$				
ınding So	ource: FTA 53	10 LU			Local Match	: 20.00% Fun	ding Alloca	tion: 100 % Alter	native
Cost Year	Preliminary Engineering	Preliminary Engineering Consulting	Right- of-Way	Utilities	Construction Engineering	Construction	Total	Federal Share	Local Share
2014	0	0	0	0	0	0	0	0	0
2015	0	0	0	0	0	39	39	31	8
2016	0	0	0	0	0	0	0	0	0
2017	0	0	0	0	0	0	0	0	0
2018	0	0	0	0	0	0	0	0	0
PD	0	0	0	0	0	0	0	0	0
Fund Totals:	\$0	\$0	\$0	\$0	\$0	\$39	\$39	\$31	\$8

Transit - Acquisition of Service, Eagle and Meridian

Key #: 12802

Fund

Totals:

Requesting Agency: Valley Regional Transit

Project Year: 2015

Total Previous Expenditures: \$0 Total Programmed Cost: \$261

Total Cost (Previous + Programmed): \$261

Project Description: Provide administration and implementation of purchase of service in the cities

\$0

of Eagle and Meridian for service in the Boise Urbanized Area. (Federal

	sha	re= \$209,000)						
Funding So	ource: FTA 53	10 LU			Local Match	: 20.00% Fun	ding Allo	cation: 100 % Altern	ative
Cost Year	Preliminary Engineering	Preliminary Engineering Consulting	Right- of-Way	Utilities	Construction Engineering	Construction	Total	Federal Share	Local Share
2014	0	0	0	0	0	0	0	0	0
2015	0	0	0	0	0	261	261	209	52
2016	0	0	0	0	0	0	0	0	0
2017	0	0	0	0	0	0	0	0	0
2018	0	0	0	0	0	0	0	0	0
PD	0	0	0	0	0	0	0	0	0



\$209

\$261

\$261

\$52

Transit - Associated Capital Enhancements, Boise - FY2015

Key #: 12789

Requesting Agency: Valley Regional Transit

Project Year: 2015


Total Previous Expenditures: \$0
Total Programmed Cost: \$265

Total Cost (Previous + Programmed): \$265

Project Description: Provide enhancements including shelters, benches, lighting, landing pads,

waste disposal, bicycle benches, or information posing in the Boise Urbanized

Area.



Funding So	ource: FTA 53	07 LU			Local Match: 20.00% Funding Allocation: 100 % Alternative						
Cost Year	Preliminary Engineering	Preliminary Engineering Consulting	Right- of-Way	Utilities	Construction Engineering	Construction	Total	Federal Lo Share Sh	cal are		
2014	0	0	0	0	0	0	0	0	0		
2015	0	0	0	0	0	265	265	212 5	i3		
2016	0	0	0	0	0	0	0	0	0		
2017	0	0	0	0	0	0	0	0	0		
2018	0	0	0	0	0	0	0	0	0		
PD	0	0	0	0	0	0	0	0	0		
Fund Totals:	\$0	\$0	\$0	\$0	\$0	\$265	\$265	\$212 \$5	53		

Transit - Associated Capital Enhancements, Boise - FY2017

Key #: 13783

Requesting Agency: Valley Regional Transit

Project Year: 2017

Total Previous Expenditures: \$0
Total Programmed Cost: \$200

Total Cost (Previous + Programmed): \$200

Project Description: Enchancement including shelters. Benches, lighting, landing pads, waste

disposal, bike racks or information postings in the Boise Urbanized Area.



Funding So	ource: FTA 53	07 LU			Local Match	: 20.00% Fun	ding Allocat	t ion: 100 % Altern	native
Cost Year	Preliminary Engineering	Preliminary Engineering Consulting	Right- of-Way	Utilities	Construction Engineering	Construction	Total	Federal Share	Local Share
2014	0	0	0	0	0	0	0	0	0
2015	0	0	0	0	0	0	0	0	0
2016	0	0	0	0	0	0	0	0	0
2017	0	0	0	0	0	200	200	160	40
2018	0	0	0	0	0	0	0	0	0
PD	0	0	0	0	0	0	0	0	0
Fund Totals:	\$0	\$0	\$0	\$0	\$0	\$200	\$200	\$160	\$40

Transit - Associated Capital Enhancements, Boise - FY2018

Key #: 14223

Requesting Agency: Valley Regional Transit

Project Year: 2018

Total Previous Expenditures: \$0
Total Programmed Cost: \$400

Total Cost (Previous + Programmed): \$400

Project Description: Provide capital improvemetns at park and ride lots and bus stops in the Boise

Urbanized Area.



Funding So	ource: FTA 53	07 LU			Local Match	: 20.00% Fun	ding Alloca	ition: 100 % Altern	native
Cost Year	Preliminary Engineering	Preliminary Engineering Consulting	Right- of-Way	Utilities	Construction Engineering	Construction	Total	Federal Share	Local Share
2014	0	0	0	0	0	0	0	0	0
2015	0	0	0	0	0	0	0	0	0
2016	0	0	0	0	0	0	0	0	0
2017	0	0	0	0	0	0	0	0	0
2018	0	0	0	0	0	400	400	320	80
PD	0	0	0	0	0	0	0	0	0
Fund Totals:	\$0	\$0	\$0	\$0	\$0	\$400	\$400	\$320	\$80

Transit - Associated Capital Enhancements, Nampa - FY2014

Key #: 12778

Requesting Agency: Valley Regional Transit

Project Year: 2015

Total Previous Expenditures: \$0
Total Programmed Cost: \$144

Total Cost (Previous + Programmed): \$144

Project Description: Provide enhancements including shelters, benches, lighting, landing pads,

waste disposal, bicycle racks, or information posting in the Nampa Urbanized



Funding So	ource: FTA 53	07 SU			Local Match	: 20.00% Fun	ding Alloc	cation: 100 % Alternative	
Cost Year	Preliminary Engineering	Preliminary Engineering Consulting	Right- of-Way	Utilities	Construction Engineering	Construction	Total	Federal Loca Share Shar	
2014	0	0	0	0	0	0	0	0 0	
2015	0	0	0	0	0	144	144	115 29	
2016	0	0	0	0	0	0	0	0 0	
2017	0	0	0	0	0	0	0	0 0	
2018	0	0	0	0	0	0	0	0 0	
PD	0	0	0	0	0	0	0	0 0	
Fund Totals:	\$0	\$0	\$0	\$0	\$0	\$144	\$144	\$115 \$29	

Transit - Associated Capital Enhancements, Nampa - FY2015

Key #: 14260

Requesting Agency: Valley Regional Transit

Project Year: 2015

Total Previous Expenditures: \$0
Total Programmed Cost: \$200

Total Cost (Previous + Programmed): \$200

Project Description: Provide capital improvements at park and ride lots and bus stops in the

Nampa Urbanized Area.



unding So	ource: FTA 53	07 SU			Local Match: 20.00% Funding Allocation: 100 % Alternative						
Cost Year	Preliminary Engineering	Preliminary Engineering Consulting	Right- of-Way	Utilities	Construction Engineering	Construction	Total	Federal Share	Local Share		
2014	0	0	0	0	0	0	0	0	0		
2015	0	0	0	0	0	200	200	160	40		
2016	0	0	0	0	0	0	0	0	0		
2017	0	0	0	0	0	0	0	0	0		
2018	0	0	0	0	0	0	0	0	0		
PD	0	0	0	0	0	0	0	0	0		
Fund Totals:	\$0	\$0	\$0	\$0	\$0	\$200	\$200	\$160	\$40		

Transit - Associated Capital Enhancements, Nampa - FY2017

Key #: 14259

Requesting Agency: Valley Regional Transit

Project Year: 2017

Total Previous Expenditures: \$0
Total Programmed Cost: \$200

Total Cost (Previous + Programmed): \$200

Project Description: Provide capital improvements at park and ride lots and bus stops in the

Nampa Urbanized Area.



unding So	ource: FTA 53	07 SU			Local Match	: 20.00% Fun	ding Alloc	ation: 100 % Alterna	ative
Cost Year	Preliminary Engineering	Preliminary Engineering Consulting	Right- of-Way	Utilities	Construction Engineering	Construction	Total	Federal Share	Local Share
2014	0	0	0	0	0	0	0	0	0
2015	0	0	0	0	0	0	0	0	0
2016	0	0	0	0	0	0	0	0	0
2017	0	0	0	0	0	200	200	160	40
2018	0	0	0	0	0	0	0	0	0
PD	0	0	0	0	0	0	0	0	0
Fund Totals:	\$0	\$0	\$0	\$0	\$0	\$200	\$200	\$160	\$40

Transit - Associated Capital Enhancements, Nampa - FY2018

Key #: 14258

Requesting Agency: Valley Regional Transit

Project Year: 2018

Total Previous Expenditures: \$0
Total Programmed Cost: \$100

Total Cost (Previous + Programmed): \$100

Project Description: Provide capital improvements at park and ride lots and bus stops in the

Nampa Urbanized Area.



Funding So	ource: FTA 53	07 SU			Local Match: 20.00% Funding Allocation: 100 % Alternative						
Cost Year	Preliminary Engineering	Preliminary Engineering Consulting	Right- of-Way	Utilities	Construction Engineering	Construction	Total	Federal Share	Local Share		
2014	0	0	0	0	0	0	0	0	0		
2015	0	0	0	0	0	0	0	0	0		
2016	0	0	0	0	0	0	0	0	0		
2017	0	0	0	0	0	0	0	0	0		
2018	0	0	0	0	0	100	100	80	20		
PD	0	0	0	0	0	0	0	0	0		
Fund Totals:	\$0	\$0	\$0	\$0	\$0	\$100	\$100	\$80	\$20		

Transit - Associated Capital Improvements, Boise - FY2014

Key #: 14226

Requesting Agency: Valley Regional Transit

Project Year: 2014

Total Previous Expenditures: \$0
Total Programmed Cost: \$248

Total Cost (Previous + Programmed): \$248

Project Description: Provide capital facility and equipment improvements in the Boise Urbanized



unding So	ource: FTA 53	07 LU			Local Match	: 20.00% Fun	ding Alloca	ation: 100 % Alterr	native
Cost Year	Preliminary Engineering	Preliminary Engineering Consulting	Right- of-Way	Utilities	Construction Engineering	Construction	Total	Federal Share	Local Share
2014	0	0	0	0	0	248	248	198	50
2015	0	0	0	0	0	0	0	0	0
2016	0	0	0	0	0	0	0	0	0
2017	0	0	0	0	0	0	0	0	0
2018	0	0	0	0	0	0	0	0	0
PD	0	0	0	0	0	0	0	0	0
Fund Totals:	\$0	\$0	\$0	\$0	\$0	\$248	\$248	\$198	\$50

Transit - Associated Capital Improvements, Boise - FY2015

Key # : 14262

Requesting Agency: Valley Regional Transit

Project Year: 2015

Total Previous Expenditures: \$0
Total Programmed Cost: \$579

Total Cost (Previous + Programmed): \$579

Project Description: Provide capital facility and equipment improvements in the Boise Urbanized

Area.



Funding So	ource: FTA 53	07 LU			Local Match: 20.00% Funding Allocation: 100 % Alternative					
Cost Year	Preliminary Engineering	Preliminary Engineering Consulting	Right- of-Way	Utilities	Construction Engineering	Construction	Total	Federal Share	Local Share	
2014	0	0	0	0	0	0	0	0	0	
2015	0	0	0	0	0	579	579	463	116	
2016	0	0	0	0	0	0	0	0	0	
2017	0	0	0	0	0	0	0	0	0	
2018	0	0	0	0	0	0	0	0	0	
PD	0	0	0	0	0	0	0	0	0	
Fund Totals:	\$0	\$0	\$0	\$0	\$0	\$579	\$579	\$463	\$116	

Transit - Associated Capital Improvements, Boise - FY2016

Key #: 14263

Requesting Agency: Valley Regional Transit

Project Year: 2016

Total Previous Expenditures: \$0
Total Programmed Cost: \$768

Total Cost (Previous + Programmed): \$768

Project Description: Provide capital facility and equipment improvements in the Boise Urbanized



unding So	ource: FTA 53	07 LU			Local Match	: 20.00% Fun	ding Alloca	ition: 100 % Alteri	native
Cost Year	Preliminary Engineering	Preliminary Engineering Consulting	Right- of-Way	Utilities	Construction Engineering	Construction	Total	Federal Share	Local Share
2014	0	0	0	0	0	0	0	0	0
2015	0	0	0	0	0	0	0	0	0
2016	0	0	0	0	0	768	768	614	154
2017	0	0	0	0	0	0	0	0	0
2018	0	0	0	0	0	0	0	0	0
PD	0	0	0	0	0	0	0	0	0
Fund Totals:	\$0	\$0	\$0	\$0	\$0	\$768	\$768	\$614	\$154

Transit - Associated Capital Improvements, Boise - FY2017

Key # : 14264

Requesting Agency: Valley Regional Transit

Project Year: 2017

Total Previous Expenditures: \$0
Total Programmed Cost: \$463

Total Cost (Previous + Programmed): \$463

Project Description: Provide capital facility and equipment improvements in the Boise Urbanized

Area.



Funding So	ource: FTA 53	07 LU			Local Match: 20.00% Funding Allocation: 100 % Alternative						
Cost Year	Preliminary Engineering	Preliminary Engineering Consulting	Right- of-Way	Utilities	Construction Engineering	Construction	Total	Federal Share	Local Share		
2014	0	0	0	0	0	0	0	0	0		
2015	0	0	0	0	0	0	0	0	0		
2016	0	0	0	0	0	0	0	0	0		
2017	0	0	0	0	0	463	463	370	93		
2018	0	0	0	0	0	0	0	0	0		
PD	0	0	0	0	0	0	0	0	0		
Fund Totals:	\$0	\$0	\$0	\$0	\$0	\$463	\$463	\$370	\$93		

Transit - Associated Capital Improvements, Boise - FY2018

Key #: 14265

Requesting Agency: Valley Regional Transit

Project Year: 2018

Total Previous Expenditures: \$0
Total Programmed Cost: \$753

Total Cost (Previous + Programmed): \$753

Project Description: Provide capital facility and equipment improvements in the Boise Urbanized



Funding So	ource: FTA 53	07 LU			Local Match	: 20.00% Fun	ding Alloc	ation: 100 % Alternative	
Cost Year	Preliminary Engineering	Preliminary Engineering Consulting	Right- of-Way	Utilities	Construction Engineering	Construction	Total	Federal Local Share Share	
2014	0	0	0	0	0	0	0	0 0	
2015	0	0	0	0	0	0	0	0 0	
2016	0	0	0	0	0	0	0	0 0	
2017	0	0	0	0	0	0	0	0 0	
2018	0	0	0	0	0	753	753	602 151	
PD	0	0	0	0	0	0	0	0 0	
Fund Totals:	\$0	\$0	\$0	\$0	\$0	\$753	\$753	\$602 \$151	

Transit - Associated Capital Improvements, Nampa - FY2013

Key #: 12760

Requesting Agency: Joint City of Nampa/Valley Regional Transit

Project Year: 2015

Total Previous Expenditures: \$0
Total Programmed Cost: \$891

Total Cost (Previous + Programmed): \$891

Project Description: Provide enhancements including sidewalk enhancements, bicycle facility

enhancements, shelters, benches, lighting, landing pads, waste disposal, bicycle racks, or information posting in the Nampa Urbanized Area. Project also includes three bicycles/pedestrian improvement projects in the City of

Nampa. (Federal = \$713,000)



		•		•							
unding So	ource: FTA 53	807 SU			Local Match: 20.00% Funding Allocation: 100 % Alternative						
Cost Year	Preliminary Engineering	Preliminary Engineering Consulting	Right- of-Way	Utilities	Construction Engineering	Construction	Total	Federal Share	Local Share		
2014	0	0	0	0	0	0	0	0	0		
2015	0	0	0	0	0	891	891	713	178		
2016	0	0	0	0	0	0	0	0	0		
2017	0	0	0	0	0	0	0	0	0		
2018	0	0	0	0	0	0	0	0	0		
PD	0	0	0	0	0	0	0	0	0		
Fund Totals:	\$0	\$0	\$0	\$0	\$0	\$891	\$891	\$713	\$178		

Transit - Associated Capital Improvements, Nampa - FY2015

Key #: 12795

Requesting Agency: Valley Regional Transit

Project Year: 2015

Total Previous Expenditures: \$0
Total Programmed Cost: \$540

Total Cost (Previous + Programmed): \$540

Project Description: Provide enhancements including shelters, benches, lighting, landing pads,

waste disposal, bicycle racks, or information posting in the Nampa Urbanized



Funding So	ource: FTA 53	07 SU			Local Match: 20.00% Funding Allocation: 100 % Alternative							
Cost Year	Preliminary Engineering	Preliminary Engineering Consulting	Right- of-Way	Utilities	Construction Engineering	Construction	Total	Federal Local Share Share				
2014	0	0	0	0	0	0	0	0 0				
2015	0	0	0	0	0	540	540	432 108				
2016	0	0	0	0	0	0	0	0 0				
2017	0	0	0	0	0	0	0	0 0				
2018	0	0	0	0	0	0	0	0 0				
PD	0	0	0	0	0	0	0	0 0				
Fund Totals:	\$0	\$0	\$0	\$0	\$0	\$540	\$540	\$432 \$108				

Transit - Associated Capital Improvements, Nampa - FY2017

Key #: 13213

Requesting Agency: Valley Regional Transit

Project Year: 2017


Total Previous Expenditures: \$0
Total Programmed Cost: \$130

Total Cost (Previous + Programmed): \$130

Project Description: Provide enhancements including shelters, benches, lighting, landing pads,

waste disposal, bicycle racks, or information posting in the Nampa Urbanized

Area.



unding So	ource: FTA 53	07 SU			Local Match: 20.00% Funding Allocation: 100 % Alternative						
Cost Year	Preliminary Engineering	Preliminary Engineering Consulting	Right- of-Way	Utilities	Construction Engineering	Construction	Total	Federal Share	Local Share		
2014	0	0	0	0	0	0	0	0	0		
2015	0	0	0	0	0	0	0	0	0		
2016	0	0	0	0	0	0	0	0	0		
2017	0	0	0	0	0	130	130	104	26		
2018	0	0	0	0	0	0	0	0	0		
PD	0	0	0	0	0	0	0	0	0		
Fund Totals:	\$0	\$0	\$0	\$0	\$0	\$130	\$130	\$104	\$26		

Transit - Associated Capital Improvements, Nampa - FY2017

Key #: 13784

Requesting Agency: Valley Regional Transit

Project Year: 2017

Total Previous Expenditures: \$0
Total Programmed Cost: \$300

Total Cost (Previous + Programmed): \$300

Project Description: Enchancements including shelters, benches, lighting, landing pads, waste

disposal, bike racks or information postings in the Nampa Urbanized Area.



Funding So	ource: FTA 53	07 SU			Local Match	: 20.00% Fun	ding Alloc	ation: 100 % Alterna	ative
Cost Year	Preliminary Engineering	Preliminary Engineering Consulting	Right- of-Way	Utilities	Construction Engineering	Construction	Total	Federal Share	Local Share
2014	0	0	0	0	0	0	0	0	0
2015	0	0	0	0	0	0	0	0	0
2016	0	0	0	0	0	0	0	0	0
2017	0	0	0	0	0	300	300	240	60
2018	0	0	0	0	0	0	0	0	0
PD	0	0	0	0	0	0	0	0	0
Fund Totals:	\$0	\$0	\$0	\$0	\$0	\$300	\$300	\$240	\$60

Transit - Associated Capital Improvements, Nampa - FY2018

Key #: 14224

Requesting Agency: Valley Regional Transit

Project Year: 2018

Total Previous Expenditures: \$0
Total Programmed Cost: \$60

Total Cost (Previous + Programmed): \$60

Project Description: Provide capital facility and equipment improvements in the Nampa Urbanized

Area.



Funding So	ource: FTA 53	07 SU			Local Match: 20.00% Funding Allocation: 100 % Alternative						
Cost Year	Preliminary Engineering	Preliminary Engineering Consulting	Right- of-Way	Utilities	Construction Engineering	Construction	Total	Federal Share	Local Share		
2014	0	0	0	0	0	0	0	0	0		
2015	0	0	0	0	0	0	0	0	0		
2016	0	0	0	0	0	0	0	0	0		
2017	0	0	0	0	0	0	0	0	0		
2018	0	0	0	0	0	60	60	48	12		
PD	0	0	0	0	0	0	0	0	0		
Fund Totals:	\$0	\$0	\$0	\$0	\$0	\$60	\$60	\$48	\$12		

Transit - Bicycle and Pedestrian Infrastructure, Nampa - FY2013

Key #: 13711

Requesting Agency: City of Nampa

Project Year: 2014

Total Previous Expenditures: \$0
Total Programmed Cost: \$286

Total Cost (Previous + Programmed): \$286

Project Description: This project will provide bicycle and pedestrian infrastructure to enlarge

access and connectivity by connecting multiple neighborhoods in southeast and north Nampa to the downtown area and to one of the three transit transfer stations in Nampa. The project will expand the transportation network while accommodating those who bike or walk as a primary mode of

transportation. (federal = \$236,000)



Funding So	ource: FTA 53	16 SU			Local Match: 17.65% Funding Allocation: 100 % Alternative					
Cost Year	Preliminary Engineering	Preliminary Engineering Consulting	Right- of-Way	Utilities	Construction Engineering	Construction	Total	Federal Share	Local Share	
2014	0	0	0	0	0	286	286	236	50	
2015	0	0	0	0	0	0	0	0	0	
2016	0	0	0	0	0	0	0	0	0	
2017	0	0	0	0	0	0	0	0	0	
2018	0	0	0	0	0	0	0	0	0	
PD	0	0	0	0	0	0	0	0	0	
Fund Totals:	\$0	\$0	\$0	\$0	\$0	\$286	\$286	\$236	\$50	

Transit - Bike/Pedestrian Improvements, Nampa - FY2014

Key # : 14261

Requesting Agency: Valley Regional Transit

Project Year: 2015

Total Previous Expenditures: \$0
Total Programmed Cost: \$186

Total Cost (Previous + Programmed): \$186

Project Description: Project to improve bicycle and pedestrian facilities at South Stanform Street.

Project will place a culvert and provide a pathway extension.



unding So	ource: FTA 53	07 SU			Local Match	: 20.00% Fun	ding Alloc	ation: 100 % Alternative
Cost Year	Preliminary Engineering	Preliminary Engineering Consulting	Right- of-Way	Utilities	Construction Engineering	Construction	Total	Federal Local Share Share
2014	0	0	0	0	0	0	0	0 0
2015	0	0	0	0	0	186	186	149 37
2016	0	0	0	0	0	0	0	0 0
2017	0	0	0	0	0	0	0	0 0
2018	0	0	0	0	0	0	0	0 0
PD	0	0	0	0	0	0	0	0 0
Fund Totals:	\$0	\$0	\$0	\$0	\$0	\$186	\$186	\$149 \$37

Transit - Boise State University Maintenance Facility - FY2008

Key #: 11350

Requesting Agency: Boise State University

Project Year: 2015

Total Previous Expenditures: \$543
Total Programmed Cost: \$108

Total Cost (Previous + Programmed): \$651

Project Description: Provides for a bus maintenance facility, park and ride lot, bus storage, and

bus wash off the Boise State University campus.



Bus Maintenance Facility

unding So	ource: FTA 53	07 LU			Local Match	: 20.00% Fun	ding Alloca	ation: 100 % Alterr	native
Cost Year	Preliminary Engineering	Preliminary Engineering Consulting	Right- of-Way	Utilities	Construction Engineering	Construction	Total	Federal Share	Local Share
2014	0	0	0	0	0	0	0	0	0
2015	0	0	0	0	0	108	108	86	22
2016	0	0	0	0	0	0	0	0	0
2017	0	0	0	0	0	0	0	0	0
2018	0	0	0	0	0	0	0	0	0
PD	0	0	0	0	0	0	0	0	0
Fund Totals:	\$0	\$0	\$0	\$0	\$0	\$108	\$108	\$86	\$22

Transit - Boise State University Replacement Shuttles, Boise - FY2015

Key # : 13223

Requesting Agency: Boise State University

Project Year: 2015

Total Previous Expenditures: \$0
Total Programmed Cost: \$83

Total Cost (Previous + Programmed): \$83

Project Description: Purchase replacement shuttles for Boise State University.



Shuttle Replacement

unding So	ource: FTA 53	39 LU			Local Match	ı: 17.00% Fun	ding Alloca	ition: 100 % Alterr	native
Cost Year	Preliminary Engineering	Preliminary Engineering Consulting	Right- of-Way	Utilities	Construction Engineering	Construction	Total	Federal Share	Local Share
2014	0	0	0	0	0	0	0	0	0
2015	0	0	0	0	0	83	83	69	14
2016	0	0	0	0	0	0	0	0	0
2017	0	0	0	0	0	0	0	0	0
2018	0	0	0	0	0	0	0	0	0
PD	0	0	0	0	0	0	0	0	0
Fund Totals:	\$0	\$0	\$0	\$0	\$0	\$83	\$83	\$69	\$14

Transit - Boise State University Replacement Shuttles, Boise - FY2016

Key #: 13224

Requesting Agency: Boise State University

Project Year: 2016

Total Previous Expenditures: \$0
Total Programmed Cost: \$332

Total Cost (Previous + Programmed): \$332

Project Description: Purchase replacement shuttles for Boise State University.



Shuttle Replacement

unding So	ource: FTA 53	07 LU			Local Match	: 17.00% Fun	ding Alloca	ntion: 100 % Alterr	native
Cost Year	Preliminary Engineering	Preliminary Engineering Consulting	Right- of-Way	Utilities	Construction Engineering	Construction	Total	Federal Share	Local Share
2014	0	0	0	0	0	0	0	0	0
2015	0	0	0	0	0	0	0	0	0
2016	0	0	0	0	0	332	332	276	56
2017	0	0	0	0	0	0	0	0	0
2018	0	0	0	0	0	0	0	0	0
PD	0	0	0	0	0	0	0	0	0
Fund Totals:	\$0	\$0	\$0	\$0	\$0	\$332	\$332	\$276	\$56

Transit - Capital Enhancements, Boise - FY2013

Key #: 12754

Requesting Agency: Valley Regional Transit

Project Year: 2015

Total Previous Expenditures: \$0
Total Programmed Cost: \$40

Total Cost (Previous + Programmed): \$40

Project Description: Provide enhancements including shelters, benches, lighting, landing pads,

waste disposal, bicycle racks, or information posting in the Boise Urbanized

Area.



unding So	ource: FTA 53	07 LU			Local Match	: 20.00% Fun	ding Allo	cation: 100 % Altern	native
Cost Year	Preliminary Engineering	Preliminary Engineering Consulting	Right- of-Way	Utilities	Construction Engineering	Construction	Total	Federal Share	Local Share
2014	0	0	0	0	0	0	0	0	0
2015	0	0	0	0	0	40	40	32	8
2016	0	0	0	0	0	0	0	0	0
2017	0	0	0	0	0	0	0	0	0
2018	0	0	0	0	0	0	0	0	0
PD	0	0	0	0	0	0	0	0	0
Fund Totals:	\$0	\$0	\$0	\$0	\$0	\$40	\$40	\$32	\$8

Transit - Capital Lease or Purchase and Maintenance, Boise - FY2013

Key #: 12755

Requesting Agency: Valley Regional Transit

Project Year: 2014

Total Previous Expenditures: \$0
Total Programmed Cost: \$88

Total Cost (Previous + Programmed): \$88

Project Description: Provide vehicle lease or purchase for fixed line, demand response, and

support activities and associated equipment and maintenance in the Boise

Urbanized Area.



Funding So	ource: FTA 53	07 LU			Local Match	: 17.00% Fun	ding Alloca	tion: 100 % Alterr	native
Cost Year	Preliminary Engineering	Preliminary Engineering Consulting	Right- of-Way	Utilities	Construction Engineering	Construction	Total	Federal Share	Local Share
2014	0	0	0	0	0	88	88	73	15
2015	0	0	0	0	0	0	0	0	0
2016	0	0	0	0	0	0	0	0	0
2017	0	0	0	0	0	0	0	0	0
2018	0	0	0	0	0	0	0	0	0
PD	0	0	0	0	0	0	0	0	0
Fund Totals:	\$0	\$0	\$0	\$0	\$0	\$88	\$88	\$73	\$15

Key #: 13827

Requesting Agency: Valley Regional Transit

Project Year: 2015

Total Previous Expenditures: \$0
Total Programmed Cost: \$324

Total Cost (Previous + Programmed): \$324

Project Description: Provide vehicle lease or purchase for fixed line, demand response, and

support activities and associated equipment and maintenance in the Boise

Urbanized Area.



Funding So	ource: FTA 53	39 LU			Local Match	: 20.00% Fun	ding Alloca	ation: 100 % Altern	native		
Cost Year	Preliminary Engineering	Preliminary Engineering Consulting	Right- of-Way	Utilities	Construction Engineering	Construction	Total	Federal Share	Local Share		
2014	0	0	0	0	0	0	0	0	0		
2015	0	0	0	0	0	324	324	259	65		
2016	0	0	0	0	0	0	0	0	0		
2017	0	0	0	0	0	0	0	0	0		
2018	0	0	0	0	0	0	0	0	0		
PD	0	0	0	0	0	0	0	0	0		
Fund Totals:	\$0	\$0	\$0	\$0	\$0	\$324	\$324	\$259	\$65		

Transit - Capital Lease or Purchase and Maintenance, Boise - FY2013

Key #: 13835

Requesting Agency: Valley Regional Transit

Project Year: 2014

Total Previous Expenditures: \$0
Total Programmed Cost: \$66

Total Cost (Previous + Programmed): \$66

Project Description: Provide vehicle lease or purchase for fixed line, demand response, and

support activities and associated equipment and maintenance in the Boise

Urbanized Area.



Funding So	ource: FTA 53	07 LU			Local Match: 20.00% Funding Allocation: 100 % Alternative						
Cost Year	Preliminary Engineering	Preliminary Engineering Consulting	Right- of-Way	Utilities	Construction Engineering	Construction	Total	Federal Share	Local Share		
2014	0	0	0	0	0	66	66	53	13		
2015	0	0	0	0	0	0	0	0	0		
2016	0	0	0	0	0	0	0	0	0		
2017	0	0	0	0	0	0	0	0	0		
2018	0	0	0	0	0	0	0	0	0		
PD	0	0	0	0	0	0	0	0	0		
Fund Totals:	\$0	\$0	\$0	\$0	\$0	\$66	\$66	\$53	\$13		

Key # : 14221

Requesting Agency: Valley Regional Transit

Project Year: 2015


Total Previous Expenditures: \$0
Total Programmed Cost: \$193

Total Cost (Previous + Programmed): \$193

Project Description: Provide vehicle lease or purchase for fixed line, demand response, support

activities, and associated equipment and maintenance in the Boise Urbanized

Area.



unding So	ource: FTA 53	39 LU			Local Match	: 20.00% Fun	ding Alloca	ntion: 100 % Alter	native
Cost Year	Preliminary Engineering	Preliminary Engineering Consulting	Right- of-Way	Utilities	Construction Engineering	Construction	Total	Federal Share	Local Share
2014	0	0	0	0	0	0	0	0	0
2015	0	0	0	0	0	193	193	154	39
2016	0	0	0	0	0	0	0	0	0
2017	0	0	0	0	0	0	0	0	0
2018	0	0	0	0	0	0	0	0	0
PD	0	0	0	0	0	0	0	0	0
Fund Totals:	\$0	\$0	\$0	\$0	\$0	\$193	\$193	\$154	\$39

Transit - Capital Lease or Purchase and Maintenance, Boise - FY2015

Key #: 14237

Requesting Agency: Valley Regional Transit

Project Year: 2015

Total Previous Expenditures: \$0
Total Programmed Cost: \$224

Total Cost (Previous + Programmed): \$224

Project Description: Provide vehicle lease or purchase for fixed line, demand response, support

activities, and associated equipment and maintenance in the Boise Urbanized



Funding So	ource: FTA 53	39 LU			Local Match	: 17.00% Fun	ding Alloc	cation: 100 % Alternative
Cost Year	Preliminary Engineering	Preliminary Engineering Consulting	Right- of-Way	Utilities	Construction Engineering	Construction	Total	Federal Local Share Share
2014	0	0	0	0	0	0	0	0 0
2015	0	0	0	0	0	224	224	186 38
2016	0	0	0	0	0	0	0	0 0
2017	0	0	0	0	0	0	0	0 0
2018	0	0	0	0	0	0	0	0 0
PD	0	0	0	0	0	0	0	0 0
Fund Totals:	\$0	\$0	\$0	\$0	\$0	\$224	\$224	\$186 \$38

Key #: 14238

Requesting Agency: Valley Regional Transit

Project Year: 2016

Total Previous Expenditures: \$0
Total Programmed Cost: \$307

Total Cost (Previous + Programmed): \$307

Project Description: Provide vehicle lease or purchase for fixed line, demand response, support

activities, and associated equipment and maintenance in the Boise Urbanized

Area.



unding So	ource: FTA 53	39 LU			Local Match	: 17.00% Fun	ding Alloc	ation: 100 % Alteri	native
Cost Year	Preliminary Engineering	Preliminary Engineering Consulting	Right- of-Way	Utilities	Construction Engineering	Construction	Total	Federal Share	Local Share
2014	0	0	0	0	0	0	0	0	0
2015	0	0	0	0	0	0	0	0	0
2016	0	0	0	0	0	307	307	255	52
2017	0	0	0	0	0	0	0	0	0
2018	0	0	0	0	0	0	0	0	0
PD	0	0	0	0	0	0	0	0	0
Fund Totals:	\$0	\$0	\$0	\$0	\$0	\$307	\$307	\$255	\$52

Transit - Capital Lease or Purchase and Maintenance, Boise - FY2017

Key #: 13779

Requesting Agency: Valley Regional Transit

Project Year: 2017

Total Previous Expenditures: \$0
Total Programmed Cost: \$391

Total Cost (Previous + Programmed): \$391

Project Description: Provide vehicle lease or purchase for fixed line, demand response and

support activities and associated equipment in the Boise Urbanized Area.



Funding So	ource: FTA 53	07 LU			Local Match	: 17.14% Fun	ding Alloc	ation: 100 % Alterna	ative
Cost Year	Preliminary Engineering	Preliminary Engineering Consulting	Right- of-Way	Utilities	Construction Engineering	Construction	Total	Federal Share	Local Share
2014	0	0	0	0	0	0	0	0	0
2015	0	0	0	0	0	0	0	0	0
2016	0	0	0	0	0	0	0	0	0
2017	0	0	0	0	0	391	391	324	67
2018	0	0	0	0	0	0	0	0	0
PD	0	0	0	0	0	0	0	0	0
Fund Totals:	\$0	\$0	\$0	\$0	\$0	\$391	\$391	\$324	\$67

Key # : 14239

Requesting Agency: Valley Regional Transit

Project Year: 2017


Total Previous Expenditures: \$0
Total Programmed Cost: \$307

Total Cost (Previous + Programmed): \$307

Project Description: Provide vehicle lease or purchase for fixed line, demand response, support

activities, and associated equipment and maintenance in the Boise Urbanized

Area.



unding So	ource: FTA 53	39 LU			Local Match	: 17.00% Fun	ding Alloc	ation: 100 % Alter	native
Cost Year	Preliminary Engineering	Preliminary Engineering Consulting	Right- of-Way	Utilities	Construction Engineering	Construction	Total	Federal Share	Local Share
2014	0	0	0	0	0	0	0	0	0
2015	0	0	0	0	0	0	0	0	0
2016	0	0	0	0	0	0	0	0	0
2017	0	0	0	0	0	307	307	255	52
2018	0	0	0	0	0	0	0	0	0
PD	0	0	0	0	0	0	0	0	0
Fund Totals:	\$0	\$0	\$0	\$0	\$0	\$307	\$307	\$255	\$52

Transit - Capital Lease or Purchase and Maintenance, Boise - FY2018

Key #: 14240

Requesting Agency: Valley Regional Transit

Project Year: 2018

Total Previous Expenditures: \$0
Total Programmed Cost: \$307

Total Cost (Previous + Programmed): \$307

Project Description: Provide vehicle lease or purchase for fixed line, demand response, support

activities, and associated equipment and maintenance in the Boise Urbanized



Funding So	ource: FTA 53	39 LU			Local Match	: 17.00% Fun	ding Allo	cation: 100 % Alterna	tive
Cost Year	Preliminary Engineering	Preliminary Engineering Consulting	Right- of-Way	Utilities	Construction Engineering	Construction	Total	Federal Share	Local Share
2014	0	0	0	0	0	0	0	0	0
2015	0	0	0	0	0	0	0	0	0
2016	0	0	0	0	0	0	0	0	0
2017	0	0	0	0	0	0	0	0	0
2018	0	0	0	0	0	307	307	255	52
PD	0	0	0	0	0	0	0	0	0
Fund Totals:	\$0	\$0	\$0	\$0	\$0	\$307	\$307	\$255	\$52

Transit - Capital Lease or Purchase and Maintenance, Nampa

Key #: 12179

Requesting Agency: Valley Regional Transit

Project Year: 2015

Total Previous Expenditures: \$0
Total Programmed Cost: \$962

Total Cost (Previous + Programmed): \$962

Project Description: Provide vehicle lease or purchase for fixed line, demand response, and

support activities, and associated equipment and maintenance in the Nampa

Urbanized Area. (Federal = \$769,438.)



unding So	ource: FTA 53	07			Local Match	: 20.00% Fun	ding Alloc	ation: 100 % Altern	native
Cost Year	Preliminary Engineering	Preliminary Engineering Consulting	Right- of-Way	Utilities	Construction Engineering	Construction	Total	Federal Share	Local Share
2014	0	0	0	0	0	0	0	0	0
2015	0	0	0	0	0	962	962	770	192
2016	0	0	0	0	0	0	0	0	0
2017	0	0	0	0	0	0	0	0	0
2018	0	0	0	0	0	0	0	0	0
PD	0	0	0	0	0	0	0	0	0
Fund Totals:	\$0	\$0	\$0	\$0	\$0	\$962	\$962	\$770	\$192

Transit - Capital Lease or Purchase and Maintenance, Nampa - FY2013

Key #: 12761

Requesting Agency: Valley Regional Transit

Project Year: 2014

Total Previous Expenditures: \$0
Total Programmed Cost: \$368

Total Cost (Previous + Programmed): \$368

Project Description: Provide vehicle lease or purchase for fixed line, demand response, and

support activities and associated equipment and maintenance in the Nampa

Urbanized Area.



Funding So	ource: FTA 53	07 SU			Local Match: 20.00% Funding Allocation: 100 % Alternative						
Cost Year	Preliminary Engineering	Preliminary Engineering Consulting	Right- of-Way	Utilities	Construction Engineering	Construction	Total	Federal Share	Local Share		
2014	0	0	0	0	0	368	368	294	74		
2015	0	0	0	0	0	0	0	0	0		
2016	0	0	0	0	0	0	0	0	0		
2017	0	0	0	0	0	0	0	0	0		
2018	0	0	0	0	0	0	0	0	0		
PD	0	0	0	0	0	0	0	0	0		
Fund Totals:	\$0	\$0	\$0	\$0	\$0	\$368	\$368	\$294	\$74		

Key #: 13831

Requesting Agency: Valley Regional Transit

Project Year: 2015

Total Previous Expenditures: \$0
Total Programmed Cost: \$27

Total Cost (Previous + Programmed): \$27

Project Description: Provide vehicle lease or purchase for fixed line, demand response, and

support activities and associated equipment and maintenance in the Nampa

Urbanized Area.



Funding So	ource: FTA 53	07 SU			Local Match: 20.00% Funding Allocation: 100 % Alternative							
Cost Year	Preliminary Engineering	Preliminary Engineering Consulting	Right- of-Way	Utilities	Construction Engineering	Construction	Total	Federal Share	Local Share			
2014	0	0	0	0	0	0	0	0	0			
2015	0	0	0	0	0	27	27	22	5			
2016	0	0	0	0	0	0	0	0	0			
2017	0	0	0	0	0	0	0	0	0			
2018	0	0	0	0	0	0	0	0	0			
PD	0	0	0	0	0	0	0	0	0			
Fund Totals:	\$0	\$0	\$0	\$0	\$0	\$27	\$27	\$22	\$5			

Transit - Capital Lease or Purchase and Maintenance, Nampa - FY2014

Key #: 12779

Requesting Agency: Valley Regional Transit

Project Year: 2015

Total Previous Expenditures: \$0
Total Programmed Cost: \$21

Total Cost (Previous + Programmed): \$21

Project Description: Provide vehicle lease or puchase for fixed line, demand response, and

support activities and association equipment and maintenance in the Nampa

Urbanized Area.



Funding So	ource: FTA 53	07 SU			Local Match: 20.00% Funding Allocation: 100 % Alternative					
Cost Year	Preliminary Engineering	Preliminary Engineering Consulting	Right- of-Way	Utilities	Construction Engineering	Construction	Total	Federal Share	Local Share	
2014	0	0	0	0	0	0	0	0	0	
2015	0	0	0	0	0	21	21	17	4	
2016	0	0	0	0	0	0	0	0	0	
2017	0	0	0	0	0	0	0	0	0	
2018	0	0	0	0	0	0	0	0	0	
PD	0	0	0	0	0	0	0	0	0	
Fund Totals:	\$0	\$0	\$0	\$0	\$0	\$21	\$21	\$17	\$4	

Key #: 14218

Requesting Agency: Valley Regional Transit

Project Year: 2015


Total Previous Expenditures: \$0
Total Programmed Cost: \$259

Total Cost (Previous + Programmed): \$259

Project Description: Provide vehicle lease or purchase for fixed line, demand response, support

activities, and associated equipment and maintenance in the Nampa

Urbanized Area.



unding So	ource: FTA 53	39 SU			Local Match	: 17.00% Fun	ding Allocat	ion: 100 % Alter	native
Cost Year	Preliminary Engineering	Preliminary Engineering Consulting	Right- of-Way	Utilities	Construction Engineering	Construction	Total	Federal Share	Local Share
2014	0	0	0	0	0	0	0	0	0
2015	0	0	0	0	0	259	259	215	44
2016	0	0	0	0	0	0	0	0	0
2017	0	0	0	0	0	0	0	0	0
2018	0	0	0	0	0	0	0	0	0
PD	0	0	0	0	0	0	0	0	0
Fund Totals:	\$0	\$0	\$0	\$0	\$0	\$259	\$259	\$215	\$44

Transit - Capital Purchase and Maintenance, Boise - FY2013

Key #: 13828

Requesting Agency: Valley Regional Transit

Project Year: 2015

Total Previous Expenditures: \$0
Total Programmed Cost: \$263

Total Cost (Previous + Programmed): \$263

Project Description: Project is a "acquisition of service" sponsored by Valley Regional Transit and

pass-through to Treasure Valley Transit to provide rides for seniors and persons with disabilities in the Meridian and Eagle areas who are unable to access transportation through volunteer driver programs or limited senior

center transportation services.



Funding So	ource: FTA 53	10 LU			Local Match: 20.00% Funding Allocation: 100 % Alternative						
Cost Year	Preliminary Engineering	Preliminary Engineering Consulting	Right- of-Way	Utilities	Construction Engineering	Construction	Total	Federal Local Share Share			
2014	0	0	0	0	0	0	0	0 0			
2015	0	0	0	0	0	263	263	210 53			
2016	0	0	0	0	0	0	0	0 0			
2017	0	0	0	0	0	0	0	0 0			
2018	0	0	0	0	0	0	0	0 0			
PD	0	0	0	0	0	0	0	0 0			
Fund Totals:	\$0	\$0	\$0	\$0	\$0	\$263	\$263	\$210 \$53			

Transit - Capital, Acquisition of Service, Nampa - FY2013

Key #: 13832

Requesting Agency: Valley Regional Transit

Project Year: 2014

Total Previous Expenditures: \$0
Total Programmed Cost: \$194

Total Cost (Previous + Programmed): \$194

Project Description: Provides additional service for persons with disabilities in Nampa, Caldwell

and Middleton through an "acquisition of service" agreement sponsored by

Valley Regional Transit and pass-through to Treasure Valley Transit.



Funding So	ource: FTA 53	10 SU			Local Match: 24.00% Funding Allocation: 100 % Alternative						
Cost Year	Preliminary Engineering	Preliminary Engineering Consulting	Right- of-Way	Utilities	Construction Engineering	Construction	Total	Federal Local Share Share			
2014	0	0	0	0	0	194	194	147 47			
2015	0	0	0	0	0	0	0	0 0			
2016	0	0	0	0	0	0	0	0 0			
2017	0	0	0	0	0	0	0	0 0			
2018	0	0	0	0	0	0	0	0 0			
PD	0	0	0	0	0	0	0	0 0			
Fund Totals:	\$0	\$0	\$0	\$0	\$0	\$194	\$194	\$147 \$47			

Transit - Capital, Safety and Security, Boise - FY2015

Key #: 12788

Requesting Agency: Valley Regional Transit

Project Year: 2015

Total Previous Expenditures: \$0
Total Programmed Cost: \$40

Total Cost (Previous + Programmed): \$40

Project Description: Provide capital facility, equipment, safety and security, enhancements, and

associated capital to operate the transit system in the Boise Urbanized Area.



Funding So	ource: FTA 53	07 LU			Local Match: 20.00% Funding Allocation: 100 % Alternative					
Cost Year	Preliminary Engineering	Preliminary Engineering Consulting	Right- of-Way	Utilities	Construction Engineering	Construction	Total	Federal Share	Local Share	
2014	0	0	0	0	0	0	0	0	0	
2015	0	0	0	0	0	40	40	32	8	
2016	0	0	0	0	0	0	0	0	0	
2017	0	0	0	0	0	0	0	0	0	
2018	0	0	0	0	0	0	0	0	0	
PD	0	0	0	0	0	0	0	0	0	
Fund Totals:	\$0	\$0	\$0	\$0	\$0	\$40	\$40	\$32	\$8	

Transit - Capital, Safety and Security, Boise - FY2016

Key #: 13206

Requesting Agency: Valley Regional Transit

Project Year: 2016

Total Previous Expenditures: \$0
Total Programmed Cost: \$40

Total Cost (Previous + Programmed): \$40

Project Description: Provide capital facility, equipment, safety and security, enhancements, and

associated capital to operate the transit system in the Boise Urbanized Area.



Funding So	ource: FTA 53	07 LU			Local Match: 20.00% Funding Allocation: 100 % Alternative						
Cost Year	Preliminary Engineering	Preliminary Engineering Consulting	Right- of-Way	Utilities	Construction Engineering	Construction	Total	Federal Local Share Share			
2014	0	0	0	0	0	0	0	0 0			
2015	0	0	0	0	0	0	0	0 0			
2016	0	0	0	0	0	40	40	32 8			
2017	0	0	0	0	0	0	0	0 0			
2018	0	0	0	0	0	0	0	0 0			
PD	0	0	0	0	0	0	0	0 0			
Fund Totals:	\$0	\$0	\$0	\$0	\$0	\$40	\$40	\$32 \$8			

Transit - Capital, Safety and Security, Boise - FY2017

Key #: 13781

Requesting Agency: Valley Regional Transit

Project Year: 2017

Total Previous Expenditures: \$0
Total Programmed Cost: \$40

Total Cost (Previous + Programmed): \$40

Project Description: Provide capital facility, equipment, safety and security, enchantments and

associated capital to operate the transit system in the Boise Urbanized Area.



unding So	ource: FTA 53	07 LU			Local Match	: 20.00% Fun	ding Alloca	ation: 100 % Alterr	native
Cost Year	Preliminary Engineering	Preliminary Engineering Consulting	Right- of-Way	Utilities	Construction Engineering	Construction	Total	Federal Share	Local Share
2014	0	0	0	0	0	0	0	0	0
2015	0	0	0	0	0	0	0	0	0
2016	0	0	0	0	0	0	0	0	0
2017	0	0	0	0	0	40	40	32	8
2018	0	0	0	0	0	0	0	0	0
PD	0	0	0	0	0	0	0	0	0
Fund Totals:	\$0	\$0	\$0	\$0	\$0	\$40	\$40	\$32	\$8

Transit - Capital, Safety and Security, Boise - FY2018

Key # : 14222

Requesting Agency: Valley Regional Transit

Project Year: 2018

Total Previous Expenditures: \$0
Total Programmed Cost: \$40

Total Cost (Previous + Programmed): \$40

Project Description: Provide associated capital maintenance, security, farebox, computer, and

office and communications equipment in the Boise Urbanized Area.



Funding So	ource: FTA 53	07 LU			Local Match	: 20.00% Fun	ding Alloc	ation: 100 % Alterna	ative
Cost Year	Preliminary Engineering	Preliminary Engineering Consulting	Right- of-Way	Utilities	Construction Engineering	Construction	Total	Federal Share	Local Share
2014	0	0	0	0	0	0	0	0	0
2015	0	0	0	0	0	0	0	0	0
2016	0	0	0	0	0	0	0	0	0
2017	0	0	0	0	0	0	0	0	0
2018	0	0	0	0	0	40	40	32	8
PD	0	0	0	0	0	0	0	0	0
Fund Totals:	\$0	\$0	\$0	\$0	\$0	\$40	\$40	\$32	\$8

Transit - Capital, Safety and Security, Nampa - FY2013

Key #: 12759

Requesting Agency: Valley Regional Transit

Project Year: 2014

Total Previous Expenditures: \$0
Total Programmed Cost: \$29

Total Cost (Previous + Programmed): \$29

Project Description: Provide capital facility, equipment, safety and security, enhancements, and

associated capital to operate the transit system in the Nampa Urbanized

Area. (federal \$23,000)



Funding So	ource: FTA 53	07 SU			Local Match: 20.00% Funding Allocation: 100 % Alternative					
Cost Year	Preliminary Engineering	Preliminary Engineering Consulting	Right- of-Way	Utilities	Construction Engineering	Construction	Total	Federal Loca Share Shar		
2014	0	0	0	0	0	29	29	23 6		
2015	0	0	0	0	0	0	0	0 0		
2016	0	0	0	0	0	0	0	0 0		
2017	0	0	0	0	0	0	0	0 0		
2018	0	0	0	0	0	0	0	0 0		
PD	0	0	0	0	0	0	0	0 0		
Fund Totals:	\$0	\$0	\$0	\$0	\$0	\$29	\$29	\$23 \$6		

Transit - Capital, Safety and Security, Nampa - FY2014

Key #: 14375

Requesting Agency: Valley Regional Transit

Project Year: 2015

Total Previous Expenditures: \$0
Total Programmed Cost: \$30

Total Cost (Previous + Programmed): \$30

Project Description: Provide capital facility, equipment, safety and security, enhancements, and

associated capital to operate the transit system in the Nampa Urbanized Area.



Funding So	ource: FTA 53	07 SU			Local Match: 20.00% Funding Allocation: 100 % Alternative					
Cost Year	Preliminary Engineering	Preliminary Engineering Consulting	Right- of-Way	Utilities	Construction Engineering	Construction	Total	Federal Share	Local Share	
2014	0	0	0	0	0	0	0	0	0	
2015	0	0	0	0	0	30	30	24	6	
2016	0	0	0	0	0	0	0	0	0	
2017	0	0	0	0	0	0	0	0	0	
2018	0	0	0	0	0	0	0	0	0	
PD	0	0	0	0	0	0	0	0	0	
Fund Totals:	\$0	\$0	\$0	\$0	\$0	\$30	\$30	\$24	\$6	

Transit - Capital, Safety and Security, Nampa - FY2015

Key #: 12794

Requesting Agency: Valley Regional Transit

Project Year: 2015

Total Previous Expenditures: \$0
Total Programmed Cost: \$15

Total Cost (Previous + Programmed): \$15

Project Description: Provides capital facility, equipment, safety and security, enhancements, and

associated capital to operate the transit system in the Nampa Urbanized Area.



unding So	ource: FTA 53	07 SU			Local Match	: 20.00% Fun	ding Alloc	cation: 100 % Altern	ative
Cost Year	Preliminary Engineering	Preliminary Engineering Consulting	Right- of-Way	Utilities	Construction Engineering	Construction	Total	Federal Share	Local Share
2014	0	0	0	0	0	0	0	0	0
2015	0	0	0	0	0	15	15	12	3
2016	0	0	0	0	0	0	0	0	0
2017	0	0	0	0	0	0	0	0	0
2018	0	0	0	0	0	0	0	0	0
PD	0	0	0	0	0	0	0	0	0
Fund Totals:	\$0	\$0	\$0	\$0	\$0	\$15	\$15	\$12	\$3

Transit - Capital, Safety and Security, Nampa - FY2016

Key #: 13212

Requesting Agency: Valley Regional Transit

Project Year: 2016

Total Previous Expenditures: \$0
Total Programmed Cost: \$15

Total Cost (Previous + Programmed): \$15

Project Description: Provides capital facility, equipment, safety and security, enhancements, and

associated capital to operate the transit system in the Nampa Urbanized Area.



Funding So	ource: FTA 53	07 SU			Local Match	: 20.00% Fun	ding Alloc	ation: 100 % Alternative
Cost Year	Preliminary Engineering	Preliminary Engineering Consulting	Right- of-Way	Utilities	Construction Engineering	Construction	Total	Federal Local Share Share
2014	0	0	0	0	0	0	0	0 0
2015	0	0	0	0	0	0	0	0 0
2016	0	0	0	0	0	15	15	12 3
2017	0	0	0	0	0	0	0	0 0
2018	0	0	0	0	0	0	0	0 0
PD	0	0	0	0	0	0	0	0 0
Fund Totals:	\$0	\$0	\$0	\$0	\$0	\$15	\$15	\$12 \$3

Transit - Capital, Safety and Security, Nampa - FY2017

Key #: 13782

Requesting Agency: Valley Regional Transit

Project Year: 2017

Total Previous Expenditures: \$0
Total Programmed Cost: \$15

Total Cost (Previous + Programmed): \$15

Project Description: Provide enhancements including shelters, benches, lighting, landing pads,

waste disposal, bicycle racks, or information posting in the Nampa Urbanized



unding So	ource: FTA 53	07 SU			Local Match	: 20.00% Fun	ding Alloc	ation: 100 % Alterna	ative
Cost Year	Preliminary Engineering	Preliminary Engineering Consulting	Right- of-Way	Utilities	Construction Engineering	Construction	Total	Federal Share	Local Share
2014	0	0	0	0	0	0	0	0	0
2015	0	0	0	0	0	0	0	0	0
2016	0	0	0	0	0	0	0	0	0
2017	0	0	0	0	0	15	15	12	3
2018	0	0	0	0	0	0	0	0	0
PD	0	0	0	0	0	0	0	0	0
Fund Totals:	\$0	\$0	\$0	\$0	\$0	\$15	\$15	\$12	\$3

Transit - Capital, Safety and Security, Nampa - FY2018

Key #: 14225

Requesting Agency: Valley Regional Transit

Project Year: 2018

Total Previous Expenditures: \$0
Total Programmed Cost: \$15

Total Cost (Previous + Programmed): \$15

Project Description: Provide capital facility, equipment, safety and security, enhancements, and

associated capital to operate the transit system in the Nampa Urbanized Area.



Funding So	ource: FTA 53	07 SU			Local Match	: 20.00% Fun	ding Alloca	tion: 100 % Altern	ative
Cost Year	Preliminary Engineering	Preliminary Engineering Consulting	Right- of-Way	Utilities	Construction Engineering	Construction	Total	Federal Share	Local Share
2014	0	0	0	0	0	0	0	0	0
2015	0	0	0	0	0	0	0	0	0
2016	0	0	0	0	0	0	0	0	0
2017	0	0	0	0	0	0	0	0	0
2018	0	0	0	0	0	15	15	12	3
PD	0	0	0	0	0	0	0	0	0
Fund Totals:	\$0	\$0	\$0	\$0	\$0	\$15	\$15	\$12	\$3

Transit - Demand Response Operations, Boise - FY2013

Key #: 12756

Requesting Agency: Valley Regional Transit

Project Year: 2014

Total Previous Expenditures: \$0
Total Programmed Cost: \$435

Total Cost (Previous + Programmed): \$435

Project Description: Provide operating funds for demand response services in the Boise Urbanized



Funding So	ource: FTA 53	07 LU			Local Match	: 20.00% Fun	ding Alloc	ation: 100 % Altern	ative
Cost Year	Preliminary Engineering	Preliminary Engineering Consulting	Right- of-Way	Utilities	Construction Engineering	Construction	Total	Federal Share	Local Share
2014	0	0	0	0	0	435	435	348	87
2015	0	0	0	0	0	0	0	0	0
2016	0	0	0	0	0	0	0	0	0
2017	0	0	0	0	0	0	0	0	0
2018	0	0	0	0	0	0	0	0	0
PD	0	0	0	0	0	0	0	0	0
Fund Totals:	\$0	\$0	\$0	\$0	\$0	\$435	\$435	\$348	\$87

Transit - Demand Response Operations, Boise - FY2014

Key # : 12774

Requesting Agency: Valley Regional Transit

Project Year: 2014

Total Previous Expenditures: \$0
Total Programmed Cost: \$500

Total Cost (Previous + Programmed): \$500

Project Description: Provide operating funds for demand response services in the Boise Urbanized

Area.



Funding So	ource: FTA 53	07 LU			Local Match: 20.00% Funding Allocation: 100 % Alternative					
Cost Year	Preliminary Engineering	Preliminary Engineering Consulting	Right- of-Way	Utilities	Construction Engineering	Construction	Total	Federal Local Share Share		
2014	0	0	0	0	0	500	500	400 100		
2015	0	0	0	0	0	0	0	0 0		
2016	0	0	0	0	0	0	0	0 0		
2017	0	0	0	0	0	0	0	0 0		
2018	0	0	0	0	0	0	0	0 0		
PD	0	0	0	0	0	0	0	0 0		
Fund Totals:	\$0	\$0	\$0	\$0	\$0	\$500	\$500	\$400 \$100		

Transit - Demand Response Operations, Boise - FY2015

Key #: 12791

Requesting Agency: Valley Regional Transit

Project Year: 2015

Total Previous Expenditures: \$0
Total Programmed Cost: \$457

Total Cost (Previous + Programmed): \$457

Project Description: Provide operating funds for demand response services in the Boise Urbanized



Funding So	ource: FTA 53	07 LU			Local Match	: 20.00% Fun	ding Alloca	ation: 100 % Altern	native
Cost Year	Preliminary Engineering	Preliminary Engineering Consulting	Right- of-Way	Utilities	Construction Engineering	Construction	Total	Federal Share	Local Share
2014	0	0	0	0	0	0	0	0	0
2015	0	0	0	0	0	457	457	366	91
2016	0	0	0	0	0	0	0	0	0
2017	0	0	0	0	0	0	0	0	0
2018	0	0	0	0	0	0	0	0	0
PD	0	0	0	0	0	0	0	0	0
Fund Totals:	\$0	\$0	\$0	\$0	\$0	\$457	\$457	\$366	\$91

Transit - Demand Response Operations, Boise - FY2016

Key # : 13209

Requesting Agency: Valley Regional Transit

Project Year: 2016

Total Previous Expenditures: \$0
Total Programmed Cost: \$469

Total Cost (Previous + Programmed): \$469

Project Description: Provide operating funds for demand response service in the Boise Urbanized

Area.



Funding So	ource: FTA 53	07 LU			Local Match	: 20.00% Fun	ding Alloc	ation: 100 % Altern	ative
Cost Year	Preliminary Engineering	Preliminary Engineering Consulting	Right- of-Way	Utilities	Construction Engineering	Construction	Total	Federal Share	Local Share
2014	0	0	0	0	0	0	0	0	0
2015	0	0	0	0	0	0	0	0	0
2016	0	0	0	0	0	469	469	375	94
2017	0	0	0	0	0	0	0	0	0
2018	0	0	0	0	0	0	0	0	0
PD	0	0	0	0	0	0	0	0	0
Fund Totals:	\$0	\$0	\$0	\$0	\$0	\$469	\$469	\$375	\$94

Transit - Demand Response Operations, Boise - FY2017

Key #: 13789

Requesting Agency: Valley Regional Transit

Project Year: 2017

Total Previous Expenditures: \$0
Total Programmed Cost: \$481

Total Cost (Previous + Programmed): \$481

Project Description: Provide operating funds for demand response service in the Boise Urbanized

Area.



unding So	ource: FTA 53	07 LU			Local Match	: 20.20% Fun	ding Alloc	ation: 100 % Altern	ative
Cost Year	Preliminary Engineering	Preliminary Engineering Consulting	Right- of-Way	Utilities	Construction Engineering	Construction	Total	Federal Share	Local Share
2014	0	0	0	0	0	0	0	0	0
2015	0	0	0	0	0	0	0	0	0
2016	0	0	0	0	0	0	0	0	0
2017	0	0	0	0	0	481	481	384	97
2018	0	0	0	0	0	0	0	0	0
PD	0	0	0	0	0	0	0	0	0
Fund Totals:	\$0	\$0	\$0	\$0	\$0	\$481	\$481	\$384	\$97

Transit - Demand Response Operations, Boise - FY2018

Key # : 14229

Requesting Agency: Valley Regional Transit

Project Year: 2018

Total Previous Expenditures: \$0
Total Programmed Cost: \$493

Total Cost (Previous + Programmed): \$493

Project Description: Provide operating funds for demand response services in the Boise Urbanized

Area.



Funding So	ource: FTA 53	07 LU			Local Match	: 20.00% Fun	ding Alloca	tion: 100 % Alterr	native
Cost Year	Preliminary Engineering	Preliminary Engineering Consulting	Right- of-Way	Utilities	Construction Engineering	Construction	Total	Federal Share	Local Share
2014	0	0	0	0	0	0	0	0	0
2015	0	0	0	0	0	0	0	0	0
2016	0	0	0	0	0	0	0	0	0
2017	0	0	0	0	0	0	0	0	0
2018	0	0	0	0	0	493	493	394	99
PD	0	0	0	0	0	0	0	0	0
Fund Totals:	\$0	\$0	\$0	\$0	\$0	\$493	\$493	\$394	\$99

Transit - Demand Response Operations, Nampa - FY2013

Key #: 12763

Requesting Agency: Valley Regional Transit

Project Year: 2014

Total Previous Expenditures: \$0
Total Programmed Cost: \$40

Total Cost (Previous + Programmed): \$40

Project Description: Provide operating funds for demand response service in the Nampa



Funding So	ource: FTA 53	07 SU			Local Match	: 20.00% Fun	ding Alloca	ition: 100 % Alteri	native
Cost Year	Preliminary Engineering	Preliminary Engineering Consulting	Right- of-Way	Utilities	Construction Engineering	Construction	Total	Federal Share	Local Share
2014	0	0	0	0	0	40	40	32	8
2015	0	0	0	0	0	0	0	0	0
2016	0	0	0	0	0	0	0	0	0
2017	0	0	0	0	0	0	0	0	0
2018	0	0	0	0	0	0	0	0	0
PD	0	0	0	0	0	0	0	0	0
Fund Totals:	\$0	\$0	\$0	\$0	\$0	\$40	\$40	\$32	\$8

Transit - Demand Response Operations, Nampa - FY2014

Key # : 12781

Requesting Agency: Valley Regional Transit

Project Year: 2015

Total Previous Expenditures: \$0
Total Programmed Cost: \$83

Total Cost (Previous + Programmed): \$83

Project Description: Provide operating funds for demand response service in the Nampa

Urbanized Area.



unding So	ource: FTA 53	07 SU			Local Match	: 20.00% Fun	ding Alloc	ation: 100 % Alterr	native
Cost Year	Preliminary Engineering	Preliminary Engineering Consulting	Right- of-Way	Utilities	Construction Engineering	Construction	Total	Federal Share	Local Share
2014	0	0	0	0	0	0	0	0	0
2015	0	0	0	0	0	83	83	66	17
2016	0	0	0	0	0	0	0	0	0
2017	0	0	0	0	0	0	0	0	0
2018	0	0	0	0	0	0	0	0	0
PD	0	0	0	0	0	0	0	0	0
Fund Totals:	\$0	\$0	\$0	\$0	\$0	\$83	\$83	\$66	\$17

Transit - Demand Response Operations, Nampa - FY2015

Key #: 12798

Requesting Agency: Valley Regional Transit

Project Year: 2015

Total Previous Expenditures: \$0
Total Programmed Cost: \$35

Total Cost (Previous + Programmed): \$35

Project Description: Provide operating funds for demand response service in the Nampa



Funding So	ource: FTA 53	07 SU			Local Match	: 20.00% Fun	ding Alloc	ation: 100 % Alterr	native
Cost Year	Preliminary Engineering	Preliminary Engineering Consulting	Right- of-Way	Utilities	Construction Engineering	Construction	Total	Federal Share	Local Share
2014	0	0	0	0	0	0	0	0	0
2015	0	0	0	0	0	35	35	28	7
2016	0	0	0	0	0	0	0	0	0
2017	0	0	0	0	0	0	0	0	0
2018	0	0	0	0	0	0	0	0	0
PD	0	0	0	0	0	0	0	0	0
Fund Totals:	\$0	\$0	\$0	\$0	\$0	\$35	\$35	\$28	\$7

Transit - Demand Response Operations, Nampa - FY2016

Key # : 13216

Requesting Agency: Valley Regional Transit

Project Year: 2016

Total Previous Expenditures: \$0
Total Programmed Cost: \$36

Total Cost (Previous + Programmed): \$36

Project Description: Provide operating funds for demand response service in the Nampa

Urbanized Area.



unding So	ource: FTA 53	07 SU			Local Match	: 20.00% Fun	ding Alloc	ation: 100 % Alternative	€
Cost Year	Preliminary Engineering	Preliminary Engineering Consulting	Right- of-Way	Utilities	Construction Engineering	Construction	Total		ocal hare
2014	0	0	0	0	0	0	0	0	0
2015	0	0	0	0	0	0	0	0	0
2016	0	0	0	0	0	36	36	29	7
2017	0	0	0	0	0	0	0	0	0
2018	0	0	0	0	0	0	0	0	0
PD	0	0	0	0	0	0	0	0	0
Fund Totals:	\$0	\$0	\$0	\$0	\$0	\$36	\$36	\$29	\$7

Transit - Demand Response Operations, Nampa - FY2017

Key #: 13790

Requesting Agency: Valley Regional Transit

Project Year: 2017

Total Previous Expenditures: \$0
Total Programmed Cost: \$37

Total Cost (Previous + Programmed): \$37

Project Description: Provide operating funds for demand response service in the Nampa



Funding So	ource: FTA 53	07 SU			Local Match	: 20.00% Fun	ding Alloc	ation: 100 % Alterr	native
Cost Year	Preliminary Engineering	Preliminary Engineering Consulting	Right- of-Way	Utilities	Construction Engineering	Construction	Total	Federal Share	Local Share
2014	0	0	0	0	0	0	0	0	0
2015	0	0	0	0	0	0	0	0	0
2016	0	0	0	0	0	0	0	0	0
2017	0	0	0	0	0	37	37	30	7
2018	0	0	0	0	0	0	0	0	0
PD	0	0	0	0	0	0	0	0	0
Fund Totals:	\$0	\$0	\$0	\$0	\$0	\$37	\$37	\$30	\$7

Transit - Demand Response Operations, Nampa - FY2018

Key #: 14233

Requesting Agency: Valley Regional Transit

Project Year: 2018

Total Previous Expenditures: \$0
Total Programmed Cost: \$38

Total Cost (Previous + Programmed): \$38

Project Description: Provide operating funds for demand response service in the Nampa

Urbanized Area.



Funding So	ource: FTA 53	07 SU			Local Match	: 20.00% Fun	ding Alloc	ation: 100 % Alterr	native
Cost Year	Preliminary Engineering	Preliminary Engineering Consulting	Right- of-Way	Utilities	Construction Engineering	Construction	Total	Federal Share	Local Share
2014	0	0	0	0	0	0	0	0	0
2015	0	0	0	0	0	0	0	0	0
2016	0	0	0	0	0	0	0	0	0
2017	0	0	0	0	0	0	0	0	0
2018	0	0	0	0	0	38	38	30	8
PD	0	0	0	0	0	0	0	0	0
Fund Totals:	\$0	\$0	\$0	\$0	\$0	\$38	\$38	\$30	\$8

Transit - Demand Response Services, TVT - FY2014

Key #: 14275

Requesting Agency: Treasure Valley Transit

Project Year: 2014

Total Previous Expenditures: \$0
Total Programmed Cost: \$638

Total Cost (Previous + Programmed): \$638

Project Description: Provide rural transportation services in Ada, Boise, Canyon, Elmore, Gem,

and Owyhee Counties.



unding So	ource: FTA 53	11			Local Match	: 42.50% Fun	ding Alloca	ntion: 100 % Alterr	native
Cost Year	Preliminary Engineering	Preliminary Engineering Consulting	Right- of-Way	Utilities	Construction Engineering	Construction	Total	Federal Share	Local Share
2014	0	0	0	0	0	638	638	367	271
2015	0	0	0	0	0	0	0	0	0
2016	0	0	0	0	0	0	0	0	0
2017	0	0	0	0	0	0	0	0	0
2018	0	0	0	0	0	0	0	0	0
PD	0	0	0	0	0	0	0	0	0
Fund Totals:	\$0	\$0	\$0	\$0	\$0	\$638	\$638	\$367	\$271

Transit - Demand Response, Nampa

Key #: T310

Requesting Agency: Valley Regional Transit

Project Year: 2015

Total Previous Expenditures: \$0
Total Programmed Cost: \$183

Total Cost (Previous + Programmed): \$183

Project Description: Provide administration and implementation of demand response service in the

Nampa Urbanized Area. Project uses FY2013 and FY2014 funding. (Federal =

\$146,000)

		•							
unding So	ource: FTA 53	10 SU			Local Match	: 20.00% Fun	ding Alloc	ation: 100 % Alterr	native
Cost Year	Preliminary Engineering	Preliminary Engineering Consulting	Right- of-Way	Utilities	Construction Engineering	Construction	Total	Federal Share	Local Share
2014	0	0	0	0	0	0	0	0	0
2015	0	0	0	0	0	183	183	146	37
2016	0	0	0	0	0	0	0	0	0
2017	0	0	0	0	0	0	0	0	0
2018	0	0	0	0	0	0	0	0	0
PD	0	0	0	0	0	0	0	0	0
Fund Totals:	\$0	\$0	\$0	\$0	\$0	\$183	\$183	\$146	\$37

Transit - Deviated Fixed Route Services, TVT - FY2014

Key #: 14276

Requesting Agency: Treasure Valley Transit

Project Year: 2014

Total Previous Expenditures: \$0
Total Programmed Cost: \$409

Total Cost (Previous + Programmed): \$409

Project Description: Provide transportation services in Ada, Boise, Canyon, Elmore, Gem, and

Owyhee Counties.



Funding So	ource: FTA 53	11			Local Match	: 42.30% Fun	ding Alloca	ation: 100 % Alternative
Cost Year	Preliminary Engineering	Preliminary Engineering Consulting	Right- of-Way	Utilities	Construction Engineering	Construction	Total	Federal Local Share Share
2014	0	0	0	0	0	409	409	236 173
2015	0	0	0	0	0	0	0	0 0
2016	0	0	0	0	0	0	0	0 0
2017	0	0	0	0	0	0	0	0 0
2018	0	0	0	0	0	0	0	0 0
PD	0	0	0	0	0	0	0	0 0
Fund Totals:	\$0	\$0	\$0	\$0	\$0	\$409	\$409	\$236 \$173

Transit - Fixed Line and Demand Response, Boise - FY2015

Key #: 14250

Requesting Agency: Valley Regional Transit

Project Year: 2015

Total Previous Expenditures: \$0
Total Programmed Cost: \$113

Total Cost (Previous + Programmed): \$113

Project Description: Provide transit operations and administration in the Boise Urbanized Area.



Funding So	ource: FTA 53	07 LU			Local Match	: 50.00% Fun	ding Alloc	ation: 100 % Alterna	ative
Cost Year	Preliminary Engineering	Preliminary Engineering Consulting	Right- of-Way	Utilities	Construction Engineering	Construction	Total	Federal Share	Local Share
2014	0	0	0	0	0	0	0	0	0
2015	0	0	0	0	0	113	113	57	57
2016	0	0	0	0	0	0	0	0	0
2017	0	0	0	0	0	0	0	0	0
2018	0	0	0	0	0	0	0	0	0
PD	0	0	0	0	0	0	0	0	0
Fund Totals:	\$0	\$0	\$0	\$0	\$0	\$113	\$113	\$57	\$57

Transit - Fixed Line and Demand Response, Boise - FY2016

Key #: 14251

Requesting Agency: Valley Regional Transit

Project Year: 2016

Total Previous Expenditures: \$0
Total Programmed Cost: \$116

Total Cost (Previous + Programmed): \$116

Project Description: Provide transit operations and administration in the Boise Urbanized Area.



unding So	ource: FTA 53	07 LU			Local Match	: 50.00% Fun	ding Alloc	ation: 100 % Altern	ative
Cost Year	Preliminary Engineering	Preliminary Engineering Consulting	Right- of-Way	Utilities	Construction Engineering	Construction	Total	Federal Share	Local Share
2014	0	0	0	0	0	0	0	0	0
2015	0	0	0	0	0	0	0	0	0
2016	0	0	0	0	0	116	116	58	58
2017	0	0	0	0	0	0	0	0	0
2018	0	0	0	0	0	0	0	0	0
PD	0	0	0	0	0	0	0	0	0
Fund Totals:	\$0	\$0	\$0	\$0	\$0	\$116	\$116	\$58	\$58

Transit - Fixed Line and Demand Response, Boise - FY2017

Key # : 14252

Requesting Agency: Valley Regional Transit

Project Year: 2017

Total Previous Expenditures: \$0
Total Programmed Cost: \$116

Total Cost (Previous + Programmed): \$116

Project Description: Provide transit operations and administration in the Boise Urbanized Area.



Funding So	ource: FTA 53	07 LU			Local Match	: 50.00% Fun	ding Alloca	ation: 100 % Altern	ative
Cost Year	Preliminary Engineering	Preliminary Engineering Consulting	Right- of-Way	Utilities	Construction Engineering	Construction	Total	Federal Share	Local Share
2014	0	0	0	0	0	0	0	0	0
2015	0	0	0	0	0	0	0	0	0
2016	0	0	0	0	0	0	0	0	0
2017	0	0	0	0	0	116	116	58	58
2018	0	0	0	0	0	0	0	0	0
PD	0	0	0	0	0	0	0	0	0
Fund Totals:	\$0	\$0	\$0	\$0	\$0	\$116	\$116	\$58	\$58

Transit - Fixed Line and Demand Response, Boise - FY2018

Key #: 14253

Requesting Agency: Valley Regional Transit

Project Year: 2018

Total Previous Expenditures: \$0
Total Programmed Cost: \$122

Total Cost (Previous + Programmed): \$122

Project Description: Provide transit operations and administration in the Boise Urbanized Area.



Funding So	ource: FTA 53	07 LU			Local Match	: 50.00% Fun	ding Alloc	ation: 100 % Alterna	ative
Cost Year	Preliminary Engineering	Preliminary Engineering Consulting	Right- of-Way	Utilities	Construction Engineering	Construction	Total	Federal Share	Local Share
2014	0	0	0	0	0	0	0	0	0
2015	0	0	0	0	0	0	0	0	0
2016	0	0	0	0	0	0	0	0	0
2017	0	0	0	0	0	0	0	0	0
2018	0	0	0	0	0	122	122	61	61
PD	0	0	0	0	0	0	0	0	0
Fund Totals:	\$0	\$0	\$0	\$0	\$0	\$122	\$122	\$61	\$61

Transit - Fixed Line and Demand Response, Nampa - FY2014

Key #: 12780

Requesting Agency: Valley Regional Transit

Project Year: 2015

Total Previous Expenditures: \$0
Total Programmed Cost: \$944

Total Cost (Previous + Programmed): \$944

Project Description: Provide transit operations and administration in the Nampa Urbanized Area.



Funding So	ource: FTA 53	07 SU			Local Match	: 50.00% Fun	ding Alloc	ation: 100 % Altern	ative
Cost Year	Preliminary Engineering	Preliminary Engineering Consulting	Right- of-Way	Utilities	Construction Engineering	Construction	Total	Federal Share	Local Share
2014	0	0	0	0	0	0	0	0	0
2015	0	944	0	0	0	0	944	472	472
2016	0	0	0	0	0	0	0	0	0
2017	0	0	0	0	0	0	0	0	0
2018	0	0	0	0	0	0	0	0	0
PD	0	0	0	0	0	0	0	0	0
Fund Totals:	\$0	\$944	\$0	\$0	\$0	\$0	\$944	\$472	\$472

Transit - Fixed Line and Demand Response, Nampa - FY2015

Key #: 12797

Requesting Agency: Valley Regional Transit

Project Year: 2015

Total Previous Expenditures: \$0
Total Programmed Cost: \$976

Total Cost (Previous + Programmed): \$976

Project Description: Provide transit operations and administration in the Nampa Urbanized Area.



Funding So	ource: FTA 53	07 SU			Local Match	: 50.00% Fun	ding Alloca	ation: 100 % Altern	ative
Cost Year	Preliminary Engineering	Preliminary Engineering Consulting	Right- of-Way	Utilities	Construction Engineering	Construction	Total	Federal Share	Local Share
2014	0	0	0	0	0	0	0	0	0
2015	0	0	0	0	0	976	976	488	488
2016	0	0	0	0	0	0	0	0	0
2017	0	0	0	0	0	0	0	0	0
2018	0	0	0	0	0	0	0	0	0
PD	0	0	0	0	0	0	0	0	0
Fund Totals:	\$0	\$0	\$0	\$0	\$0	\$976	\$976	\$488	\$488

Transit - Fixed Line and Demand Response, Nampa - FY2016

Key #: 13215

Requesting Agency: Valley Regional Transit

Project Year: 2016

Total Previous Expenditures: \$0
Total Programmed Cost: \$1,000

Total Cost (Previous + Programmed): \$1,000

Project Description: Provide transit operations and administration in the Nampa Urbanized Area.



Funding So	ource: FTA 53	07 SU			Local Match	: 50.00% Fun	ding Alloca	ation: 100 % Alternative	
Cost Year	Preliminary Engineering	Preliminary Engineering Consulting	Right- of-Way	Utilities	Construction Engineering	Construction	Total	Federal Loc Share Sha	
2014	0	0	0	0	0	0	0	0 0	
2015	0	0	0	0	0	0	0	0 0	
2016	0	0	0	0	0	1,000	1,000	500 500)
2017	0	0	0	0	0	0	0	0 0	
2018	0	0	0	0	0	0	0	0 0	
PD	0	0	0	0	0	0	0	0 0	
Fund Totals:	\$0	\$0	\$0	\$0	\$0	\$1,000	\$1,000	\$500 \$50	0

Transit - Fixed Line and Demand Response, Nampa - FY2017

Key #: 13791

Requesting Agency: Valley Regional Transit

Project Year: 2017

Total Previous Expenditures: \$0
Total Programmed Cost: \$1,025

Total Cost (Previous + Programmed): \$1,025

Project Description: Provide transit operations and administration in the Nampa Urbanized Area.



unding So	ource: FTA 53	07 SU			Local Match	: 50.00% Fun	ding Alloc	ation: 100 % Altern	ative
Cost Year	Preliminary Engineering	Preliminary Engineering Consulting	Right- of-Way	Utilities	Construction Engineering	Construction	Total	Federal Share	Local Share
2014	0	0	0	0	0	0	0	0	0
2015	0	0	0	0	0	0	0	0	0
2016	0	0	0	0	0	0	0	0	0
2017	0	0	0	0	0	1,025	1,025	513	513
2018	0	0	0	0	0	0	0	0	0
PD	0	0	0	0	0	0	0	0	0
Fund Totals:	\$0	\$0	\$0	\$0	\$0	\$1,025	\$1,025	\$513	\$513

Transit - Fixed Line and Demand Response, Nampa - FY2018

Key #: 14234

Requesting Agency: Valley Regional Transit

Project Year: 2018

Total Previous Expenditures: \$0
Total Programmed Cost: \$1,051

Total Cost (Previous + Programmed): \$1,051

Project Description: Provide transit operations and administration in the Nampa Urbanized Area.



Funding So	ource: FTA 53	07 SU			Local Match	: 50.00% Fun	ding Alloca	tion: 100 % Alterr	native
Cost Year	Preliminary Engineering	Preliminary Engineering Consulting	Right- of-Way	Utilities	Construction Engineering	Construction	Total	Federal Share	Local Share
2014	0	0	0	0	0	0	0	0	0
2015	0	0	0	0	0	0	0	0	0
2016	0	0	0	0	0	0	0	0	0
2017	0	0	0	0	0	0	0	0	0
2018	0	0	0	0	0	1,051	1,051	526	526
PD	0	0	0	0	0	0	0	0	0
Fund Totals:	\$0	\$0	\$0	\$0	\$0	\$1,051	\$1,051	\$526	\$526

Transit - Fixed Line Operations, Nampa - FY2013

Key #: 12762

Requesting Agency: Valley Regional Transit

Project Year: 2014

Total Previous Expenditures: \$0
Total Programmed Cost: \$1,035

Total Cost (Previous + Programmed): \$1,035

Project Description: Provide transit operations and administration in the Nampa Urbanized Area,

including service to the YMCA



unding So	ource: FTA 53	07 SU			Local Match	: 50.00% Fun	ding Alloca	ation: 100 % Altern	ative
Cost Year	Preliminary Engineering	Preliminary Engineering Consulting	Right- of-Way	Utilities	Construction Engineering	Construction	Total	Federal Share	Local Share
2014	0	0	0	0	0	1,035	1,035	518	518
2015	0	0	0	0	0	0	0	0	0
2016	0	0	0	0	0	0	0	0	0
2017	0	0	0	0	0	0	0	0	0
2018	0	0	0	0	0	0	0	0	0
PD	0	0	0	0	0	0	0	0	0
Fund Totals:	\$0	\$0	\$0	\$0	\$0	\$1,035	\$1,035	\$518	\$518

Transit - GoRide Job Access, VRT - FY2012

Key #: 13713

Requesting Agency: Valley Regional Transit

Project Year: 2014

Total Previous Expenditures: \$0
Total Programmed Cost: \$41

Total Cost (Previous + Programmed): \$41

Project Description: The GoRide Job Access Transportation project will provide job training and

job access. VRT in coordination with the Idaho Office for Refugees will train refugees to drive a vehicle from the VRT vehicle sharing pool to transport

groups of refugees.



Funding So	ource: FTA 53	16 SU			Local Match	: 20.00% Fun	ding Alloca	ation: 100 % Alterna	ative
Cost Year	Preliminary Engineering	Preliminary Engineering Consulting	Right- of-Way	Utilities	Construction Engineering	Construction	Total	Federal Share	Local Share
2014	0	0	0	0	0	41	41	33	8
2015	0	0	0	0	0	0	0	0	0
2016	0	0	0	0	0	0	0	0	0
2017	0	0	0	0	0	0	0	0	0
2018	0	0	0	0	0	0	0	0	0
PD	0	0	0	0	0	0	0	0	0
Fund Totals:	\$0	\$0	\$0	\$0	\$0	\$41	\$41	\$33	\$8

Transit – Job Access Reverse Commute (JARC) – Program Development FY2

Key #: 12172

Requesting Agency: Valley Regional Transit

Project Year: 2014

Total Previous Expenditures: \$0
Total Programmed Cost: \$121

Total Cost (Previous + Programmed): \$121

Project Description: Mobility management for the JARC program in the Boise Urbanized Area.



unding So	ource: FTA 53	16 LU			Local Match	: 20.00% Fun	ding Alloc	ation: 100 % Alternati	ve
Cost Year	Preliminary Engineering	Preliminary Engineering Consulting	Right- of-Way	Utilities	Construction Engineering	Construction	Total		Local Share
2014	0	0	0	0	0	121	121	97	24
2015	0	0	0	0	0	0	0	0	0
2016	0	0	0	0	0	0	0	0	0
2017	0	0	0	0	0	0	0	0	0
2018	0	0	0	0	0	0	0	0	0
PD	0	0	0	0	0	0	0	0	0
Fund Totals:	\$0	\$0	\$0	\$0	\$0	\$121	\$121	\$97	\$24

Transit - Maintenance Facility Improvements, Boise, VRT - FY2012

Key #: 13778

Requesting Agency: Valley Regional Transit

Project Year: 2014

Total Previous Expenditures: \$0
Total Programmed Cost: \$250

Total Cost (Previous + Programmed): \$250

Project Description: Replace washing and wasterwater containment equipment at the Ada County

transit operations and maintenance facility.



unding So	ource: FTA 53	09			Local Match	: 20.00% Fun	ding Alloc	ation: 100 % Alternative
Cost Year	Preliminary Engineering	Preliminary Engineering Consulting	Right- of-Way	Utilities	Construction Engineering	Construction	Total	Federal Local Share Share
2014	0	0	0	0	0	250	250	200 50
2015	0	0	0	0	0	0	0	0 0
2016	0	0	0	0	0	0	0	0 0
2017	0	0	0	0	0	0	0	0 0
2018	0	0	0	0	0	0	0	0 0
PD	0	0	0	0	0	0	0	0 0
Fund Totals:	\$0	\$0	\$0	\$0	\$0	\$250	\$250	\$200 \$50

Transit - Mobility Admin. and Implementation, Boise - FY2015

Key #: 14241

Requesting Agency: Valley Regional Transit

Project Year: 2015

Total Previous Expenditures: \$0
Total Programmed Cost: \$1,104

Total Cost (Previous + Programmed): \$1,104

Project Description: Provide administration and implementation of mobility services in the Boise

Urbanized Area. Supports mobility management activities to assure effective

program of service coordination throughout the region.



Funding So	ource: FTA 53	07 LU			Local Match	: 31.78% Fun	ding Alloc	ation: 100 % Alternati	ve
Cost Year	Preliminary Engineering	Preliminary Engineering Consulting	Right- of-Way	Utilities	Construction Engineering	Construction	Total		Local Share
2014	0	0	0	0	0	0	0	0	0
2015	0	0	0	0	0	1,104	1,104	753	351
2016	0	0	0	0	0	0	0	0	0
2017	0	0	0	0	0	0	0	0	0
2018	0	0	0	0	0	0	0	0	0
PD	0	0	0	0	0	0	0	0	0
Fund Totals:	\$0	\$0	\$0	\$0	\$0	\$1,104	\$1,104	\$753	\$351

Transit - Mobility Admin. and Implementation, Boise - FY2016

Key #: 14242

Requesting Agency: Valley Regional Transit

Project Year: 2016

Total Previous Expenditures: \$0
Total Programmed Cost: \$1,131

Total Cost (Previous + Programmed): \$1,131

Project Description: Provide administration and implementation of mobility services in the Boise

Urbanized Area. Supports mobility management activities to assure effective

program of service coordination throughout the region.



		-							
unding So	ource: FTA 53	07 LU			Local Match	: 31.70% Fun	ding Alloca	ation: 100 % Altern	ative
Cost Year	Preliminary Engineering	Preliminary Engineering Consulting	Right- of-Way	Utilities	Construction Engineering	Construction	Total	Federal Share	Local Share
2014	0	0	0	0	0	0	0	0	0
2015	0	0	0	0	0	0	0	0	0
2016	0	0	0	0	0	1,131	1,131	772	359
2017	0	0	0	0	0	0	0	0	0
2018	0	0	0	0	0	0	0	0	0
PD	0	0	0	0	0	0	0	0	0
Fund Totals:	\$0	\$0	\$0	\$0	\$0	\$1,131	\$1,131	\$772	\$359

Transit - Mobility Admin. and Implementation, Boise - FY2017

Key #: 14243

Requesting Agency: Valley Regional Transit

Project Year: 2017

Total Previous Expenditures: \$0
Total Programmed Cost: \$1,159

Total Cost (Previous + Programmed): \$1,159

Project Description: Provide administration and implementation of mobility services in the Boise

Urbanized Area. Supports mobility management activities to assure effective

program of service coordination throughout the region.



Funding So	ource: FTA 53	07 LU			Local Match	: 31.78% Fun	ding Alloc	ation: 100 % Alternative	
Cost Year	Preliminary Engineering	Preliminary Engineering Consulting	Right- of-Way	Utilities	Construction Engineering	Construction	Total	Federal Loc Share Sha	
2014	0	0	0	0	0	0	0	0 0	
2015	0	0	0	0	0	0	0	0 0	
2016	0	0	0	0	0	0	0	0 0	
2017	0	0	0	0	0	1,159	1,159	791 36	8
2018	0	0	0	0	0	0	0	0 0	
PD	0	0	0	0	0	0	0	0 0	
Fund Totals:	\$0	\$0	\$0	\$0	\$0	\$1,159	\$1,159	\$791 \$36	8

Transit - Mobility Admin. and Implementation, Boise - FY2018

Key # : 14244

Requesting Agency: Valley Regional Transit

Project Year: 2018

Total Previous Expenditures: \$0
Total Programmed Cost: \$1,189

Total Cost (Previous + Programmed): \$1,189

Project Description: Provide administration and implementation of mobility services in the Boise

Urbanized Area.



Funding So	ource: FTA 53	07 LU			Local Match	: 31.78% Fur	ding Allocat	ion: 100 % Alterr	native
Cost Year	Preliminary Engineering	Preliminary Engineering Consulting	Right- of-Way	Utilities	Construction Engineering	Construction	Total	Federal Share	Local Share
2014	0	0	0	0	0	0	0	0	0
2015	0	0	0	0	0	0	0	0	0
2016	0	0	0	0	0	0	0	0	0
2017	0	0	0	0	0	0	0	0	0
2018	0	0	0	0	0	1,189	1,189	811	378
PD	0	0	0	0	0	0	0	0	0
Fund Totals:	\$0	\$0	\$0	\$0	\$0	\$1,189	\$1,189	\$811	\$378

Transit - Mobility Admin. and Implementation, Nampa - FY2015

Key #: 14254

Requesting Agency: Valley Regional Transit

Project Year: 2015

Total Previous Expenditures: \$0
Total Programmed Cost: \$440

Total Cost (Previous + Programmed): \$440

Project Description: Provide administration and implementation of mobility services in the Nampa



unding So	ource: FTA 53	07 SU			Local Match	: 39.70% Fun	ding Alloca	ation: 100 % Altern	ative
Cost Year	Preliminary Engineering	Preliminary Engineering Consulting	Right- of-Way	Utilities	Construction Engineering	Construction	Total	Federal Share	Local Share
2014	0	0	0	0	0	0	0	0	0
2015	0	0	0	0	0	440	440	265	175
2016	0	0	0	0	0	0	0	0	0
2017	0	0	0	0	0	0	0	0	0
2018	0	0	0	0	0	0	0	0	0
PD	0	0	0	0	0	0	0	0	0
Fund Totals:	\$0	\$0	\$0	\$0	\$0	\$440	\$440	\$265	\$175

Transit - Mobility Admin. and Implementation, Nampa - FY2016

Key #: 14255

Requesting Agency: Valley Regional Transit

Project Year: 2016

Total Previous Expenditures: \$0
Total Programmed Cost: \$451

Total Cost (Previous + Programmed): \$451

Project Description: Provide administration and implementation of mobility services in the Nampa

Urbanized Area.



unding So	ource: FTA 53	07 SU			Local Match	: 39.70% Fun	ding Alloc	ation: 100 % Alternative
Cost Year	Preliminary Engineering	Preliminary Engineering Consulting	Right- of-Way	Utilities	Construction Engineering	Construction	Total	Federal Local Share Share
2014	0	0	0	0	0	0	0	0 0
2015	0	0	0	0	0	0	0	0 0
2016	0	0	0	0	0	451	451	272 179
2017	0	0	0	0	0	0	0	0 0
2018	0	0	0	0	0	0	0	0 0
PD	0	0	0	0	0	0	0	0 0
Fund Totals:	\$0	\$0	\$0	\$0	\$0	\$451	\$451	\$272 \$179

Transit - Mobility Admin. and Implementation, Nampa - FY2017

Key #: 14256

Requesting Agency: Valley Regional Transit

Project Year: 2017

Total Previous Expenditures: \$0
Total Programmed Cost: \$463

Total Cost (Previous + Programmed): \$463

Project Description: Provide administration and implementation of mobility services in the Nampa



unding So	ource: FTA 53	07 SU			Local Match	: 39.72% Fun	ding Alloca	ation: 100 % Alterr	native
Cost Year	Preliminary Engineering	Preliminary Engineering Consulting	Right- of-Way	Utilities	Construction Engineering	Construction	Total	Federal Share	Local Share
2014	0	0	0	0	0	0	0	0	0
2015	0	0	0	0	0	0	0	0	0
2016	0	0	0	0	0	0	0	0	0
2017	0	0	0	0	0	463	463	279	184
2018	0	0	0	0	0	0	0	0	0
PD	0	0	0	0	0	0	0	0	0
Fund Totals:	\$0	\$0	\$0	\$0	\$0	\$463	\$463	\$279	\$184

Transit - Mobility Admin. and Implementation, Nampa - FY2018

Key #: 14257

Requesting Agency: Valley Regional Transit

Project Year: 2018

Total Previous Expenditures: \$0
Total Programmed Cost: \$473

Total Cost (Previous + Programmed): \$473

Project Description: Provide administration and implementation of mobility services in the Nampa

Urbanized Area. Supports mobility management activities to assure effective

program of service coordination throughout the region.



Funding So	ource: FTA 53	807 SU			Local Match	: 39.70% Fun	ding Alloc	ation: 100 % Alternative	
Cost Year	Preliminary Engineering	Preliminary Engineering Consulting	Right- of-Way	Utilities	Construction Engineering	Construction	Total	Federal Loca Share Shar	
2014	0	0	0	0	0	0	0	0 0	
2015	0	0	0	0	0	0	0	0 0	
2016	0	0	0	0	0	0	0	0 0	
2017	0	0	0	0	0	0	0	0 0	
2018	0	0	0	0	0	473	473	285 188	į,
PD	0	0	0	0	0	0	0	0 0	
Fund Totals:	\$0	\$0	\$0	\$0	\$0	\$473	\$473	\$285 \$188	

Transit - Mobility Implementation, Boise - FY2014

Key #: 12785

Requesting Agency: Valley Regional Transit

Project Year: 2014

Total Previous Expenditures: \$0
Total Programmed Cost: \$611

Total Cost (Previous + Programmed): \$611

Project Description: Program implementation for mobility management projects in the Boise

Urbanized Area. Supports mobility management activities to assure effective

program of service coordination throughout the region.



Funding So	ource: FTA 53	07 LU			Local Match	: 20.00% Fun	ding Alloca	tion: 100 % Altern	ative
Cost Year	Preliminary Engineering	Preliminary Engineering Consulting	Right- of-Way	Utilities	Construction Engineering	Construction	Total	Federal Share	Local Share
2014	0	0	0	0	0	611	611	489	122
2015	0	0	0	0	0	0	0	0	0
2016	0	0	0	0	0	0	0	0	0
2017	0	0	0	0	0	0	0	0	0
2018	0	0	0	0	0	0	0	0	0
PD	0	0	0	0	0	0	0	0	0
Fund Totals:	\$0	\$0	\$0	\$0	\$0	\$611	\$611	\$489	\$122

Transit - Mobility Implementation, Nampa - FY2014

Key # : 14227

Requesting Agency: Valley Regional Transit

Project Year: 2015

Total Previous Expenditures: \$0
Total Programmed Cost: \$181

Total Cost (Previous + Programmed): \$181

Project Description: Provide implementation of mobility services in the Nampa Urbanized Area.



unding So	ource: FTA 53	07 SU			Local Match: 20.00% Funding Allocation: 100 % Alternative							
Cost Year	Preliminary Engineering	Preliminary Engineering Consulting	Right- of-Way	Utilities	Construction Engineering	Construction	Total	Federal Share	Local Share			
2014	0	0	0	0	0	0	0	0	0			
2015	0	0	0	0	0	181	181	145	36			
2016	0	0	0	0	0	0	0	0	0			
2017	0	0	0	0	0	0	0	0	0			
2018	0	0	0	0	0	0	0	0	0			
PD	0	0	0	0	0	0	0	0	0			
Fund Totals:	\$0	\$0	\$0	\$0	\$0	\$181	\$181	\$145	\$36			

Transit - Mobility Management, Boise - FY2013

Key #: 12767

Requesting Agency: Valley Regional Transit

Project Year: 2014

Total Previous Expenditures: \$0
Total Programmed Cost: \$560

Total Cost (Previous + Programmed): \$560

Project Description: Program implementation for mobility management projects in the Boise



unding So	ource: FTA 53	07 LU			Local Match	: 20.00% Fun	ding Alloca	tion: 100 % Alterr	native
Cost Year	Preliminary Engineering	Preliminary Engineering Consulting	Right- of-Way	Utilities	Construction Engineering	Construction	Total	Federal Share	Local Share
2014	0	0	0	0	0	560	560	448	112
2015	0	0	0	0	0	0	0	0	0
2016	0	0	0	0	0	0	0	0	0
2017	0	0	0	0	0	0	0	0	0
2018	0	0	0	0	0	0	0	0	0
PD	0	0	0	0	0	0	0	0	0
Fund Totals:	\$0	\$0	\$0	\$0	\$0	\$560	\$560	\$448	\$112

Transit - Mobility Management, VRT - FY2012

Key # : 13327

Requesting Agency: Valley Regional Transit

Project Year: 2014

Total Previous Expenditures:
Total Programmed Cost: \$125
Total Cost (Previous + Programmed):

Project Description: Provide mobility management services, including coordinated marketing and

technology integration in the Nampa Urbanized Area



unding So	ource: FTA 53	17 SU			Local Match: 20.00% Funding Allocation: 100 % Alternative						
Cost Year	Preliminary Engineering	Preliminary Engineering Consulting	Right- of-Way	Utilities	Construction Engineering	Construction	Total	Federal Share	Local Share		
2014	0	0	0	0	0	125	125	100	25		
2015	0	0	0	0	0	0	0	0	0		
2016	0	0	0	0	0	0	0	0	0		
2017	0	0	0	0	0	0	0	0	0		
2018	0	0	0	0	0	0	0	0	0		
PD	0	0	0	0	0	0	0	0	0		
Fund Totals:	\$0	\$0	\$0	\$0	\$0	\$125	\$125	\$100	\$25		

Transit - Mobility Programs Operations, Boise - FY2013

Key #: 14379

Requesting Agency: Valley Regional Transit

Project Year: 2014

Total Previous Expenditures: \$0
Total Programmed Cost: \$704

Total Cost (Previous + Programmed): \$704

Project Description: Provides operations for mobility management programs in the Boise



unding So	ource: FTA 53	07 LU			Local Match	: 50.00% Fun	ding Alloca	ation: 100 % Altern	ative
Cost Year	Preliminary Engineering	Preliminary Engineering Consulting	Right- of-Way	Utilities	Construction Engineering	Construction	Total	Federal Share	Local Share
2014	0	0	0	0	0	704	704	352	352
2015	0	0	0	0	0	0	0	0	0
2016	0	0	0	0	0	0	0	0	0
2017	0	0	0	0	0	0	0	0	0
2018	0	0	0	0	0	0	0	0	0
PD	0	0	0	0	0	0	0	0	0
Fund Totals:	\$0	\$0	\$0	\$0	\$0	\$704	\$704	\$352	\$352

Transit - Mobility Programs Operations, Boise - FY2014

Key # : 14377

Requesting Agency: Valley Regional Transit

Project Year: 2014

Total Previous Expenditures: \$0
Total Programmed Cost: \$768

Total Cost (Previous + Programmed): \$768

Project Description: Provides operations for mobility management programs in the Boise

Urbanized Area.



unding So	ource: FTA 53	07 LU			Local Match: 50.00% Funding Allocation: 100 % Alternative						
Cost Year	Preliminary Engineering	Preliminary Engineering Consulting	Right- of-Way	Utilities	Construction Engineering	Construction	Total	Federal Share	Local Share		
2014	0	0	0	0	0	768	768	384	384		
2015	0	0	0	0	0	0	0	0	0		
2016	0	0	0	0	0	0	0	0	0		
2017	0	0	0	0	0	0	0	0	0		
2018	0	0	0	0	0	0	0	0	0		
PD	0	0	0	0	0	0	0	0	0		
Fund Totals:	\$0	\$0	\$0	\$0	\$0	\$768	\$768	\$384	\$384		

Transit - Mobility Programs Operations, Nampa - FY2014

Key #: 14376

Requesting Agency: Valley Regional Transit

Project Year: 2015

Total Previous Expenditures: \$0
Total Programmed Cost: \$228

Total Cost (Previous + Programmed): \$228

Project Description: Provides operations for mobility management programs in the Nampa



unding So	ource: FTA 53	07 SU			Local Match	: 50.00% Fun	ding Alloca	ation: 100 % Altern	ative
Cost Year	Preliminary Engineering	Preliminary Engineering Consulting	Right- of-Way	Utilities	Construction Engineering	Construction	Total	Federal Share	Local Share
2014	0	0	0	0	0	0	0	0	0
2015	0	0	0	0	0	228	228	114	114
2016	0	0	0	0	0	0	0	0	0
2017	0	0	0	0	0	0	0	0	0
2018	0	0	0	0	0	0	0	0	0
PD	0	0	0	0	0	0	0	0	0
Fund Totals:	\$0	\$0	\$0	\$0	\$0	\$228	\$228	\$114	\$114

Transit - New Freedom Initiative Development - FY2012

Key # : 12173

Requesting Agency: Valley Regional Transit

Project Year: 2014

Total Previous Expenditures: \$0
Total Programmed Cost: \$38

Total Cost (Previous + Programmed): \$38

Project Description: Mobility management for the New Freedom program in the Boise Urbanized

Area.



Funding So	ource: FTA 53	17 LU			Local Match: 20.00% Funding Allocation: 100 % Alternative						
Cost Year	Preliminary Engineering	Preliminary Engineering Consulting	Right- of-Way	Utilities	Construction Engineering	Construction	Total	Federal Share	Local Share		
2014	0	0	0	0	0	38	38	30	8		
2015	0	0	0	0	0	0	0	0	0		
2016	0	0	0	0	0	0	0	0	0		
2017	0	0	0	0	0	0	0	0	0		
2018	0	0	0	0	0	0	0	0	0		
PD	0	0	0	0	0	0	0	0	0		
Fund Totals:	\$0	\$0	\$0	\$0	\$0	\$38	\$38	\$30	\$8		

Transit - Planning, Boise - FY2013

Key #: 12757

Requesting Agency: Valley Regional Transit

Project Year: 2014

Total Previous Expenditures: \$0
Total Programmed Cost: \$179

Total Cost (Previous + Programmed): \$179

Project Description: Support planning efforts in Boise Urbanized Area.



Funding So	ource: FTA 53	07 LU			Local Match	: 20.00% Fun	ding Alloca	ition: 100 % Altern	ative
Cost Year	Preliminary Engineering	Preliminary Engineering Consulting	Right- of-Way	Utilities	Construction Engineering	Construction	Total	Federal Share	Local Share
2014	0	179	0	0	0	0	179	143	36
2015	0	0	0	0	0	0	0	0	0
2016	0	0	0	0	0	0	0	0	0
2017	0	0	0	0	0	0	0	0	0
2018	0	0	0	0	0	0	0	0	0
PD	0	0	0	0	0	0	0	0	0
Fund Totals:	\$0	\$179	\$0	\$0	\$0	\$0	\$179	\$143	\$36

Transit - Planning, Boise - FY2014

Key # : 12775

Requesting Agency: Valley Regional Transit

Project Year: 2014

Total Previous Expenditures: \$0
Total Programmed Cost: \$410

Total Cost (Previous + Programmed): \$410

Project Description: Support planning efforts in Boise Urbanized Area.



Funding So	ource: FTA 53	07 LU			Local Match	: 20.00% Fun	ding Alloca	ation: 100 % Alterna	itive
Cost Year	Preliminary Engineering	Preliminary Engineering Consulting	Right- of-Way	Utilities	Construction Engineering	Construction	Total	Federal Share	Local Share
2014	0	410	0	0	0	0	410	328	82
2015	0	0	0	0	0	0	0	0	0
2016	0	0	0	0	0	0	0	0	0
2017	0	0	0	0	0	0	0	0	0
2018	0	0	0	0	0	0	0	0	0
PD	0	0	0	0	0	0	0	0	0
Fund Totals:	\$0	\$410	\$0	\$0	\$0	\$0	\$410	\$328	\$82

Transit - Planning, Boise - FY2015

Key # : 12792

Requesting Agency: Valley Regional Transit

Project Year: 2015

Total Previous Expenditures: \$0
Total Programmed Cost: \$409

Total Cost (Previous + Programmed): \$409

Project Description: Support planning efforts in Boise Urbanized Area.



unding So	ource: FTA 53	07 LU			Local Match	: 20.00% Fun	ding Alloca	ntion: 100 % Altern	native
Cost Year	Preliminary Engineering	Preliminary Engineering Consulting	Right- of-Way	Utilities	Construction Engineering	Construction	Total	Federal Share	Local Share
2014	0	0	0	0	0	0	0	0	0
2015	0	409	0	0	0	0	409	327	82
2016	0	0	0	0	0	0	0	0	0
2017	0	0	0	0	0	0	0	0	0
2018	0	0	0	0	0	0	0	0	0
PD	0	0	0	0	0	0	0	0	0
Fund Totals:	\$0	\$409	\$0	\$0	\$0	\$0	\$409	\$327	\$82

Transit - Planning, Boise - FY2016

Key #: 13210

Requesting Agency: Valley Regional Transit

Project Year: 2016

Total Previous Expenditures: \$0
Total Programmed Cost: \$419

Total Cost (Previous + Programmed): \$419

Project Description: Support planning efforts in the Boise Urbanized Area.



unding So	ource: FTA 53	07 LU			Local Match: 20.00% Funding Allocation: 100 % Alternative						
Cost Year	Preliminary Engineering	Preliminary Engineering Consulting	Right- of-Way	Utilities	Construction Engineering	Construction	Total	Federal Share	Local Share		
2014	0	0	0	0	0	0	0	0	0		
2015	0	0	0	0	0	0	0	0	0		
2016	0	419	0	0	0	0	419	335	84		
2017	0	0	0	0	0	0	0	0	0		
2018	0	0	0	0	0	0	0	0	0		
PD	0	0	0	0	0	0	0	0	0		
Fund Totals:	\$0	\$419	\$0	\$0	\$0	\$0	\$419	\$335	\$84		

Transit - Planning, Boise - FY2017

Key #: 13792

Requesting Agency: Valley Regional Transit

Project Year: 2017

Total Previous Expenditures: \$0
Total Programmed Cost: \$429

Total Cost (Previous + Programmed): \$429

Project Description: Support planning efforts in the Boise Urbanized Area.



Funding So	ource: FTA 53	07 LU			Local Match	: 20.00% Fun	ding Alloc	ation: 100 % Altern	ative
Cost Year	Preliminary Engineering	Preliminary Engineering Consulting	Right- of-Way	Utilities	Construction Engineering	Construction	Total	Federal Share	Local Share
2014	0	0	0	0	0	0	0	0	0
2015	0	0	0	0	0	0	0	0	0
2016	0	0	0	0	0	0	0	0	0
2017	0	429	0	0	0	0	429	343	86
2018	0	0	0	0	0	0	0	0	0
PD	0	0	0	0	0	0	0	0	0
Fund Totals:	\$0	\$429	\$0	\$0	\$0	\$0	\$429	\$343	\$86

Transit - Planning, Boise - FY2018

Key #: 14230

Requesting Agency: Valley Regional Transit

Project Year: 2018

Total Previous Expenditures: \$0
Total Programmed Cost: \$440

Total Cost (Previous + Programmed): \$440

Project Description: Support planning efforts in the Boise Urbanized Area.



Funding So	ource: FTA 53	07 LU			Local Match	: 20.00% Fun	ding Allocat	ion: 100 % Alterr	native
Cost Year	Preliminary Engineering	Preliminary Engineering Consulting	Right- of-Way	Utilities	Construction Engineering	Construction	Total	Federal Share	Local Share
2014	0	0	0	0	0	0	0	0	0
2015	0	0	0	0	0	0	0	0	0
2016	0	0	0	0	0	0	0	0	0
2017	0	0	0	0	0	0	0	0	0
2018	0	440	0	0	0	0	440	352	88
PD	0	0	0	0	0	0	0	0	0
Fund Totals:	\$0	\$440	\$0	\$0	\$0	\$0	\$440	\$352	\$88

Transit - Planning, Nampa - FY2013

Key #: 12764

Requesting Agency: Valley Regional Transit

Project Year: 2015

Total Previous Expenditures: \$0
Total Programmed Cost: \$153

Total Cost (Previous + Programmed): \$153

Project Description: Support planning efforts in the Nampa Urbanized Area.



unding So	ource: FTA 53	07 SU			Local Match	: 20.00% Fun	ding Alloca	ition: 100 % Altern	ative
Cost Year	Preliminary Engineering	Preliminary Engineering Consulting	Right- of-Way	Utilities	Construction Engineering	Construction	Total	Federal Share	Local Share
2014	0	0	0	0	0	0	0	0	0
2015	0	153	0	0	0	0	153	122	31
2016	0	0	0	0	0	0	0	0	0
2017	0	0	0	0	0	0	0	0	0
2018	0	0	0	0	0	0	0	0	0
PD	0	0	0	0	0	0	0	0	0
Fund Totals:	\$0	\$153	\$0	\$0	\$0	\$0	\$153	\$122	\$31

Transit - Planning, Nampa - FY2014

Key # : 12782

Requesting Agency: Valley Regional Transit

Project Year: 2015

Total Previous Expenditures: \$0 **Total Programmed Cost:** \$251

Total Cost (Previous + Programmed): \$251

Project Description: Support planning efforts in the Nampa Urbanized Area.



unding So	ource: FTA 53	07 SU			Local Match: 20.00% Funding Allocation: 100 % Alternative						
Cost Year	Preliminary Engineering	Preliminary Engineering Consulting	Right- of-Way	Utilities	Construction Engineering	Construction	Total	Federal Share	Local Share		
2014	0	0	0	0	0	0	0	0	0		
2015	0	251	0	0	0	0	251	201	50		
2016	0	0	0	0	0	0	0	0	0		
2017	0	0	0	0	0	0	0	0	0		
2018	0	0	0	0	0	0	0	0	0		
PD	0	0	0	0	0	0	0	0	0		
Fund Totals:	\$0	\$251	\$0	\$0	\$0	\$0	\$251	\$201	\$50		

Transit - Planning, Nampa - FY2015

Key #: 12799

Requesting Agency: Valley Regional Transit

Project Year: 2015

Total Previous Expenditures: \$0
Total Programmed Cost: \$161

Total Cost (Previous + Programmed): \$161

Project Description: Support planning efforts in the Nampa Urbanized Area.



unding So	ource: FTA 53	07 SU			Local Match	: 20.00% Fun	ding Alloca	ation: 100 % Altern	ative
Cost Year	Preliminary Engineering	Preliminary Engineering Consulting	Right- of-Way	Utilities	Construction Engineering	Construction	Total	Federal Share	Local Share
2014	0	0	0	0	0	0	0	0	0
2015	0	161	0	0	0	0	161	129	32
2016	0	0	0	0	0	0	0	0	0
2017	0	0	0	0	0	0	0	0	0
2018	0	0	0	0	0	0	0	0	0
PD	0	0	0	0	0	0	0	0	0
Fund Totals:	\$0	\$161	\$0	\$0	\$0	\$0	\$161	\$129	\$32

Transit - Planning, Nampa - FY2016

Key # : 13217

Requesting Agency: Valley Regional Transit

Project Year: 2016

Total Previous Expenditures: \$0
Total Programmed Cost: \$165

Total Cost (Previous + Programmed): \$165

Project Description: Support planning efforts in the Nampa Urbanized Area.



unding So	ource: FTA 53	07 SU			Local Match: 20.00% Funding Allocation: 100 % Alternative						
Cost Year	Preliminary Engineering	Preliminary Engineering Consulting	Right- of-Way	Utilities	Construction Engineering	Construction	Total	Federal Share	Local Share		
2014	0	0	0	0	0	0	0	0	0		
2015	0	0	0	0	0	0	0	0	0		
2016	0	165	0	0	0	0	165	132	33		
2017	0	0	0	0	0	0	0	0	0		
2018	0	0	0	0	0	0	0	0	0		
PD	0	0	0	0	0	0	0	0	0		
Fund Totals:	\$0	\$165	\$0	\$0	\$0	\$0	\$165	\$132	\$33		

Transit - Planning, Nampa - FY2017

Key #: 13793

Requesting Agency: Valley Regional Transit

Project Year: 2017

Total Previous Expenditures: \$0
Total Programmed Cost: \$169

Total Cost (Previous + Programmed): \$169

Project Description: Support planning efforts in the Nampa Urbanized Area.



unding So	ource: FTA 53	07 SU			Local Match	: 20.00% Fun	ding Alloc	ation: 100 % Altern	ative
Cost Year	Preliminary Engineering	Preliminary Engineering Consulting	Right- of-Way	Utilities	Construction Engineering	Construction	Total	Federal Share	Local Share
2014	0	0	0	0	0	0	0	0	0
2015	0	0	0	0	0	0	0	0	0
2016	0	0	0	0	0	0	0	0	0
2017	0	169	0	0	0	0	169	135	34
2018	0	0	0	0	0	0	0	0	0
PD	0	0	0	0	0	0	0	0	0
Fund Totals:	\$0	\$169	\$0	\$0	\$0	\$0	\$169	\$135	\$34

Transit - Planning, Nampa - FY2018

Key #: 14235

Requesting Agency: Valley Regional Transit

Project Year: 2018

Total Previous Expenditures: \$0
Total Programmed Cost: \$174

Total Cost (Previous + Programmed): \$174

Project Description: Support planning efforts in the Nampa Urbanized Area.



Funding So	ource: FTA 53	07 SU			Local Match: 20.00% Funding Allocation: 100 % Alternative						
Cost Year	Preliminary Engineering	Preliminary Engineering Consulting	Right- of-Way	Utilities	Construction Engineering	Construction	Total	Federal Share	Local Share		
2014	0	0	0	0	0	0	0	0	0		
2015	0	0	0	0	0	0	0	0	0		
2016	0	0	0	0	0	0	0	0	0		
2017	0	0	0	0	0	0	0	0	0		
2018	0	174	0	0	0	0	174	139	35		
PD	0	0	0	0	0	0	0	0	0		
Fund Totals:	\$0	\$174	\$0	\$0	\$0	\$0	\$174	\$139	\$35		

Transit - Preventive Maintenance - FY2012

Key #: 12177

Requesting Agency: Valley Regional Transit

Project Year: 2015

Total Previous Expenditures: \$0
Total Programmed Cost: \$81

Total Cost (Previous + Programmed): \$81

Project Description: Provide preventive maintenance support for fixed route and demand

responsive transit service in the Nampa Urbanized Area.



Funding So	ource: FTA 53	07			Local Match: 20.00% Funding Allocation: 100 % Alternative						
Cost Year	Preliminary Engineering	Preliminary Engineering Consulting	Right- of-Way	Utilities	Construction Engineering	Construction	Total	Federal Share	Local Share		
2014	0	0	0	0	0	0	0	0	0		
2015	0	0	0	0	0	81	81	65	16		
2016	0	0	0	0	0	0	0	0	0		
2017	0	0	0	0	0	0	0	0	0		
2018	0	0	0	0	0	0	0	0	0		
PD	0	0	0	0	0	0	0	0	0		
Fund Totals:	\$0	\$0	\$0	\$0	\$0	\$81	\$81	\$65	\$16		

Transit - Preventive Maintenance, Boise - FY2013

Key # : 12758

Requesting Agency: Valley Regional Transit

Project Year: 2014

Total Previous Expenditures: \$0 Total Programmed Cost: \$1,723

Total Cost (Previous + Programmed): \$1,723

Project Description: Provide preventive maintenance support for fixed route and demand

responsive transit service in the Boise Urbanized Area.



Funding So	ource: FTA 53	07 LU			Local Match: 20.00% Funding Allocation: 100 % Alternative						
Cost Year	Preliminary Engineering	Preliminary Engineering Consulting	Right- of-Way	Utilities	Construction Engineering	Construction	Total	Federal Share	Local Share		
2014	0	0	0	0	0	1,723	1,723	1,378	345		
2015	0	0	0	0	0	0	0	0	0		
2016	0	0	0	0	0	0	0	0	0		
2017	0	0	0	0	0	0	0	0	0		
2018	0	0	0	0	0	0	0	0	0		
PD	0	0	0	0	0	0	0	0	0		
Fund Totals:	\$0	\$0	\$0	\$0	\$0	\$1,723	\$1,723	\$1,378	\$345		

Transit - Preventive Maintenance, Boise - FY2014

Key #: 12776

Requesting Agency: Valley Regional Transit

Project Year: 2014

Total Previous Expenditures: \$0
Total Programmed Cost: \$1,766

Total Cost (Previous + Programmed): \$1,766

Project Description: Provide preventive maintenance support for fixed route and demand

responsive transit service in the Boise Urbanized Area.



Funding So	ource: FTA 53	07 LU			Local Match: 20.00% Funding Allocation: 100 % Alternative						
Cost Year	Preliminary Engineering	Preliminary Engineering Consulting	Right- of-Way	Utilities	Construction Engineering	Construction	Total	Federal Share	Local Share		
2014	0	0	0	0	0	1,766	1,766	1,413	353		
2015	0	0	0	0	0	0	0	0	0		
2016	0	0	0	0	0	0	0	0	0		
2017	0	0	0	0	0	0	0	0	0		
2018	0	0	0	0	0	0	0	0	0		
PD	0	0	0	0	0	0	0	0	0		
Fund Totals:	\$0	\$0	\$0	\$0	\$0	\$1,766	\$1,766	\$1,413	\$353		

Transit - Preventive Maintenance, Boise - FY2015

Key # : 12793

Requesting Agency: Valley Regional Transit

Project Year: 2015

Total Previous Expenditures: \$0
Total Programmed Cost: \$1,371

Total Cost (Previous + Programmed): \$1,371

Project Description: Provide preventive maintenance support for fixed route and demand

responsive transit service in the Boise Urbanized Area.



Funding So	ource: FTA 53	07 LU			Local Match: 20.00% Funding Allocation: 100 % Alternative						
Cost Year	Preliminary Engineering	Preliminary Engineering Consulting	Right- of-Way	Utilities	Construction Engineering	Construction	Total	Federal Share	Local Share		
2014	0	0	0	0	0	0	0	0	0		
2015	0	0	0	0	0	1,371	1,371	1,097	274		
2016	0	0	0	0	0	0	0	0	0		
2017	0	0	0	0	0	0	0	0	0		
2018	0	0	0	0	0	0	0	0	0		
PD	0	0	0	0	0	0	0	0	0		
Fund Totals:	\$0	\$0	\$0	\$0	\$0	\$1,371	\$1,371	\$1,097	\$274		

Transit - Preventive Maintenance, Boise - FY2016

Key #: 13211

Requesting Agency: Valley Regional Transit

Project Year: 2016

Total Previous Expenditures: \$0
Total Programmed Cost: \$1,856

Total Cost (Previous + Programmed): \$1,856

Project Description: Provide preventive maintenance support for fixed route and demand

responsive transit service in the Boise Urbanized Area.



Funding So	ource: FTA 53	07 LU			Local Match: 20.00% Funding Allocation: 100 % Alternative						
Cost Year	Preliminary Engineering	Preliminary Engineering Consulting	Right- of-Way	Utilities	Construction Engineering	Construction	Total	Federal Share	Local Share		
2014	0	0	0	0	0	0	0	0	0		
2015	0	0	0	0	0	0	0	0	0		
2016	0	0	0	0	0	1,856	1,856	1,485	371		
2017	0	0	0	0	0	0	0	0	0		
2018	0	0	0	0	0	0	0	0	0		
PD	0	0	0	0	0	0	0	0	0		
Fund Totals:	\$0	\$0	\$0	\$0	\$0	\$1,856	\$1,856	\$1,485	\$371		

Transit - Preventive Maintenance, Boise - FY2017

Key #: 13794

Requesting Agency: Valley Regional Transit

Project Year: 2017

Total Previous Expenditures: \$0
Total Programmed Cost: \$1,902

Total Cost (Previous + Programmed): \$1,902

Project Description: Provide preventive maintenance support for fixed route and demand

responsive transit service in the Boise Urbanized Area.



Funding So	ource: FTA 53	07 LU			Local Match: 20.00% Funding Allocation: 100 % Alternative					
Cost Year	Preliminary Engineering	Preliminary Engineering Consulting	Right- of-Way	Utilities	Construction Engineering	Construction	Total	Federal Share	Local Share	
2014	0	0	0	0	0	0	0	0	0	
2015	0	0	0	0	0	0	0	0	0	
2016	0	0	0	0	0	0	0	0	0	
2017	0	0	0	0	0	1,902	1,902	1,522	380	
2018	0	0	0	0	0	0	0	0	0	
PD	0	0	0	0	0	0	0	0	0	
Fund Totals:	\$0	\$0	\$0	\$0	\$0	\$1,902	\$1,902	\$1,522	\$380	

Transit - Preventive Maintenance, Boise - FY2018

Key #: 14231

Requesting Agency: Valley Regional Transit

Project Year: 2018

Total Previous Expenditures: \$0
Total Programmed Cost: \$1,950

Total Cost (Previous + Programmed): \$1,950

Project Description: Provide preventive maintenance support for fixed route and demand

responsive transit service in the Boise Urbanized Area.



Funding So	ource: FTA 53	807 LU			Local Match	: 20.00% Fun	ding Alloca	ition: 100 % Altern	ative
Cost Year	Preliminary Engineering	Preliminary Engineering Consulting	Right- of-Way	Utilities	Construction Engineering	Construction	Total	Federal Share	Local Share
2014	0	0	0	0	0	0	0	0	0
2015	0	0	0	0	0	0	0	0	0
2016	0	0	0	0	0	0	0	0	0
2017	0	0	0	0	0	0	0	0	0
2018	0	0	0	0	0	1,950	1,950	1,560	390
PD	0	0	0	0	0	0	0	0	0
Fund Totals:	\$0	\$0	\$0	\$0	\$0	\$1,950	\$1,950	\$1,560	\$390

Transit - Preventive Maintenance, Nampa - FY2014

Key # : 12783

Requesting Agency: Valley Regional Transit

Project Year: 2015

Total Previous Expenditures: \$0
Total Programmed Cost: \$239

Total Cost (Previous + Programmed): \$239

Project Description: Provide preventive maintenance support for fixed route and demand

responsive transit service in the Nampa Urbanized Area.



Funding So	ource: FTA 53	07 SU			Local Match: 20.00% Funding Allocation: 100 % Alternative					
Cost Year	Preliminary Engineering	Preliminary Engineering Consulting	Right- of-Way	Utilities	Construction Engineering	Construction	Total	Federal Share	Local Share	
2014	0	0	0	0	0	0	0	0	0	
2015	0	0	0	0	0	239	239	191	48	
2016	0	0	0	0	0	0	0	0	0	
2017	0	0	0	0	0	0	0	0	0	
2018	0	0	0	0	0	0	0	0	0	
PD	0	0	0	0	0	0	0	0	0	
Fund Totals:	\$0	\$0	\$0	\$0	\$0	\$239	\$239	\$191	\$48	

Transit - Preventive Maintenance, Nampa - FY2015

Key #: 12800

Requesting Agency: Valley Regional Transit

Project Year: 2015

Total Previous Expenditures: \$0
Total Programmed Cost: \$245

Total Cost (Previous + Programmed): \$245

Project Description: Provide preventive maintenance support for fixed route and demand

responsive transit service in the Nampa Urbanized Area.



ınding So	ource: FTA 53	07 SU			Local Match: 20.00% Funding Allocation: 100 % Alternative						
Cost Year	Preliminary Engineering	Preliminary Engineering Consulting	Right- of-Way	Utilities	Construction Engineering	Construction	Total	Federal Share	Local Share		
2014	0	0	0	0	0	0	0	0	0		
2015	0	0	0	0	0	245	245	196	49		
2016	0	0	0	0	0	0	0	0	0		
2017	0	0	0	0	0	0	0	0	0		
2018	0	0	0	0	0	0	0	0	0		
PD	0	0	0	0	0	0	0	0	0		
Fund Totals:	\$0	\$0	\$0	\$0	\$0	\$245	\$245	\$196	\$49		

Transit - Preventive Maintenance, Nampa - FY2016

Key #: 13218

Requesting Agency: Valley Regional Transit

Project Year: 2016

Total Previous Expenditures: \$0
Total Programmed Cost: \$251

Total Cost (Previous + Programmed): \$251

Project Description: Provide preventive maintenance support for fixed route and demand

responsive transit service in the Nampa Urbanized Area.



Funding So	ource: FTA 53	07 SU			Local Match: 20.00% Funding Allocation: 100 % Alternative						
Cost Year	Preliminary Engineering	Preliminary Engineering Consulting	Right- of-Way	Utilities	Construction Engineering	Construction	Total	Federal Share	Local Share		
2014	0	0	0	0	0	0	0	0	0		
2015	0	0	0	0	0	0	0	0	0		
2016	0	0	0	0	0	251	251	201	50		
2017	0	0	0	0	0	0	0	0	0		
2018	0	0	0	0	0	0	0	0	0		
PD	0	0	0	0	0	0	0	0	0		
Fund Totals:	\$0	\$0	\$0	\$0	\$0	\$251	\$251	\$201	\$50		

Transit - Preventive Maintenance, Nampa - FY2017

Key #: 13795

Requesting Agency: Valley Regional Transit

Project Year: 2017

Total Previous Expenditures: \$0
Total Programmed Cost: \$258

Total Cost (Previous + Programmed): \$258

Project Description: Provide preventive maintenance support for fixed route and demand

responsive transit service in the Nampa Urbanized Area.



unding So	ource: FTA 53	07 SU			Local Match	: 20.00% Fun	ding Alloc	ation: 100 % Altern	ative
Cost Year	Preliminary Engineering	Preliminary Engineering Consulting	Right- of-Way	Utilities	Construction Engineering	Construction	Total	Federal Share	Local Share
2014	0	0	0	0	0	0	0	0	0
2015	0	0	0	0	0	0	0	0	0
2016	0	0	0	0	0	0	0	0	0
2017	0	0	0	0	0	258	258	206	52
2018	0	0	0	0	0	0	0	0	0
PD	0	0	0	0	0	0	0	0	0
Fund Totals:	\$0	\$0	\$0	\$0	\$0	\$258	\$258	\$206	\$52

Transit - Preventive Maintenance, Nampa - FY2018

Key # : 14236

Requesting Agency: Valley Regional Transit

Project Year: 2018

Total Previous Expenditures: \$0
Total Programmed Cost: \$264

Total Cost (Previous + Programmed): \$264

Project Description: Provide preventive maintenance support for fixed route and demand

responsive transit service in the Nampa Urbanized Area.



Funding So	ource: FTA 53	07 SU			Local Match	: 20.00% Fun	ding Allocat	ion: 100 % Altern	ative
Cost Year	Preliminary Engineering	Preliminary Engineering Consulting	Right- of-Way	Utilities	Construction Engineering	Construction	Total	Federal Share	Local Share
2014	0	0	0	0	0	0	0	0	0
2015	0	0	0	0	0	0	0	0	0
2016	0	0	0	0	0	0	0	0	0
2017	0	0	0	0	0	0	0	0	0
2018	0	0	0	0	0	264	264	211	53
PD	0	0	0	0	0	0	0	0	0
Fund Totals:	\$0	\$0	\$0	\$0	\$0	\$264	\$264	\$211	\$53

Transit - Purchase of Service Admin. and Implementation, Boise - FY2014

Key #: 14245

Requesting Agency: Valley Regional Transit

Project Year: 2015

Total Previous Expenditures: \$0
Total Programmed Cost: \$286

Total Cost (Previous + Programmed): \$286

Project Description: Provide administration and implementation of purchase of service in the

Cities of Meridian and Eagle in the Boise Urbanized Area.



unding So	ource: FTA 53	10 LU			Local Match	: 20.00% Fun	ding Alloca	ation: 100 % Alterr	native
Cost Year	Preliminary Engineering	Preliminary Engineering Consulting	Right- of-Way	Utilities	Construction Engineering	Construction	Total	Federal Share	Local Share
2014	0	0	0	0	0	0	0	0	0
2015	0	0	0	0	0	286	286	229	57
2016	0	0	0	0	0	0	0	0	0
2017	0	0	0	0	0	0	0	0	0
2018	0	0	0	0	0	0	0	0	0
PD	0	0	0	0	0	0	0	0	0
Fund Totals:	\$0	\$0	\$0	\$0	\$0	\$286	\$286	\$229	\$57

Transit - Purchase of Service Admin. and Implementation, Boise - FY2016

Key #: 13220

Requesting Agency: Valley Regional Transit

Project Year: 2016

Total Previous Expenditures: \$0
Total Programmed Cost: \$266

Total Cost (Previous + Programmed): \$266

Project Description: Program administration for mobility management projects in the Boise

Urbanized Area.



Funding So	ource: FTA 53	10 LU			Local Match	: 13.91% Fun	ding Alloca	tion: 100 % Altern	ative
Cost Year	Preliminary Engineering	Preliminary Engineering Consulting	Right- of-Way	Utilities	Construction Engineering	Construction	Total	Federal Share	Local Share
2014	0	0	0	0	0	0	0	0	0
2015	0	0	0	0	0	0	0	0	0
2016	0	0	0	0	0	266	266	229	37
2017	0	0	0	0	0	0	0	0	0
2018	0	0	0	0	0	0	0	0	0
PD	0	0	0	0	0	0	0	0	0
Fund Totals:	\$0	\$0	\$0	\$0	\$0	\$266	\$266	\$229	\$37

Transit - Purchase of Service Admin. and Implementation, Boise - FY2017

Key #: 13786

Requesting Agency: Valley Regional Transit

Project Year: 2017

Total Previous Expenditures: \$0
Total Programmed Cost: \$266

Total Cost (Previous + Programmed): \$266

Project Description: Provide administration and implementation of purchase of service in the Boise



unding So	ource: FTA 53	10 LU			Local Match	: 13.80% Fun	ding Alloca	ation: 100 % Altern	native
Cost Year	Preliminary Engineering	Preliminary Engineering Consulting	Right- of-Way	Utilities	Construction Engineering	Construction	Total	Federal Share	Local Share
2014	0	0	0	0	0	0	0	0	0
2015	0	0	0	0	0	0	0	0	0
2016	0	0	0	0	0	0	0	0	0
2017	0	0	0	0	0	266	266	229	37
2018	0	0	0	0	0	0	0	0	0
PD	0	0	0	0	0	0	0	0	0
Fund Totals:	\$0	\$0	\$0	\$0	\$0	\$266	\$266	\$229	\$37

Transit - Purchase of Service Admin. and Implementation, Boise - FY2018

Key #: 14228

Requesting Agency: Valley Regional Transit

Project Year: 2018

Total Previous Expenditures: \$0
Total Programmed Cost: \$265

Total Cost (Previous + Programmed): \$265

Project Description: Provide administration and implementation of purchase of service in the Boise

Urbanized Area.



								400.0/ 41	
inding So	ource: FTA 53	310 LU			Local Match	: 13.50% Fun	ding Alloca	ition: 100 % Alteri	native
Cost Year	Preliminary Engineering	Preliminary Engineering Consulting	Right- of-Way	Utilities	Construction Engineering	Construction	Total	Federal Share	Local Share
2014	0	0	0	0	0	0	0	0	0
2015	0	0	0	0	0	0	0	0	0
2016	0	0	0	0	0	0	0	0	0
2017	0	0	0	0	0	0	0	0	0
2018	0	0	0	0	0	265	265	229	36
PD	0	0	0	0	0	0	0	0	0
Fund Totals:	\$0	\$0	\$0	\$0	\$0	\$265	\$265	\$229	\$36

Transit - Purchase of Service Admin. and Implementation, Nampa - FY2015

Key #: 14246

Requesting Agency: Valley Regional Transit

Project Year: 2015

Total Previous Expenditures: \$0
Total Programmed Cost: \$261

Total Cost (Previous + Programmed): \$261

Project Description: Provide administration and implementation of purchase of service in the

Nampa Urbanized Area.



unding So	ource: FTA 53	10 SU			Local Match	: 20.00% Fun	ding Alloca	ation: 100 % Altern	ative
Cost Year	Preliminary Engineering	Preliminary Engineering Consulting	Right- of-Way	Utilities	Construction Engineering	Construction	Total	Federal Share	Local Share
2014	0	0	0	0	0	0	0	0	0
2015	0	0	0	0	0	261	261	209	52
2016	0	0	0	0	0	0	0	0	0
2017	0	0	0	0	0	0	0	0	0
2018	0	0	0	0	0	0	0	0	0
PD	0	0	0	0	0	0	0	0	0
Fund Totals:	\$0	\$0	\$0	\$0	\$0	\$261	\$261	\$209	\$52

Transit - Purchase of Service Admin. and Implementation, Nampa - FY2016

Key #: 14247

Requesting Agency: Valley Regional Transit

Project Year: 2016

Total Previous Expenditures: \$0
Total Programmed Cost: \$261

Total Cost (Previous + Programmed): \$261

Project Description: Provide administration and implementation of purchase of service in the

Nampa Urbanized Area.



Funding So	ource: FTA 53	10 SU		Local Match: 20.00% Funding Allocation: 100 % Alternative							
Cost Year	Preliminary Engineering	Preliminary Engineering Consulting	Right- of-Way	Utilities	Construction Engineering	Construction	Total	Federal Share	Local Share		
2014	0	0	0	0	0	0	0	0	0		
2015	0	0	0	0	0	0	0	0	0		
2016	0	0	0	0	0	261	261	209	52		
2017	0	0	0	0	0	0	0	0	0		
2018	0	0	0	0	0	0	0	0	0		
PD	0	0	0	0	0	0	0	0	0		
Fund Totals:	\$0	\$0	\$0	\$0	\$0	\$261	\$261	\$209	\$52		

Transit - Purchase of Service Admin. and Implementation, Nampa - FY2017

Key #: 14248

Requesting Agency: Valley Regional Transit

Project Year: 2017

Total Previous Expenditures: \$0
Total Programmed Cost: \$261

Total Cost (Previous + Programmed): \$261

Project Description: Provide administration and implementation of purchase of service in the

Nampa Urbanized Area.



unding So	ource: FTA 53	10 SU			Local Match: 20.00% Funding Allocation: 100 % Alternative						
Cost Year	Preliminary Engineering	Preliminary Engineering Consulting	Right- of-Way	Utilities	Construction Engineering	Construction	Total	Federal Share	Local Share		
2014	0	0	0	0	0	0	0	0	0		
2015	0	0	0	0	0	0	0	0	0		
2016	0	0	0	0	0	0	0	0	0		
2017	0	0	0	0	0	261	261	209	52		
2018	0	0	0	0	0	0	0	0	0		
PD	0	0	0	0	0	0	0	0	0		
Fund Totals:	\$0	\$0	\$0	\$0	\$0	\$261	\$261	\$209	\$52		

Transit - Purchase of Service Admin. and Implementation, Nampa - FY2018

Key #: 14249

Requesting Agency: Valley Regional Transit

Project Year: 2018

Total Previous Expenditures: \$0
Total Programmed Cost: \$261

Total Cost (Previous + Programmed): \$261

Project Description: Provide administration and implementation of purchase of service in the

Nampa Urbanized Area.



Funding So	ource: FTA 53	10 SU			Local Match	: 20.00% Fun	ding Alloca	ation: 100 % Altern	ative
Cost Year	Preliminary Engineering	Preliminary Engineering Consulting	Right- of-Way	Utilities	Construction Engineering	Construction	Total	Federal Share	Local Share
2014	0	0	0	0	0	0	0	0	0
2015	0	0	0	0	0	0	0	0	0
2016	0	0	0	0	0	0	0	0	0
2017	0	0	0	0	0	0	0	0	0
2018	0	0	0	0	0	261	261	209	52
PD	0	0	0	0	0	0	0	0	0
Fund Totals:	\$0	\$0	\$0	\$0	\$0	\$261	\$261	\$209	\$52

Transit - Replacement Vehicles, ACHD, Commuteride - FY2014

Key #: 14268

Requesting Agency: ACHD

Project Year: 2015

Total Previous Expenditures: \$0
Total Programmed Cost: \$175

Total Cost (Previous + Programmed): \$175

Project Description: Provide up to five (5) replacement vehicles for service starting in the Nampa

Urbanized Area.



unding So	ource: FTA 53	07 SU			Local Match	: 20.00% Fun	ding Alloca	ation: 100 % Altern	ative
Cost Year	Preliminary Engineering	Preliminary Engineering Consulting	Right- of-Way	Utilities	Construction Engineering	Construction	Total	Federal Share	Local Share
2014	0	0	0	0	0	0	0	0	0
2015	0	0	0	0	0	175	175	140	35
2016	0	0	0	0	0	0	0	0	0
2017	0	0	0	0	0	0	0	0	0
2018	0	0	0	0	0	0	0	0	0
PD	0	0	0	0	0	0	0	0	0
Fund Totals:	\$0	\$0	\$0	\$0	\$0	\$175	\$175	\$140	\$35

Transit - Valley Regional Transit Technology, Boise - FY2013

Key # : 13225

Requesting Agency: Valley Regional Transit

Project Year: 2014

Total Previous Expenditures: \$0
Total Programmed Cost: \$100

Total Cost (Previous + Programmed): \$100

Project Description: Purchase technology equipment for Valley Regional Transit in the Boise

Urbanized Area.



Funding So	ource: FTA 53	07 LU			Local Match	: 20.00% Fun	ding Alloca	ntion: 100 % Altern	native
Cost Year	Preliminary Engineering	Preliminary Engineering Consulting	Right- of-Way	Utilities	Construction Engineering	Construction	Total	Federal Share	Local Share
2014	0	0	0	0	0	100	100	80	20
2015	0	0	0	0	0	0	0	0	0
2016	0	0	0	0	0	0	0	0	0
2017	0	0	0	0	0	0	0	0	0
2018	0	0	0	0	0	0	0	0	0
PD	0	0	0	0	0	0	0	0	0
Fund Totals:	\$0	\$0	\$0	\$0	\$0	\$100	\$100	\$80	\$20

Transit - Valley Regional Transit Technology, Boise - FY2014

Key #: 13226

Requesting Agency: Valley Regional Transit

Project Year: 2015

Total Previous Expenditures: \$0
Total Programmed Cost: \$150

Total Cost (Previous + Programmed): \$150

Project Description: Purchase equipment to implement Valley Regional Transit's Technology Plan

in the Boise Urbanized Area.



unding So	ource: FTA 53	39 LU			Local Match	: 20.00% Fun	ding Alloc	ation: 100 % Altern	ative
Cost Year	Preliminary Engineering	Preliminary Engineering Consulting	Right- of-Way	Utilities	Construction Engineering	Construction	Total	Federal Share	Local Share
2014	0	0	0	0	0	0	0	0	0
2015	0	0	0	0	0	150	150	120	30
2016	0	0	0	0	0	0	0	0	0
2017	0	0	0	0	0	0	0	0	0
2018	0	0	0	0	0	0	0	0	0
PD	0	0	0	0	0	0	0	0	0
Fund Totals:	\$0	\$0	\$0	\$0	\$0	\$150	\$150	\$120	\$30

Transit - Valley Regional Transit Technology, Boise - FY2015

Key # : 13227

Requesting Agency: Valley Regional Transit

Project Year: 2015

Total Previous Expenditures: \$0
Total Programmed Cost: \$100

Total Cost (Previous + Programmed): \$100

Project Description: Purchase equipment to implement Valley Regional Transit's Technology Plan

in the Boise Urbanized Area.



Funding So	ource: FTA 53	39 LU			Local Match	: 20.00% Fun	ding Alloca	ation: 100 % Alterr	native
Cost Year	Preliminary Engineering	Preliminary Engineering Consulting	Right- of-Way	Utilities	Construction Engineering	Construction	Total	Federal Share	Local Share
2014	0	0	0	0	0	0	0	0	0
2015	0	0	0	0	0	100	100	80	20
2016	0	0	0	0	0	0	0	0	0
2017	0	0	0	0	0	0	0	0	0
2018	0	0	0	0	0	0	0	0	0
PD	0	0	0	0	0	0	0	0	0
Fund Totals:	\$0	\$0	\$0	\$0	\$0	\$100	\$100	\$80	\$20

Transit - Valley Regional Transit Technology, Boise - FY2016

Key #: 13228

Requesting Agency: Valley Regional Transit

Project Year: 2016

Total Previous Expenditures: \$0
Total Programmed Cost: \$100

Total Cost (Previous + Programmed): \$100

Project Description: Purchase equipment to implement Valley Regional Transit's Technology Plan

in the Boise Urbanized Area.



ınding So	ource: FTA 53	39 LU			Local Match	: 20.00% Fun	ding Alloca	ation: 100 % Alterr	native
Cost Year	Preliminary Engineering	Preliminary Engineering Consulting	Right- of-Way	Utilities	Construction Engineering	Construction	Total	Federal Share	Local Share
2014	0	0	0	0	0	0	0	0	0
2015	0	0	0	0	0	0	0	0	0
2016	0	0	0	0	0	100	100	80	20
2017	0	0	0	0	0	0	0	0	0
2018	0	0	0	0	0	0	0	0	0
PD	0	0	0	0	0	0	0	0	0
Fund Totals:	\$0	\$0	\$0	\$0	\$0	\$100	\$100	\$80	\$20

Transit - Valley Regional Transit Technology, Boise - FY2017

Key #: 13796

Requesting Agency: Valley Regional Transit

Project Year: 2017

Total Previous Expenditures: \$0
Total Programmed Cost: \$100

Total Cost (Previous + Programmed): \$100

Project Description: Purchase equipment to implement Valley Regional Transit's Technology Plan

in the Boise Urbanized Area.



unding So	ource: FTA 53	39 LU			Local Match	: 20.00% Fun	ding Alloca	ation: 100 % Alterr	native
Cost Year	Preliminary Engineering	Preliminary Engineering Consulting	Right- of-Way	Utilities	Construction Engineering	Construction	Total	Federal Share	Local Share
2014	0	0	0	0	0	0	0	0	0
2015	0	0	0	0	0	0	0	0	0
2016	0	0	0	0	0	0	0	0	0
2017	0	0	0	0	0	100	100	80	20
2018	0	0	0	0	0	0	0	0	0
PD	0	0	0	0	0	0	0	0	0
Fund Totals:	\$0	\$0	\$0	\$0	\$0	\$100	\$100	\$80	\$20

Transit - Valley Regional Transit Technology, Boise - FY2018

Key #: 14232

Requesting Agency: Valley Regional Transit

Project Year: 2018

Total Previous Expenditures: \$0
Total Programmed Cost: \$100

Total Cost (Previous + Programmed): \$100

Project Description: Purchase equipment to implement Valley Regional Transit's Technology Plan

in the Boise Urbanized Area.



Funding So	ource: FTA 53	39 LU			Local Match	: 20.00% Fun	ding Alloca	ation: 100 % Altern	ative
Cost Year	Preliminary Engineering	Preliminary Engineering Consulting	Right- of-Way	Utilities	Construction Engineering	Construction	Total	Federal Share	Local Share
2014	0	0	0	0	0	0	0	0	0
2015	0	0	0	0	0	0	0	0	0
2016	0	0	0	0	0	0	0	0	0
2017	0	0	0	0	0	0	0	0	0
2018	0	0	0	0	0	100	100	80	20
PD	0	0	0	0	0	0	0	0	0
Fund Totals:	\$0	\$0	\$0	\$0	\$0	\$100	\$100	\$80	\$20

Transit - Vans - FY2009

Key #: 11787

Requesting Agency: ACHD

Project Year: 2015

Total Previous Expenditures:
Total Programmed Cost: (\$97)
Total Cost (Previous + Programmed):

Project Description: New and replacement Commuteride van purchase.



Purchase Commuter Vans

Funding So	ource: STP-TN	ЛΑ			Local Match	: 7.34% Fun	ding Alloca	ation:	
Cost Year	Preliminary Engineering	Preliminary Engineering Consulting	Right- of-Way	Utilities	Construction Engineering	Construction	Total	Federal Share	Local Share
2014	0	0	0	0	0	0	0	0	0
2015	0	0	0	0	0	-97	-97	-90	-7
2016	0	0	0	0	0	0	0	0	0
2017	0	0	0	0	0	0	0	0	0
2018	0	0	0	0	0	0	0	0	0
PD	0	0	0	0	0	0	0	0	0
Fund Totals:	\$0	\$0	\$0	\$0	\$0	(\$97)	(\$97)	(\$90)	(\$7)

Transit - Vehicle Maintenance, Kuna Senior Center, Boise

Key #: T307

Requesting Agency: Kuna Senior Center

Project Year: 2015

Total Previous Expenditures: \$0
Total Programmed Cost: \$5

Total Cost (Previous + Programmed): \$5

Project Description: Provide general maintenance on two vehicles for the Kuna Senior Center

using funds from the Boise Urbanized Area. The vehicles travel between the cities of Kuna and Boise. Project uses FY2014 funding. (Federal = \$4,000)

Funding So	ource: FTA 53	10 LU			Local Match	: 20.00% Fur	ding Alloc	ation: 100 % Alterr	native
Cost Year	Preliminary Engineering	Preliminary Engineering Consulting	Right- of-Way	Utilities	Construction Engineering	Construction	Total	Federal Share	Local Share
2014	0	0	0	0	0	0	0	0	0
2015	0	0	0	0	0	5	5	4	1
2016	0	0	0	0	0	0	0	0	0
2017	0	0	0	0	0	0	0	0	0
2018	0	0	0	0	0	0	0	0	0
PD	0	0	0	0	0	0	0	0	0
Fund Totals:	\$0	\$0	\$0	\$0	\$0	\$5	\$5	\$4	\$1

Transit - Vehicle Replacement Melba, EOA

Key # : New3

Requesting Agency: EOA Project Year: 2015


Total Previous Expenditures: \$0
Total Programmed Cost: \$52

Total Cost (Previous + Programmed): \$52

Project Description: Replace a vehicle for the Melba Valley Senior Center. The Canyon County

Elderly Opportunity Agency (EOA) is the sponsor of this project. (Federal =

\$42,000)



Funding So	ource: FTA 53	39 Rural			Local Match	: 20.00% Fun	ding Alloc	ation: 100 % Alternative
Cost Year	Preliminary Engineering	Preliminary Engineering Consulting	Right- of-Way	Utilities	Construction Engineering	Construction	Total	Federal Local Share Share
2014	0	0	0	0	0	0	0	0 0
2015	0	0	0	0	0	52	52	42 10
2016	0	0	0	0	0	0	0	0 0
2017	0	0	0	0	0	0	0	0 0
2018	0	0	0	0	0	0	0	0 0
PD	0	0	0	0	0	0	0	0 0
Fund Totals:	\$0	\$0	\$0	\$0	\$0	\$52	\$52	\$42 \$10

Transit - Vehicle Replacement Parma, EOA

Key # : New1

Requesting Agency: EOA Project Year: 2015

Total Previous Expenditures: \$0
Total Programmed Cost: \$52

Total Cost (Previous + Programmed): \$52

Project Description: Replace a vehicle for the Parma Senior Center. The Canyon County Elderly

Opportunity Agency (EOA) is the sponsor of this project. (Federal = \$42,000)



unding So	ource: FTA 53	39 Rural			Local Match	: 20.00% Fun	ding Alloc	cation: 100 % Alternative	
Cost Year	Preliminary Engineering	Preliminary Engineering Consulting	Right- of-Way	Utilities	Construction Engineering	Construction	Total	Federal Local Share Share	
2014	0	0	0	0	0	0	0	0 0	
2015	0	0	0	0	0	52	52	42 10	
2016	0	0	0	0	0	0	0	0 0	
2017	0	0	0	0	0	0	0	0 0	
2018	0	0	0	0	0	0	0	0 0	
PD	0	0	0	0	0	0	0	0 0	
Fund Totals:	\$0	\$0	\$0	\$0	\$0	\$52	\$52	\$42 \$10	

Transit - Vehicle Replacement, Good Samaritan Society, Boise

Key # : T308

Requesting Agency: Boise Good Samaritan

Project Year: 2015

Total Previous Expenditures: \$0
Total Programmed Cost: \$50

Total Cost (Previous + Programmed): \$50

Project Description: Provide a replacement, wheel-chair accessible, vehicle for Boise Good

Samaritan Society for service in the Boise Urbanized Area. Project uses

FY2014 and FY2015 funding. (Federal = \$40,000)

unding So	ource: FTA 53	10 LU			Local Match	: 20.00% Fun	ding Alloc	ation: 100 % Alternati	ve
Cost Year	Preliminary Engineering	Preliminary Engineering Consulting	Right- of-Way	Utilities	Construction Engineering	Construction	Total		Local Share
2014	0	0	0	0	0	0	0	0	0
2015	0	0	0	0	0	50	50	40	10
2016	0	0	0	0	0	0	0	0	0
2017	0	0	0	0	0	0	0	0	0
2018	0	0	0	0	0	0	0	0	0
PD	0	0	0	0	0	0	0	0	0
Fund Totals:	\$0	\$0	\$0	\$0	\$0	\$50	\$50	\$40	\$10

Transit - YMCA GoRide Community Service, Caldwell YMCA - FY2014

Key #: 14266

Requesting Agency: Valley Regional Transit

Project Year: 2015

Total Previous Expenditures: \$0
Total Programmed Cost: \$109

Total Cost (Previous + Programmed): \$109

Project Description: Provide service between Caldwell schools and the YMCA.



Funding So	ource: FTA 53	07 SU			Local Match: 50.00% Funding Allocation: 100 % Alternative							
Cost Year	Preliminary Engineering	Preliminary Engineering Consulting	Right- of-Way	Utilities	Construction Engineering	Construction	Total	Federal Share	Local Share			
2014	0	0	0	0	0	0	0	0	0			
2015	0	0	0	0	0	109	109	55	55			
2016	0	0	0	0	0	0	0	0	0			
2017	0	0	0	0	0	0	0	0	0			
2018	0	0	0	0	0	0	0	0	0			
PD	0	0	0	0	0	0	0	0	0			
Fund Totals:	\$0	\$0	\$0	\$0	\$0	\$109	\$109	\$55	\$55			

Transit -Fixed Line and Demand Reponse Operations, Nampa

Key # : 12174

Requesting Agency: Valley Regional Transit

Project Year: 2015

Total Previous Expenditures:
Total Programmed Cost: \$516
Total Cost (Previous + Programmed):

Project Description: Provide operating funds for demand response service in the Nampa

Urbanized Area. (Federal = \$413,000)



Funding So	ource: FTA 53	07			Local Match: 20.00% Funding Allocation: 100 % Alternative						
Cost Year	Preliminary Engineering	Preliminary Engineering Consulting	Right- of-Way	Utilities	Construction Engineering	Construction	Total	Federal Share	Local Share		
2014	0	0	0	0	0	0	0	0	0		
2015	0	0	0	0	0	516	516	413	103		
2016	0	0	0	0	0	0	0	0	0		
2017	0	0	0	0	0	0	0	0	0		
2018	0	0	0	0	0	0	0	0	0		
PD	0	0	0	0	0	0	0	0	0		
Fund Totals:	\$0	\$0	\$0	\$0	\$0	\$516	\$516	\$413	\$103		

Transit -Technology Implementation, VRT - FY2013

Key #: 13830

Requesting Agency: Valley Regional Transit

Project Year: 2015

Total Previous Expenditures: \$0
Total Programmed Cost: \$100

Total Cost (Previous + Programmed): \$100

Project Description: This project will install automatic passenger counters, fare collection system

upgrades, driver vehicle entry system for vehicle sharing pool and smart bus

technology.



Funding So	ource: FTA 53	39 LU			Local Match: 20.00% Funding Allocation: 100 % Alternative						
Cost Year	Preliminary Engineering	Preliminary Engineering Consulting	Right- of-Way	Utilities	Construction Engineering	Construction	Total	Federal Share	Local Share		
2014	0	0	0	0	0	0	0	0	0		
2015	0	0	0	0	0	100	100	80	20		
2016	0	0	0	0	0	0	0	0	0		
2017	0	0	0	0	0	0	0	0	0		
2018	0	0	0	0	0	0	0	0	0		
PD	0	0	0	0	0	0	0	0	0		
Fund Totals:	\$0	\$0	\$0	\$0	\$0	\$100	\$100	\$80	\$20		

Travel Survey and Transit On-Board Data Collection, COMPASS

Key #: 13048

Requesting Agency: COMPASS

Project Year: 2015


Total Previous Expenditures: \$0
Total Programmed Cost: \$350

Total Cost (Previous + Programmed): \$350

Project Description: This is a minor update to collect household travel characterics and on-board

transit ridership data within Ada County and Canyon County. The study will

use a small sample size for use in verification in trip characteristics.



ınding So	ource: STP-TN	ЛΑ			Local Match	: 7.34% Fun	ding Alloca	tion: Other - Not	Classified
Cost Year	Preliminary Engineering	Preliminary Engineering Consulting	Right- of-Way	Utilities	Construction Engineering	Construction	Total	Federal Share	Local Share
2014	0	0	0	0	0	0	0	0	0
2015	0	350	0	0	0	0	350	324	26
2016	0	0	0	0	0	0	0	0	0
2017	0	0	0	0	0	0	0	0	0
2018	0	0	0	0	0	0	0	0	0
PD	0	0	0	0	0	0	0	0	0
Fund Totals:	\$0	\$350	\$0	\$0	\$0	\$0	\$350	\$324	\$26

US 20/26 and Farmway Road Intersection, Canyon County

Key #: 18852

Requesting Agency: ITD Project Year: 2018

Total Previous Expenditures: \$0
Total Programmed Cost: \$400

Total Cost (Previous + Programmed): \$400

Project Description: Project will add a left-turn lane on north-bound US 20/26 to Farmway Road

and add a flashing beacon to existing warning signs.

Funding So	ource: Restor	ation			Local Match	: 7.34% Fur	ding Allocat	ion:	
Cost Year	Preliminary Engineering	Preliminary Engineering Consulting	Right- of-Way	Utilities	Construction Engineering	Construction	Total	Federal Share	Local Share
2014	0	0	0	0	0	0	0	0	0
2015	0	0	0	0	0	0	0	0	0
2016	0	0	0	0	0	0	0	0	0
2017	0	0	0	0	0	0	0	0	0
2018	0	0	0	0	0	400	400	371	29
PD	0	0	0	0	0	0	0	0	0
Fund Totals:	\$0	\$0	\$0	\$0	\$0	\$400	\$400	\$371	\$29

US 20/26, Branstetter Street to Junction I-184, Boise

Key #: 13928

Requesting Agency: ITD Project Year: 2017

Total Previous Expenditures: \$0 **Total Programmed Cost:** \$2,732

Total Cost (Previous + Programmed): \$2,732

Project Description: Project will resurface US 20/26 from Branstetter Street to Junction I-184 in

Boise.



Funding So	ource: Pavem	ent Preserva	tion		Local Match: 7.73% Funding Allocation: 100 % Road						
Cost Year	Preliminary Engineering	Preliminary Engineering Consulting	Right- of-Way	Utilities	Construction Engineering	Construction	Total	Federal Share	Local Share		
2014	100	0	0	0	0	0	100	92	8		
2015	0	0	0	0	0	0	0	0	0		
2016	0	0	0	0	0	0	0	0	0		
2017	0	0	0	0	343	2,289	2,632	2,429	203		
2018	0	0	0	0	0	0	0	0	0		
PD	0	0	0	0	0	0	0	0	0		
Fund Totals:	\$100	\$0	\$0	\$0	\$343	\$2,289	\$2,732	\$2,521	\$211		

US 20/26, Broadway Bridge, Boise

Key #: 11588

Requesting Agency: ITD Project Year: 2015

Total Previous Expenditures: \$702 **Total Programmed Cost:** \$18,850

Total Cost (Previous + Programmed): \$19,552

Project Description: Rebuild the Broadway Bridge including pedestrian facilities. Expand to a six-

lane section.



unding So	ource: Bridge				Local Match: 7.34% Funding Allocation: 100 % Road						
Cost Year	Preliminary Engineering	Preliminary Engineering Consulting	Right- of-Way	Utilities	Construction Engineering	Construction	Total	Federal Share	Local Share		
2014	260	340	0	0	0	0	600	556	44		
2015	0	0	0	0	1,063	10,141	11,204	10,382	822		
2016	0	0	0	0	0	0	0	0	0		
2017	0	0	0	0	0	0	0	0	0		
2018	0	0	0	0	0	0	0	0	0		
PD	0	0	0	0	0	0	0	0	0		
Fund Totals:	\$260	\$340	\$0	\$0	\$1,063	\$10,141	\$11,804	\$10,938	\$866		

Funding So	ource: Restor	ation			Local Match: 7.34% Funding Allocation: 100 % Road							
Cost Year	Preliminary Engineering	Preliminary Engineering Consulting	Right- of-Way	Utilities	Construction Engineering	Construction	Total		ocal Share			
2014	0	1,000	1,000	0	0	0	2,000	1,853	147			
2015	0	0	0	0	0	5,046	5,046	4,676	370			
2016	0	0	0	0	0	0	0	0	0			
2017	0	0	0	0	0	0	0	0	0			
2018	0	0	0	0	0	0	0	0	0			
PD	0	0	0	0	0	0	0	0	0			
Fund Totals:	\$0	\$1,000	\$1,000	\$0	\$0	\$5,046	\$7,046	\$6,529	\$517			

US 20/26, Corridor Preservation, Caldwell to Boise

Key #: 07826

Requesting Agency: ITD Project Year: 2017

Total Previous Expenditures: \$3,492 Total Programmed Cost: \$204

Total Cost (Previous + Programmed): \$3,696

Project Description: Acquire right-of-way for corridor preservation.



Funding So	Cost Preliminary Year Preliminary Engineering Consulting Preliminary Engineering Consulting Ut 2014 0 0 51 2015 0 0 51 2016 0 51 2017 0 0 51 2018 0 0 0				Local Match: 7.34% Funding Allocation: 100 % Road							
		Engineering	•	Utilities	Construction Engineering	Construction	Total	Federal Share	Local Share			
2014	0	0	51	0	0	0	51	47	4			
2015	0	0	51	0	0	0	51	47	4			
2016	0	0	51	0	0	0	51	47	4			
2017	0	0	51	0	0	0	51	47	4			
2018	0	0	0	0	0	0	0	0	0			
PD	0	0	0	0	0	0	0	0	0			
Fund Totals:	\$0	\$0	\$204	\$0	\$0	\$0	\$204	\$189	\$15			

US 20/26, Intersections of Meridian Road and Locust Grove Road, Meridian

Key #: 13941

Requesting Agency: ITD Project Year: 2018

Total Previous Expenditures: \$0
Total Programmed Cost: \$1,410

Total Cost (Previous + Programmed): \$1,410

Project Description: Project will add right turn lanes on the eastbound side of US 20/26 at

Meridian Road and Locust Grove Road in Meridian.



unding So	ource: HSIP		Local Match: 100.00% Funding Allocation: 100 % Road								
Cost Year	Preliminary Engineering	Preliminary Engineering Consulting	Right- of-Way	Utilities	Construction Engineering	Construction	Total	Federal Share	Local Share		
2014	100	0	0	0	0	0	100	0	100		
2015	0	0	0	0	0	0	0	0	0		
2016	0	0	0	0	0	0	0	0	0		
2017	0	0	0	0	0	0	0	0	0		
2018	0	0	0	0	97	1,213	1,310	0	1,310		
PD	0	0	0	0	0	0	0	0	0		
Fund Totals:	\$100	\$0	\$0	\$0	\$97	\$1,213	\$1,410	\$0	\$1,410		

US 20/26, Locust Grove Road to Cloverdale Road, Meridian

Key #: 13927

Requesting Agency: ITD Project Year: 2017

Total Previous Expenditures: \$0
Total Programmed Cost: \$3,276

Total Cost (Previous + Programmed): \$3,276

Project Description: Project will resurface US 20/26 from Locust Grove Road to Cloverdale Road. ,



Funding So	ource: Pavem	ent Preserva	tion		Local Match: 7.73% Funding Allocation: 100 % Road					
Cost Year	Preliminary Engineering	Preliminary Engineering Consulting	Right- of-Way	Utilities	Construction Engineering	Construction	Total	Federal Share	Local Share	
2014	100	0	0	0	0	0	100	92	8	
2015	0	0	0	0	0	0	0	0	0	
2016	0	0	0	0	0	0	0	0	0	
2017	0	0	0	0	414	2,762	3,176	2,930	246	
2018	0	0	0	0	0	0	0	0	0	
PD	0	0	0	0	0	0	0	0	0	
Fund Totals:	\$100	\$0	\$0	\$0	\$414	\$2,762	\$3,276	\$3,023	\$253	

US 20/26, Smeed Parkway to Middleton Road, Caldwell

Key #: 13921

Requesting Agency: ITD

Project Year: PD

Total Previous Expenditures: \$0 Total Programmed Cost: \$600

Total Cost (Previous + Programmed): \$600

Project Description: Project will design a project to reconstruct, realign, and widen US 20/26 from

Smeed Parkway to Middleton Road in Caldwell. Construction is expected to

cost \$12.3 million but is considered "unfunded."



Funding So	ource: Early D	Development	(ED)		Local Match	ation: 100 % Road			
Cost Year	Preliminary Engineering	Preliminary Engineering Consulting	Right- of-Way	Utilities	Construction Engineering	Construction	Total	Federal Loca Share Shar	
2014	300	0	0	0	0	0	300	278 22	
2015	150	0	0	0	0	0	150	139 11	
2016	150	0	0	0	0	0	150	139 11	
2017	0	0	0	0	0	0	0	0 0	
2018	0	0	0	0	0	0	0	0 0	
PD	0	0	0	0	0	0	0	0 0	
Fund Totals:	\$600	\$0	\$0	\$0	\$0	\$0	\$600	\$556 \$44	

US 95, Anderson Corner Road Improvements, Canyon County

Key #: 13836

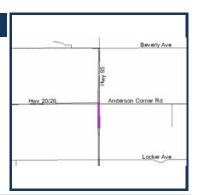
Requesting Agency: ITD Project Year: 2014

Total Previous Expenditures: \$0 **Total Programmed Cost:** \$275

Total Cost (Previous + Programmed): \$275

Project Description: Construct a new northbound right-turn lane onto Anderson Corner Road and

extend southbound acceleration lane by one-quarter mile.



Funding So	ource: State				Local Match: 100.00% Funding Allocation: 100 % Road					
Cost Year	Preliminary Engineering	Preliminary Engineering Consulting	Right- of-Way	Utilities	Construction Engineering	Construction	Total	Federal Share	Local Share	
2014	0	0	0	0	24	0	24	0	24	
2015	0	0	0	0	0	0	0	0	0	
2016	0	0	0	0	0	0	0	0	0	
2017	0	0	0	0	0	0	0	0	0	
2018	0	0	0	0	0	0	0	0	0	
PD	0	0	0	0	0	0	0	0	0	
Fund Totals:	\$0	\$0	\$0	\$0	\$24	\$0	\$24	\$0	\$24	

Funding So	ource: State -	Unallocated			Local Match: 100.00% Funding Allocation: 100 % Road					
Cost Year	Preliminary Engineering	Preliminary Engineering Consulting	Right- of-Way	Utilities	Construction Engineering	Construction	Total	Federal Share	Local Share	
2014	0	0	0	0	0	251	251	0	251	
2015	0	0	0	0	0	0	0	0	0	
2016	0	0	0	0	0	0	0	0	0	
2017	0	0	0	0	0	0	0	0	0	
2018	0	0	0	0	0	0	0	0	0	
PD	0	0	0	0	0	0	0	0	0	
Fund Totals:	\$0	\$0	\$0	\$0	\$0	\$251	\$251	\$0	\$251	

Ustick Road, Linder Road to Meridian Road, Meridian

Key # : RD202-35

Requesting Agency: ACHD

Project Year: 2018

Total Previous Expenditures: \$0
Total Programmed Cost: \$3,795

Total Cost (Previous + Programmed): \$3,795

Project Description: Widen roadway to five (5) lanes with curb, gutter, sidewalks and bike lanes.



Funding So	ource: Local (Regionally S	ignificar	nt)	Local Match: 100.00% Funding Allocation: 75 % Road 25 % Alternative						
Cost Year	Preliminary Engineering	Preliminary Engineering Consulting	Right- of-Way	Utilities	Construction Engineering	Construction	Total	Federal Share	Local Share		
2014	0	0	0	0	0	0	0	0	0		
2015	0	0	440	0	0	0	440	0	440		
2016	0	0	0	0	0	0	0	0	0		
2017	0	0	0	0	0	1,250	1,250	0	1,250		
2018	0	0	0	415	40	1,650	2,105	0	2,105		
PD	0	0	0	0	0	0	0	0	0		
Fund Totals:	\$0	\$0	\$440	\$415	\$40	\$2,900	\$3,795	\$0	\$3,795		

Ustick Road, Locust Grove to Leslie Way, Meridian

Key #: RD205-05

Requesting Agency: ACHD

Project Year: 2014

Total Previous Expenditures: \$675
Total Programmed Cost: \$2,330

Total Cost (Previous + Programmed): \$3,005

Project Description: Widen roadway from two (2) lanes to five (5) lanes with curb, gutter,

sidewalks and bike lanes, per the 2009 CIP update and North Meridian Plan. The Locust Grove intersection must be constructed before or concurrently

with this project.



Funding So	ource: Local (Regionally S	ignificar	nt)	Local Match: 100.00% Funding Allocation: 75 % Road 25 % Alternative					
Cost Year	Preliminary Engineering	Preliminary Engineering Consulting	Right- of-Way	Utilities	Construction Engineering	Construction	Total	Federal Share	Local Share	
2014	0	0	0	150	40	2,140	2,330	0	2,330	
2015	0	0	0	0	0	0	0	0	0	
2016	0	0	0	0	0	0	0	0	0	
2017	0	0	0	0	0	0	0	0	0	
2018	0	0	0	0	0	0	0	0	0	
PD	0	0	0	0	0	0	0	0	0	
Fund Totals:	\$0	\$0	\$0	\$150	\$40	\$2,140	\$2,330	\$0	\$2,330	

Ustick Road, Meridian Road to Locust Grove Road, Meridian

Key # : RD202-37

Requesting Agency: ACHD

Project Year: 2017

Total Previous Expenditures: \$0 **Total Programmed Cost:** \$5,415

Total Cost (Previous + Programmed): \$5,415

Project Description: Widening roadway from two (2) - lane to five (5) - lane urban section with

curbs, gutter, sidewalks and bike lanes. Acquire 96 feet of right-of-way.



Funding So	ource: Local (Regionally S	ignificar	nt)	Local Match: 100.00% Funding Allocation: 75 % Road 25 % Alternative						
Cost Year	Preliminary Engineering	Preliminary Engineering Consulting	Right- of-Way	Utilities	Construction Engineering	Construction	Total	Federal Share	Local Share		
2014	0	0	0	0	0	0	0	0	0		
2015	0	0	0	0	0	0	0	0	0		
2016	510	0	0	0	0	0	510	0	510		
2017	510	0	300	150	45	3,900	4,905	0	4,905		
2018	0	0	0	0	0	0	0	0	0		
PD	0	0	0	0	0	0	0	0	0		
Fund Totals:	\$1,020	\$0	\$300	\$150	\$45	\$3,900	\$5,415	\$0	\$5,415		