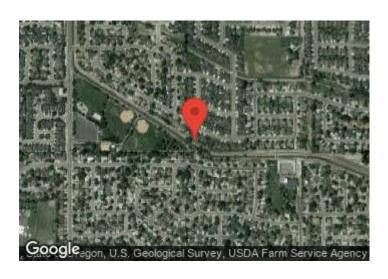


Meridian - Tully Park

*Please Note: Counter experienced technical difficulties and did not record from 04.19.2019 - 11.07.2019. Calculated averages have been adjusted for this. Period Analyzed: Tuesday, January 01, 2019 to Tuesday, December 31, 2019

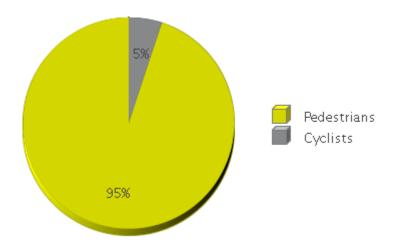






	Total Traffic for the Analyzed	Daily	Busiest Day of the Week	Busiest Month of the Year	Distribution	
	Period				IN	OUT
Pedestrians	72,186	443	Monday	March 19: 37,759	81	19
Cyclists	3,868	24	Saturday	March 19: 1,543	45	55

IN: In = West OUT: Out = East



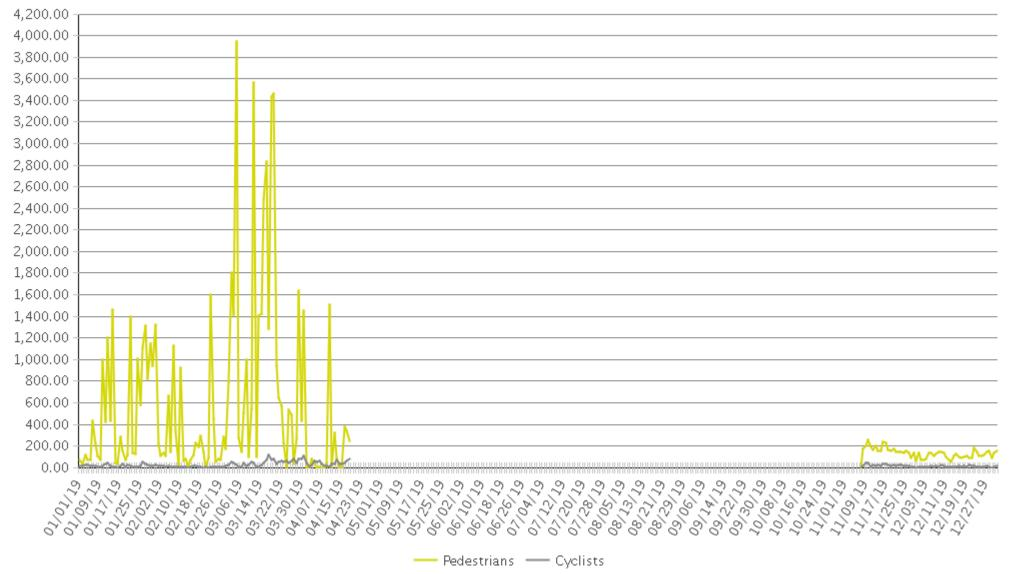
1 / 6 02/04/2020



Meridian - Tully Park



*Please Note: Counter experienced technical difficulties and did not record from 04.19.2019 – 11.07.2019. Calculated averages have been adjusted for this. Period Analyzed: Tuesday, January 01, 2019 to Tuesday, December 31, 2019



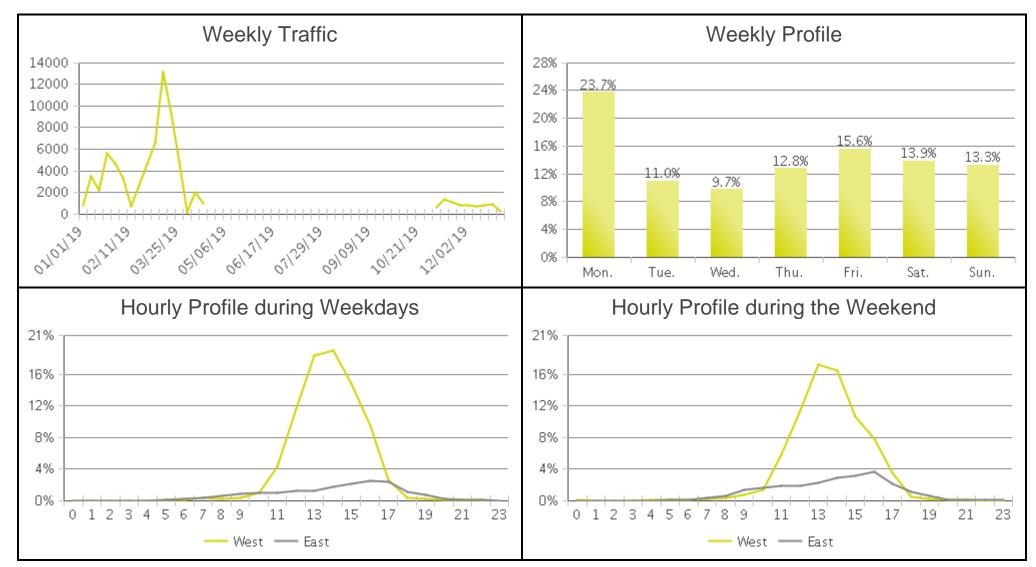
02/04/2020 3 / 6



Meridian - Tully Park (Pedestrians)







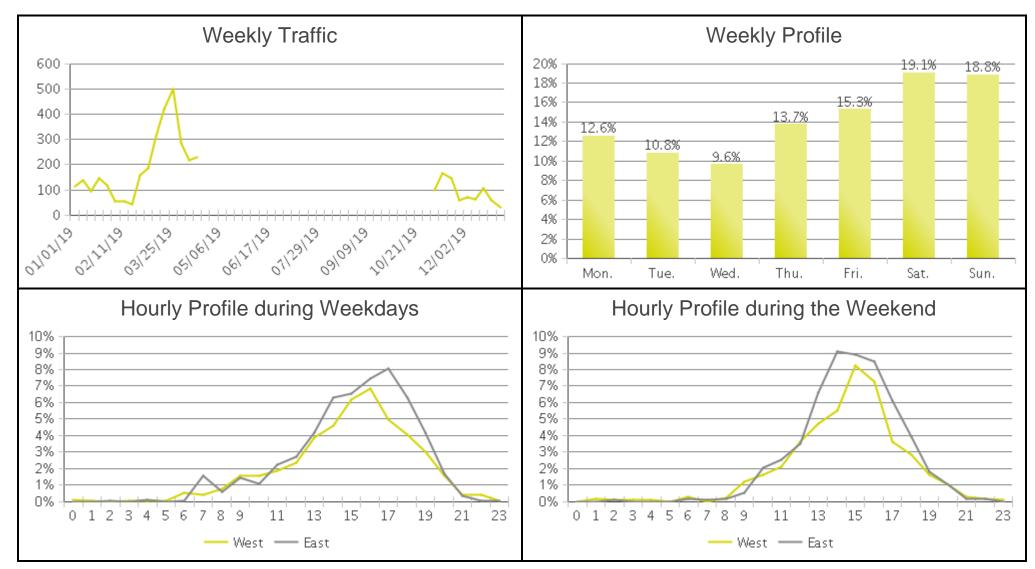
02/04/2020 4 / 6



Meridian - Tully Park (Cyclists)







02/04/2020 5 / 6

02/04/2020 6 / 6