

Nampa - Wilson Pathway Period Analyzed: Tuesday, January 01, 2019 to Tuesday, December 31, 2019

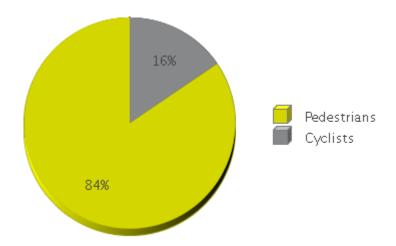






	Total Traffic for the Analyzed Period	Daily	Busiest Day of the Week		Distribution	
					IN	OUT
Pedestrians	77,591	213	Monday	August 19: 9,652	52	48
Cyclists	14,244	39	Sunday	July 19: 2,651	51	49

IN: East **OUT: West**



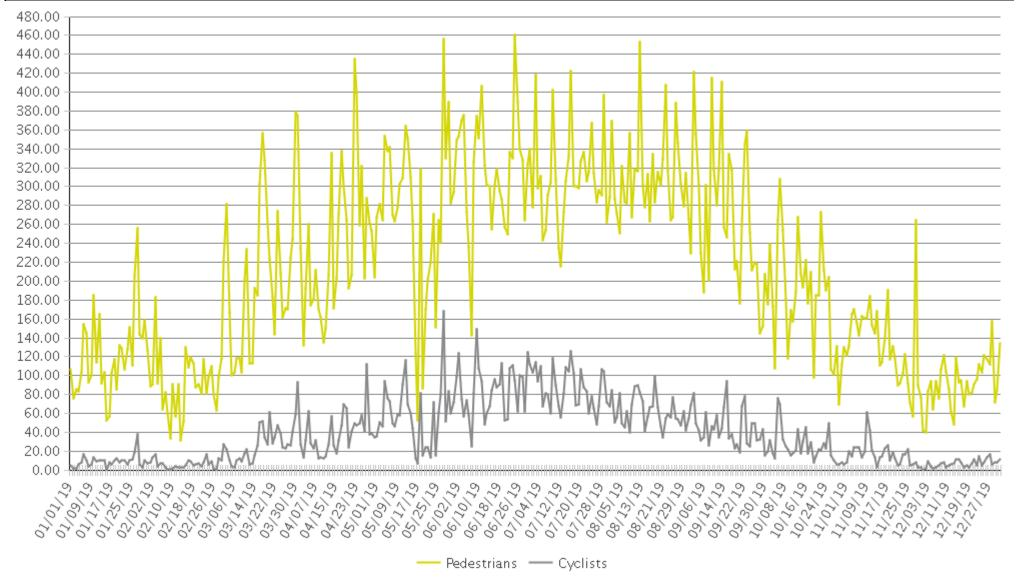
02/04/2020



Nampa - Wilson Pathway



Period Analyzed: Tuesday, January 01, 2019 to Tuesday, December 31, 2019

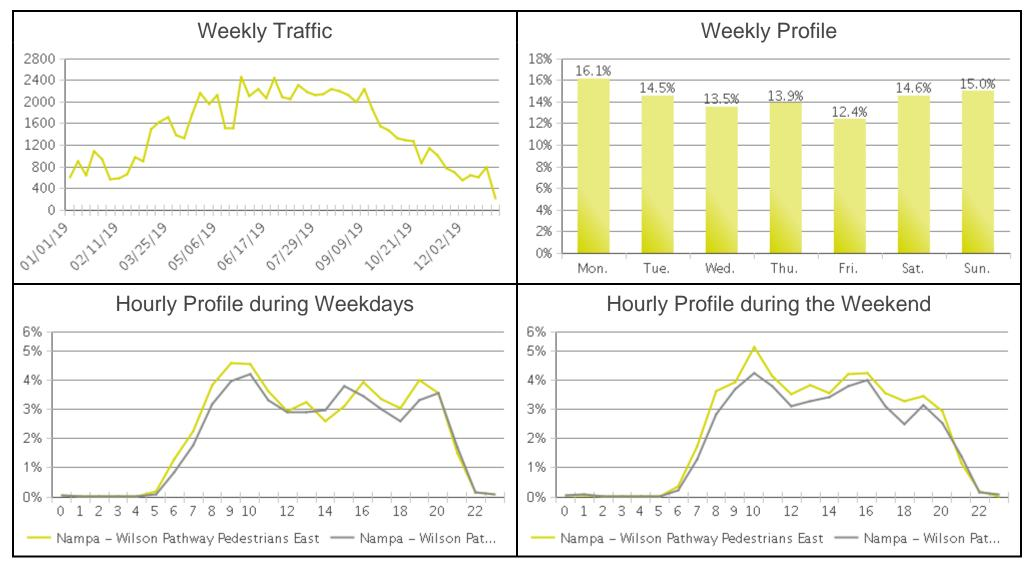




Nampa - Wilson Pathway (Pedestrians)

Period Analyzed: Tuesday, January 01, 2019 to Tuesday, December 31, 2019





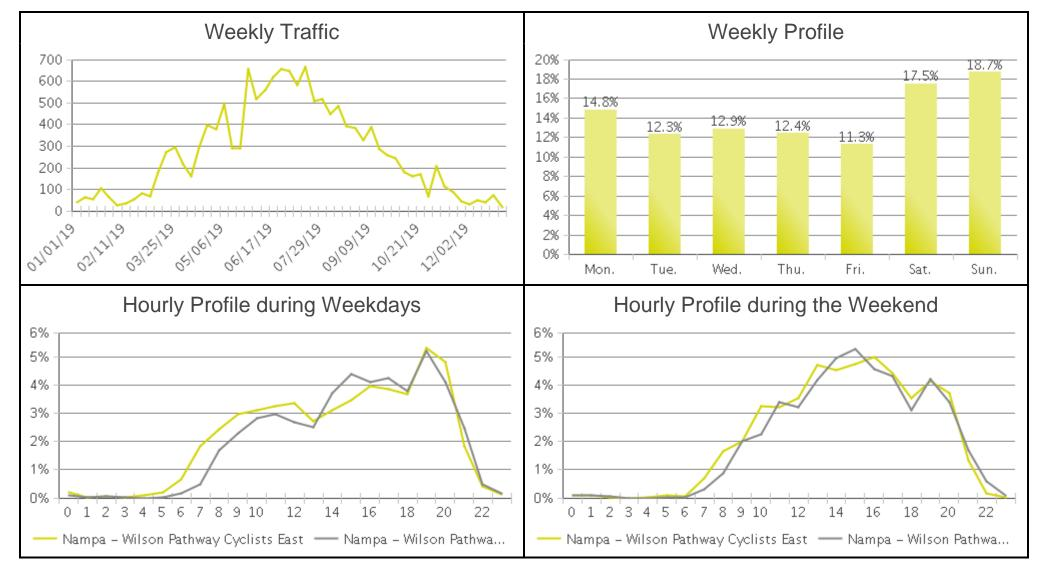
02/04/2020 3 / 4



Nampa - Wilson Pathway (Cyclists)

Period Analyzed: Tuesday, January 01, 2019 to Tuesday, December 31, 2019





02/04/2020 4 / 4